2020/2021 ANNUAL REPORT चौधौं वार्षिक प्रतिवेदन २०७७/७८



संचालक समिति



ईन्दिरा पण्डित धिमिरे अध्यक्ष



यादव अधिकारी संचालक



रामहरि शर्मा संचालक



रविन राज देवकोटा संचालक



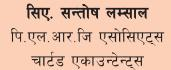
चिठतामणि गौतम संचालक



दिलमान सिंह चन्द संचालक



अरुण ज्यौपाने स्वतन्त्र संचालक





सन्तोष निरौला प्रमुख कार्यकारी अधिकृत



जारायण सुवेदी कम्पनी सचिव



प्रोक्सी फारम

श्री सञ्चालक समिति, मञ्जुश्री फाईनान्स लिमिटेड, केन्द्रीय कार्यालय, ॐकार भवन, नयाँबानेश्वर, काठमाण्डौ

Ţ	बषयः प्रातानाधं (प्राक्सा) ानयुक्तं गारएका व	ार ।
महाशय,		
जिल्ला	न.पा./गा.पा.,वडा नं	ले मञ्जुश्री फाईनान्स
	२०७८ पुस २९ गते (तदनुसार जनवरी १३,	
	फल तथा निर्णयमा सहभागी हुन नसक्ने भएके	
	जिल्ला,न.पा./ गा.प	
तो	लाई मेरो/हाम्रो प्रतिनिधि ग	मनोनित गरी पठाएको छु/छौं।
प्रतिनिधि	निवेदक	
हस्ताक्षर नमुना :		
शेयरधनी परिचय नं :-	दस्तखतः	
ৰা BOID NO. :	नाम :	
	शेयरधनी परिचय	नं.:
	ৰা BOID No.:	
	शेयर संख्याः	
	मिति :	
नोट: यो निवेदन साधारण सभा हुनुभ	ान्दा कम्तीमा ४८ घण्टा अगावै कम्पनीको र	जिष्टर्ड कार्यालय, ॐकार भवन,
नयाँबानेश्वर, काठमाण्डोमा पेश गरी स	नक्नु पर्नेछ	
	· ·	
	- — — _ — — — .	
	प्रवेश -पत्र	
शेयरधनीको नाम : श्री		
शेयरधनी परिचय नं. वा BOID No.:	शेयर संख्या :	••••
मञ्जुश्री फाईनान्स लिमिटेडको चौधौं व	त्रार्षिक साधारण सभामा उपस्थित हुन जारी ग	गरिएको प्रवेशपत्र
•	•	
	A server real	μÁ
		XX Words
	The reason	20
शेयरधनीको दस्तखत	कम्पनीको छाप	कम्पनी सचिव
द्रष्टव्यः शेयरधनी आफैले खाली कोष्ट	^{रहरु} भर्नु होला	
(सभा कक्षमा प्रवेश गर्न यो प्रवे	त्रेश पत्र प्रस्तुत गर्नु अनिवार्य छ)	

मञ्जुश्री फाईनान्स लिमिटेड चौधौं वार्षिक प्रतिवेदन २०७७/२०७८ .



 २
 मञ्जुश्री फाईनान्स लिमिटेड

 —
 चौधौं वार्षिक प्रतिवेदन २०७७/२०७८



मञ्जुश्री फाईनान्स लिमिटेड

नयाँबानेश्वर, काठमाण्डौ

चौधौं वार्षिक साधारण सभा बस्ने सम्बन्धी सूचना (प्रथम पटक प्रकाशित मिति २०७८।०८।०८)

मिति २०७८ साल पौष ०७ गते बुधवार बसेको सञ्चालक सिमितिको २१५ औं बैठकको निर्णय बमोजिम यस मञ्जुश्री फाईनान्स लिमिटेडको चौधौं वार्षिक साधारण सभा निम्न लिखित विषयहरु उपर छलफल तथा निर्णय गर्नका लागि भिडियो कन्फ्रेन्स (Virtual Zoom Meeting) मार्फत समेत सहभागि हुन सिकने गरि निम्न मिति, समय र स्थानमा बस्ने भएकोले सम्पूर्ण शेयरधनी महानुभावहरुको जानकारीको लागि अनुरोध गर्दे यो सूचना प्रकाशित गरिएको छ ।

सभा हुने मिति, समय र स्थान:

मिति : २०७५ पौष २९ गते बिहीवार (तदनुसार १३ जनवरी २०२२)

समय: बिहान ११:०० बजे

स्थान : मञ्जुश्री फाईनान्स लि., नयाँवानेश्वर , काठमाण्डौ ।

चौधौं वार्षिक साधारण सभामा छलफलका लागि प्रस्तुत गरिने प्रस्तावहरु :

(क) सामान्य प्रस्ताब :

१. आर्थिक वर्ष २०७७/७८ को सञ्चालक समितिको वार्षिक प्रतिवेदन उपर छलफल गरि पारित गर्ने ।

- २. लेखापरिक्षकको प्रतिवेदन सहित २०७८ आषाढ मसान्तको वासलात एवं आ.व. २०७७/७८ को नाफा नोक्सान हिसाब तथा नगद प्रवाह विवरण लगायतका वित्तीय विवरणहरु उपर छलफल गरि पारित गर्ने ।
- ३. कम्पनी ऐन, २०६३ को दफा १९१ अनुसार लेखापरिक्षण सिमतीको सिफारिसमा आर्थिक वर्ष २०७८/७९ को लागि लेखापरिक्षक नियुक्ति गर्ने र निजको पारिश्रमिक निर्धारण गर्ने । (वहालवाला लेखापरिक्षक श्री पि. एल. आर. जि. एशोसिएट्स चार्टड एकाउण्टेन्टस् पुनः नियुक्त हुन योग्य हुन् हुन्छ)।
- ४. सञ्चालक समितिले प्रस्ताव गरे बमोजिम हाल कायम चुक्ता पूँजि रु. ९६,५३,९४,८९२।- (अक्षरुपी छयान्नव्वे करोड त्रिपन लाख चौरानव्वे हजार आठ सय वयान्नव्वे रुपियाँ मात्र) को ६% (छ प्रतिशत) ले हुन आउने रकम रु. ५,७९,२३,६९३।५२ (अक्षरुपी पाँच करोड उनानअस्सी लाख तेइस हजार छ सय त्रियान्नव्वे रुपियाँ बाउन्न पैसा मात्र) बरावरको नगद लाभांश (बोनश शेयर तथा नगद लाभांशमा लाग्ने कर समेत) वितरण गर्न स्वीकृत प्रदान गर्ने ।

(ख) विशेष प्रस्तावहरु:

- 9. सञ्चालक सिमितिले प्रस्ताव गरे बमोजिम हाल कायम चुक्ता पूँजि रु. ९६,५३,९४,८९२।- (अक्षरुपी छयान्नव्वे करोड त्रिपन्न लाख चौरानव्वे हजार आठ सय वयान्नव्वे रुपियाँ मात्र) को ४०% (चालिस प्रतिशत) ले हुन आउने रकम रु. ३८,६१,५७,९५६।८० (अक्षरुपी अठ्तीस करोड एकसठ्ठी लाख सन्ताउन्न हजार नौ सय छपन्न रुपियाँ अस्सी पैसा मात्र) बरावरको बोनस शेयर वितरण गर्न स्वीकृति प्रदान गर्ने ।
- २. सञ्चालक सिमितिले प्रस्ताव गरे बमोजिमको उल्लेखित बोनस शेयर समेत समायोजन गर्न हाल कायम रहेको अधिकृत पुँजी रु. १,००,००,००,०००।- (एक अर्व रुपियाँ) पुऱ्याउने र हाल कायम रहेको जारी पुँजी रु. ९६,४३,९४,५९२।- (अक्षरुपी छयान्नव्वे करोड त्रिपन्न लाख चौरानव्वे हजार आठ सय वयान्नव्वे रुपियाँ मात्र) लाई पिन बृद्धि गरी रु. १,३४,१५,४२,५४९।- (एक अर्व पैतीस करोड पन्ध्र लाख बाउन्न हजार आठ सय उनानपचास रुपियाँ) पुर्याई चुक्ता पुँजी पिन रु. १,३४,१४,५२,५४९।- (एक अर्व पैतीस करोड पन्ध्र लाख बाउन्न हजार आठ सय उनानपचास रुपियाँ) पुऱ्याउने सम्बन्धी विशेष प्रस्तावलालाई पारित गर्ने ।
- ३. प्रवन्ध पत्र तथा नियमावलीमा संशोधन : वित्तय संस्थाको अधिकृत पुँजी, जारी पुँजी र चुक्ता पुँजी वृद्धि हुने भएकोले सोही बमोजिम हुने गरी यस वित्तिय संस्थाको प्रबन्धपत्रको सम्बन्धित दफा तथा नेपाल राष्ट्र बैकको स्वीकृत लिई अध्यक्ष तथा सञ्चालकहरुको बैठक भत्ता तथा सुविधा समयानुकुल हुने गरि थप गर्न यस वित्तिय संस्थाको नियमावलीको सम्बन्धित नियम संशोधन गर्ने र उपरोक्त बमोजिमको संशोधनलाई अभिलेख गर्ने क्रममा नियमनकारी निकायहरुबाट प्राप्त हुन आउने निर्देशन वा सुभाव बमोजिम परिवर्तन, परिमार्जन वा थपघट लगायत आवश्यक संशोधन गर्न पर्य मिएमा त्यस्तो परिवर्तन, परिमार्जन वा थपघट लगायत आवश्यक संशोधन गर्न नियमनकारी निकायहरुमा अभिलेख/अद्यावधिक गर्ने गराउने लगायतका सम्पूर्ण कार्य गर्न सञ्चालक समितिलाई पूर्ण अख्तियारी प्रदान गर्ने ।
- ४. यस वित्तिय संस्था र अन्य कुनै पिन उपयूक्त बैंक वा वित्तिय संस्थाहरु एक आपसमा गाभ्ने गाभिने (MERGER) गर्ने वा प्राप्ती (Acquisition) गर्ने तथा बैदेशिक रणनीतिक साम्भेदारीमा जान उपयूक्त देखिएमा यस वित्तिय संस्थाको चल अचल सम्पत्ति र दायित्व तथा कारोवारको मुल्यांकन (Due Diligence Audit) गर्न राष्ट्रिय वा अन्तर्राष्ट्रिय मान्यता प्राप्त मुल्यांकनकर्ता नियूक्त गर्ने तथा निजको पारिश्रमिक तोक्न, गाभ्ने वा प्राप्ति गर्ने सम्बन्धी प्रारम्भिक तथा अन्तिम सम्भौता गर्ने र सो प्रकृया पुरा गर्न आवश्यक पर्ने सम्पूर्ण कार्य गर्नको लागि सञ्चालक समितिलाई पूर्ण अख्तियारी प्रदान गर्ने ।

(ग) विविध:

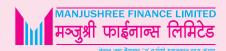
सञ्चालक समितिको आज्ञाले (कम्पनि सचिव)

चौधौं वार्षिक प्रतिवेदन २०७७/२०७५ ______ मञ्जुश्री फाईनान्स लिमिटेड 🔻



चौधौ वार्षिक साधारण सभा सम्बन्धी थप जानकारी

- १. यस संस्थाको चौधों वार्षिक साधारण सभा, तथा नगद लाभांश/वोनश शेयरको प्रयोजनका लागि यस संस्थाको शेयर दाखिल खारेजको काम २०७८ साल पाँष महिना १५ गते का दिन बन्द रहनेछ । नेपाल स्टक एक्सचेन्ज लि. तथा सिडिएस एण्ड क्लियरिङ लिमिटेडमा मिति २०७८/०९/१५ गते भन्दा अघिल्लो दिनसम्म कारोबार भई मिति २०७८/०९/२२ गते कार्यालय समय भित्र यस संस्थाको शेयर रिजप्ट्रार श्री एन आई वि एल एस क्यापिटल लिमिटेडको कार्यालय लाजिम्पाट, काठमाण्डौमा प्राप्त शेयर नामसारी लिखतको आधारमा शेयरधनी किताबमा कायम शेयरधनीहरुले सो चौधौं वार्षिक साधारण सभामा भाग लिन तथा नगद लाभांश/वोनश शेयर प्राप्त गर्न योग्य हुने छन् ।
- २. यस संस्थाको चौधौं वार्षिक साधारण सभामा भाग लिन प्रतिनिधि नियुक्त गर्न चाहने शेयरधनी महानुभावहरुले सभा शुरु हुने समय भन्दा कम्तीमा ४८ घण्टा अगावै यस संस्थाको शेयर रिजप्ट्रार श्री एनआईबिएल एस क्यापिटल लिमिटेडको कार्यालय, काठमाण्डौ वा यस संस्थाको रिजप्टर्ड कार्यालय, ॐकार भवन, नयाँवानेश्वर, काठमाण्डौमा प्रोक्सी फाराम दर्ता गरी सक्नु पर्नेछ । चौधौं वार्षिक साधारण सभामा भाग लिन प्रतिनिधि नियुक्त गरी सकेपिछ उक्त प्रतिनिधि बदर गरी अर्के मुकरर गर्ने भएमा सो को लिखित सूचना समेत तत्काल यस संस्थाको शेयर रिजप्ट्रार श्री एनआईबिएल एस क्यापिटल लिमिटेडको कार्यालय, काठमाण्डौ वा यस संस्थाको रिजप्टार्ड कार्यालय, ॐकार भवन, नयाँवानेश्वर, काठमाण्डौमा दर्ता गरी सक्नु पर्नेछ ।
- यस संस्थाको चौधौं वार्षिक साधारण सभामा भाग लिन प्रतिनिधि (प्रोक्सी) नियुक्त गरि सकेपछि सम्बन्धित शेयरधिन सभामा उपस्थित हुनु भएमा
 शेयरधिनको प्रतिनिधि (प्रोक्सी) स्वतः बदर हुनेछ ।
- ४. नाबालक तथा अशक्त शेयर धनिहरुको तर्फबाट यस संस्थाको शेयर लगत किताबमा संरक्षकको रुपमा नामदर्ता भएको व्यक्तिले चौधौं वार्षिक साधारण सभामा भाग लिन वा प्रतिनिधि (प्रोक्सी) तोक्न सक्नु हुनेछ ।
- ५. शेयरधनी महानुभावहरुको सुविधाको लागि हाजिरी पुस्तिका चौधौं वार्षिक साधारण सभा हुने दिन १० बजे देखि सभा चालु रहेसम्म यस संस्थाको रजिष्टार्ड कार्यालय, ॐकार भवन, नयाँवानेश्वर, काठमाण्डौमा खुल्ला राखिने छ ।
- ६. चौधौं वार्षिक साधारण सभामा भिडियो कन्फ्रेन्स (Virtual Zoom Meeting) मार्फत सहभागि हुनका लागि आवश्यक Zoom Meeting ID र Password सम्बन्धित शेयरधिनहरुको उपलब्ध मोवाईलमा साधारण सभा हुनु एक दिन अगावै SMS गरि पठाईने व्यहोरा अनुरोध गरिन्छ। साथै SMS बाट उक्त Zoom Meeting ID/Password एक दिन अगावै प्राप्त नभएमा यस संस्थाको रिजष्टर्ड कार्यालय, ॐकार भवन, नयाँवानेश्वर, काठमाण्डौमा सम्पर्क राख्नुहुन समेत अनुरोध गरिन्छ।
- ७. यस संस्थाको चौधौं वार्षिक साधारण सभाका सम्बन्धमा अन्य आवश्यक जानकारीका लागि यस संस्थाको रजिष्टर्ड कार्यालय, ॐकार भवन, नयाँवानेश्वर, काठमाण्डौमा सम्पर्क राख्नुहुन अनुरोध गरिन्छ।



विषय सूचीः

ऋ.सं.	विवरण	पृष्ठ
٩.	प्रोक्सी फारम तथा प्रवेशपत्र	٩
२.	साधारण सभा सम्बन्धी सामान्य जानकारी	₹
₹.	अध्यक्षज्यूको मन्तव्य	૭
8.	संचालक समितिको प्रतिवेदन	5
¥ .	कम्पनी ऐन २०६३ को दफा १०९ को उपदफा (४) अनुसारको अतिरिक्त विवरण	92
€.	धितोपत्र दर्ता तथा निष्काशन नियमावली, २०७३ को नियम २६(२) सँग सम्बन्धित अनुसूची	
	बमोजिमको वार्षिक विवरण	૧૬
७.	लेखापरीक्षकको प्रतिवेदन	٩८
ང.	वित्तीय अवस्थाको विवरण (वासलात)	२३
۶.	नाफा नोक्सान हिसाब	२४
90.	अन्य विस्तृत आम्दानीको विवरण	२५
99.	इक्विटीमा भएको परिवर्तनको विवरण	२६
٩٦.	नगद प्रवाह विवरण	२८
٩٦.	०.५% वा सो भन्दा बढी शेयरधनीको विवरण	२९
٩४.	प्रमुख लेखा नीतिहरु	30
٩٤.	लेखासँग सम्बन्धी अनुसूचीहरु	४२
૧૬.	प्रकटीकरण र थप जानकारी	६६
9 ७ .	अपरिस्कृत र परिस्कृत वित्तीय विवरणको तुलना	50
१८.	नेपाल राष्ट्र बैकबाट दिइएका निर्देशनहरु	८ ३
۹९.	प्रबन्धपत्र संशोधन सम्बन्धी तीनमहले प्रस्ताव	58
२०.	वित्तीय भलकहरु	5५



मञ्जुश्री फाईनान्स लिमिटेड — चौधौं वार्षिक प्रतिवेदन २०७७/२०७८



मञ्जुश्री फाईबान्स लिमिटेडका चौधौ वार्षिक साधारण सभामा प्रस्तुत अध्यक्षको मन्तव्य

आदरणीय शेयरधनी महानुभावहरु,

यस मञ्जुश्री फाईनान्स लिमिटेडको चौधौं वार्षिक साधारण सभामा उपस्थित हुनु भएका र भिडियो कन्फ्रेन्स (Virtual Zoom Meeting) मार्फत सहभागिता जनाउनु भएका सम्पूर्ण शेयरधनी महानुभावहरुमा सर्वप्रथम सञ्चालक समितिको तर्फबाट हार्दिक स्वागत गर्दछु । विश्वव्यापी रुपमा फैलिएको कोभिड-१९ को महामारीले हामी र हाम्रो देशलाई नै अप्ठेरो स्थितिमा पुर्याउँदा समेत त्यस्तो विषम परिस्थितिसँग डटेर सामना गर्दे विगतका वर्षभें यस संस्थाले आर्थिक वर्ष ०७७/७८ मा पनि उत्कृष्ट कार्य सम्पादन गरेको कुरा जानकारी गराउन पाउँदा म अत्यन्ते हर्षित छु ।

विगतका बर्षमा भै यस वर्षमा पिन बैंक तथा वित्तिय संस्थाहरुमा रहेको तीव्र प्रतिस्पर्धाका बिच यस मञ्जुश्री फाईनान्स लिमिटेडले वित्तीय क्षेत्रमा आफ्नो सफल तथा फरक पिहचानलाई निरन्तरता दिन सक्षम रहेको व्यहोरा यहाँहरुलाई विदित्ते छ । हामीले खर्च र पूँजी दुवैको व्यवस्थापनमा कुशलता कायम राख्दै आयलाई दिरलो, सुरक्षित र दिगो तिरकाले वृद्धि गरेका छौं । यसका लागि आ-आफ्नो ठाँउबाट महत्वपूर्ण योगदान पुऱ्याउनु हुने सम्पूर्ण शेयरधनी महानुभावहरु, ग्राहकवर्गहरु, संस्थाका कर्मचारीहरु, शुभेच्छुक तथा अन्य सम्पूर्ण सम्बद्ध निकायहरुलाई समेत विशेष धन्यवाद ज्ञापन गर्दछ ।

संस्थाले आ.व. ०७७/७८ मा रु. ४९,७२,३१,६१९।- (अक्षरेपी उनन्चास करोड बहत्तर लाख एकितस हजार छ सय उन्नाइस) खुद मुनाफा गर्न सफल भएकोले सो मुनाफा सिंहतको संचित मुनाफाबाट शेयरधनी महानुभावहरुलाई ४० प्रतिशत बोनश शेयर तथा ६ प्रतिशत नगद लाभांश वितरण गर्न सक्षम रहेकाले सो बोनश शेयर तथा नगद लाभांश वितरण गर्न स्वीकृतिका लागि यस गरीमामय सभा समक्ष प्रस्ताव पेश गर्न पाउँदा मलाई अभ बढि खुशी लागेको छ।

बैंक तथा वित्तिय संस्थाहरुमा रहेको तीव्र प्रतिस्पर्धाले समग्र अर्थतन्त्र र व्यक्तिको जीवनयापनमा अहम भूमिका खेल्ने र देशको आर्थिक वृद्धिमा टेवा पुऱ्याउने हुनाले यस संस्थाले पिन त्यस तर्फ सजग रहँदै हाम्रा ग्राहकवर्गहरुलाई आवश्यक सेवाहरु सरल र सर्वसुलभ ढङ्गले प्रदान गर्न प्रतिबद्ध रही संस्थागत सामाजिक उत्तरदायित्व अन्तर्गत हाम्रो समुदायहरुको दिगो आर्थिक र सामाजिक विकासको प्रवर्द्धन गर्न योगदान दिंदै आएको र भोलिका दिनमा पिन यसलाई निरन्तरता दिनेमा थप विश्वास दिलाउन चाहन्छौं । यस संस्थाले आवश्यक प्रविधि, जोखिम ब्यवस्थापन, कर्मचारी ब्यवस्थापन, सुदृढ, विश्वसनीय एवं उत्कृष्ट सेवा सुविधाहरु आदिमा जोड दिंदै आएको र संस्थाले परिस्कृत Core Banking Software लागु गरेकोले यसले संस्थालाई सबल, सक्षम, र उत्कृष्ट बनाउन मद्दत गरेको हुँदा भोलिका दिनमा पिन सोलाई निरन्तरता दिनेमा विश्वास दिलाउन चाहन्छ ।

संस्थाले हालसम्म गरेका गतिविधिहरु तथा हासिल गरेका उपलब्धिहरुका बारेमा सञ्चालक सिमितिको वार्षिक प्रतिवेदनमा विस्तृत रुपमा उल्लेख गरिएको हुँदा हामीले हाम्रा ग्राहक वर्गहरुलाई प्रवाह गर्ने सेवामा सुधार गर्न, हाम्रा लगानीकर्ताहरुलाई उत्कृष्ट मुनाफा प्रदान गर्न तथा हामीले प्रवाह गरेका सेवाले समाजमा अभ्व बढी योगदान दिन सकोस भन्नेमा केन्द्रित रही कार्य गर्ने गरेको र भोलिका दिनमा समेत यसलाई निरन्तरता दिने व्यहोरा गरिमामय सभालाई विश्वास दिलाउन चाहन्छु।

अन्तमा गरिमामय सभामा उपस्थित शेयरधनी महानुभावज्यूहरु एवं अतिथिज्यूहरु प्रति हार्दिक कृतज्ञता व्यक्त गर्दे यहाँहरुबाट प्राप्त निरन्तरको सहयोग तथा सद्भावका लागि समेत आभार प्रकट गर्दछु । संस्थालाई प्राप्त अमूल्य मार्गदर्शनका लागि नेपाल राष्ट्र बैंक, कम्पनी रिजष्ट्रारको कार्यालय, नेपाल धितोपत्र बोर्ड, नेपाल स्टक एक्सचेन्ज लगायतका सम्पूर्ण नियामक निकायहरुलाई समेत धन्यवाद ज्ञापन गर्न चाहन्छु । साथै, बैंकको सञ्चालक समितिको मार्गदर्शन, कर्मचारी वर्गहरुको मेहनत, लगनशीलता, शेयरधनी महानुभावहरु, अन्य शुभचिन्तक एवं सरोकार वालाहरुबाट प्राप्त विश्वास एवं सुभावहरु निरन्तर र यथावत कायम रहनेमा समेत विश्वस्त छु । अन्त्यमा, यस गरिमामय चौधौं वार्षिक साधारण सभामा यहाँहरुलाई पुनः स्वागत गर्दे सम्बन्धित सबैको उत्तरोत्तर उन्नित र प्रगतिको कामना गर्दछु । **धन्यवाद ।**

इन्दिरा पण्डित घिमिरे

अध्यक्ष



मञ्जुश्री फाईनान्स लिमिटेडको चौधौ वार्षिक साधारण सभामा प्रस्तुत सञ्चालक समितिको प्रतिवेदन

आदरणीय शेयरधनी महानुभावहरु,

यस मञ्जुश्री फाईनान्स लिमिटेडको कार्य सम्पादन आर्थिक वर्ष २०७७/७ मा पिन उत्कृष्ट रही सही दिशानिर्देश तथा कुशल रणनीतिका साथ अगाडी बिढ रहेकोले संस्थाले वित्तीय पिरसूचकहरुमा आफ्नो स्थान निरन्तर रुपमा सुदृढ गर्दे आफूलाई एउटा सबल एवं विश्वसनीय वित्तिय संस्थाको रुपमा स्थापित गर्न सफल रहदे आएको छ । हामी यस संस्थालाई अभ बिढ सुदृढ बनाउन व्यवसायिक, रणनीतिक एवं नयाँ नयाँ कार्य योजनाहरु कार्यान्वयन गर्दे अग्रपंक्तिमा लैजान निरन्तर प्रयत्नरत रहेका छौ । स्थापनाकाल देखि नै मुनाफा गर्न सफल रहेको यस मञ्जुश्री फाईनान्स लिमिटेडले बैंकिङ क्षेत्रमा रहेका विविध प्रतिकुलता र कोभिड-१९ ले श्रृजना गरेको विषम पिरिस्थितिका बाबजुद पिन आफ्नो व्यवसाय सुदृढ गरी मुनाफा वृद्धिलाई निरन्तरता दिदे आएको यथार्थ सबैका सामु छर्लङ्गे छ । यस संस्थाले गरेको प्रगति र संस्था सञ्चालनमा देखिएका चुनौतिहरु एवं समग्र बैंकिङ्ग कार्यहरुको सिमक्षा र पुनरावलोकन गर्न कम्पनी ऐन, २०६३ र नेपाल राष्ट्र बैंकबाट जारी गरिएको निर्देशनहरुको अधिनमा रही तयार भएको २०७८ आषाढ मसान्तको यस संस्थाको वासलात, आर्थिक वर्ष २०७७/७८ को नाफा–नोक्सान हिसाव, अन्य विस्तृत आम्दानीको विवरण, नगद प्रवाह विवरण तथा अन्य सम्पुर्ण वित्तिय विवरणहरु गरिमामय सभाको स्वीकृतिका लागि प्रस्तुत गर्न पाउँदा सञ्चालक सिमित हिसित छ ।

विगत वर्षको कारोवारको सिंहावलोकन :

यस संस्थाको विगत आ.व. र यस आ.व. को निम्नानुसारको तुलनात्मक आर्थिक विवरणबाट समीक्षा अवधिमा संस्थाले गरेको प्रगतिको फलक स्पष्ट हुने व्यहोरा गरिमामय सभा समक्ष सादर अवगत गराउँदछौ ।

रु. हजारमा

विवरण	आ.व. २०७६/७७	आ.व. २०७७∕७८	बृद्धि/(कमी) (प्रतिशतमा)
निक्षेप	७८,२३,६३१	९७,९१,१८२	૨૪.૧૪%
लगानी	५,९५,३४४	४७,०२,३६७	६८९.८६%
कुल कर्जा	६९,००,१५८	८०,४१,०९९	१६.५३%
कुल आम्दानी	19,9३,५०४	९,४९,५६७	(१४.७२)%
संचालन मुनाफा	३,७८,७७६	७,०८,१२६	<i>८६.९</i> ४%
खुद मुनाफा	२,६३,२४४	४,९७,२३२	দ দ.দ ং %

उल्लेखित आ.व. को आर्थिक कारोबारलाई सिंहावलोकन गर्दा सो अबिधमा यस संस्थाले कर्जा विस्तार १६.५३ प्रतिशत तथा निक्षेप पिरचालन २५.१५ प्रतिशत बृद्धि गर्न सफल भएको छ । सिमक्षा अविधमा खुद नाफामा ६६.५९ प्रतिशतको उच्च बृद्धि गर्न सफल भएको छ । हाल यस संस्था कर्जाको गुणस्तर प्रति पूर्ण सजग रहदै अनुशासित ढंगले कर्जा विस्तार गर्न सफल भएको छ । उपरोक्त तालिकाबाट देशमा विद्यमान प्रतिकुल व्यवसायिक वातावरण तथा र कोभिड-१९ ले श्रृजना गरेको विषम परिस्थितिका बावजुद पिन संस्थाले सन्तोषजनक उपलब्धि हासिल गर्न सफल भएको छ, जसलाई शेयरधनी महानुभावहरुले सकारात्मक रुपमा लिनु हुनेछ भन्ने विश्वास लिएका छो।

संस्थाको कारोवारमा राष्ट्रिय तथा अर्न्तराष्ट्रिय आर्थिक क्षेत्रको प्रभाव :

अघिल्ला बर्षहरु भें समीक्षा बर्षमा पनि विश्व अर्थतन्त्रले विविध किसिमका आरोह अवरोहहरु पार गरे। हाल विश्व व्यापी रुपमा फैलिएको कोभिड-१९ को महामारीले विश्वलाई नै आऋान्त पारेको र विभिन्न देशहरुका बीचमा रहेको आपसी द्वन्दका कारण विश्वको

मञ्जुश्री फाईनान्स लिमिटेड _____ चौधौं वार्षिक प्रतिवेदन २०७७/२०७५



आर्थिक बृद्धिलाई प्रत्यक्ष रुपमा असर पार्नेमा दुई मत नहोला । कोभिड-१९ महामारीले गर्दा एकातर्फ अधिकांश मुलुकहरुमा राजस्व परिचालन संकुचित भएको छ भने अर्कोतर्फ सार्वजनिक खर्चमा भएको बढोत्तरीका कारण कुल गार्हस्थ्य उत्पादनसँग सार्वजनिक ऋणको अनुपात विश्वव्यापी रुपमा बढेको छ । कोभिड-१९ महामारी तथा संक्रमणको लहर बारम्बार दोहोरिने प्रवृत्तिले आर्थिक क्रियाकलापहरु प्रत्यक्ष रुपमा प्रभावित भएका छन् । आर्थिक वर्ष २०७७/७५ को नौ महिनासम्म अर्थतन्त्र सुधारोन्मुख दिशामा अघ बढेको भएतापिन कोभिड-१९ को दोस्रो लहरको संक्रमण नियन्त्रण गर्न धेरै स्थानहरुमा अवलम्बन गर्नुपरेको निषेधाज्ञाका कारण आ.व. २०७७/७५ बैंक तथा वित्तीय संस्थाहरुको लागि त्यती अनुकुलको वर्षको रुपमा रहन सकेन । यद्दिप यस संस्था साना तथा मभौला ग्राहक केन्द्रित व्यवसायमा केन्द्रित रहेको कारण अपेक्षित रुपमा व्यापार वृद्धि गर्न सफल रहेको छ ।

चालु आ.व.को २०७८ असोज मसान्त सम्मको संस्थाको उपलिख:

विवरण	रु. हजारमा
निक्षेप	१,०७,७३,०८६
कुल कर्जा	<i>८५,८०,४३२</i>
सञ्चालन मुनाफा	९८,१९९

चालु आर्थिक वर्षमा संस्थाको समग्र कारोबारको स्थिति सन्तोषप्रद नै छ । यस संस्थाले चालु आ.व. को लागि निर्धारण गरेको लक्ष्य हासिल भई शेयरधनीहरुलाई राम्रो प्रतिफल दिन सक्षम हुनेछ भन्ने विश्वास राखेको छ ।

भावी योजना

- कर्जा तथा निक्षेप बृद्धिको लागि नयाँ प्रकृतिका सेवाहरु शुरु गर्ने,
- अन्य सुविधामा केन्द्रित रहने,
- दीर्घकालिन रुपमा सम्पत्ति वृद्धि गर्नका लागि प्रमुख निक्षेप आधारहरुको सिर्जना गर्ने,
- संस्थागत निक्षेप भन्दा उपभोक्ता उन्मुख निक्षेपको आकार बढाउने ।

संस्थाको व्यवसायिक सम्बन्ध

यस संस्थाले आफ्ना ग्राहकवर्गहरु, विभिन्न संघ संस्था तथा निकायहरुसँग सदैव पारदर्शिताको आधारमा व्यवसायिक एवं सुमधुर सम्बन्ध कायम गर्दै आएको छ । यसले ऋमिक रुपमा आफ्नो सेवालाई चौतर्फि रुपमा बिस्तार गर्दै लगेकाले संस्थाको व्यवसायिक सम्बन्ध समाजका सबै तह र तप्कामा सुमधुर रहेको छ ।

सञ्चालक समिति र अन्य समितिहरु

नेपाल राष्ट्र बैंकको निर्देशन र बैंक तथा वित्तीय संस्था सम्बन्धी ऐन २०७३, को दफा २६ र २७ मा भएको व्यवस्था अनुसार सञ्चालक समितिले आफ्नो जवाफदेहीतामा सञ्चालक संयोजक हुने गरी बिभिन्न समिति तथा उपसमितिहरु गठन गरी संस्थाको नियमित क्रियाकलापहरुलाई निजकबाट नियाली जोखिमहरुलाई कम गर्न र ग्राहक तथा शेयरधनीहरुको हितलाई सर्वोपरी मानी संस्थालाई अगाडि बढाउन निर्देशन दिने गरेको छ।

मानव संशाधन

कर्मचारीहरु संस्थाका अमूल्य सम्पत्ति हुन् भन्ने मान्यतालाई आत्मसात गर्दे यस संस्थाको मानव संशाधन सम्बन्धी नीति तर्जुमा गिरएको छ । कर्मचारीको स्तर बृद्धिका लागि प्रशिक्षण दिने, विभिन्न गोष्ठी, सेमिनारहरुमा भाग लिन पठाउने कार्यलाई निरन्तरता दिइएको छ । संस्थाको मानव संशाधन विकासमा कर्मचारीहरुको वार्षिक कार्य सम्पादन मूल्याकंन गरी सोही बमोजिम निजहरुको स्तर, पारिश्रमिक एवं सुविधा बृद्धि गर्ने पिरपाटी लिइएको छ । यसका अतिरिक्त यो संस्था सदैव योग्य, दक्ष, लगनशील तथा इमान्दार कर्मचारीहरु नियुक्त गर्ने र त्यस्ता योग्य कर्मचारीहरुलाई संस्थाको सेवामा कायमै राख्न उत्प्रेरित गर्नेमा प्रतिबद्ध छ । संस्थामा कार्यरत कर्मचारीहरुलाई वृत्ति विकासको अवसर प्रदान गरी अन्यत्र जानुपर्ने परिस्थिति सिर्जना नहोस् भन्ने कुरामा संस्था सजग छ ।

चौधौं वार्षिक प्रतिवेदन २०७७/२०७८ ______ मञ्जूश्री फाईनान्स लिमिटेड 🤻



संस्थागत सुशासन

संस्थागत सुशासनको स्तरलाई सदैव अत्यन्त उच्च कायम राख्ने कुरामा संस्था पूर्ण प्रतिवद्व छ । संस्थागत सुशासन संस्थाको काम कारवाहीको मार्ग दर्शनको रुपमा रहेको मनन गर्दै सोही अनुरुप सञ्चालक सिमितिका काम कारवाहीहरु अगाडी बढाइएका छन् । यस संस्थाका अन्य सबै क्रियाकलापहरु पारदर्शी रुपमा संचालन गरी संस्थागत सुशासनको विकास गर्न एवं सो को अनुभूति गराउन संस्था सदैव कृयाशिल छ । यस संस्थाले नेपाल राष्ट्र बैंक एवं सम्बन्धित निकायहरुबाट समय समयमा जारी भएका नीति निर्देशनलाई सजगताका साथ कार्यान्वयन गर्दै आएको छ । साथै यसले अवलम्बन गरेको नीति, सवल व्यवस्थापन एवं कर्मचारीहरुको अथक परिश्रमको परिणाम स्वरुप आगामी दिनहरुमा संस्थाले अभ बढी उपलब्धि हासिल गर्ने छ भन्ने हामीले बिश्वास लिएका छों ।

आन्तरिक नियन्त्रण प्रणाली

व्यवसाय बिस्तारसंगे त्यसमा अन्तरनिहित जोखिमहरु न्यूनीकरण गर्नको लागि आन्तरिक नियन्त्रण प्रणालीको महत्वपूर्ण भूमिका रहेको हुन्छ। सोही अनुरुप बैंकिङ्ग व्यवसायमा निहित कर्जा, बजार तथा संचालन लगायतका जोखिमहरुलाई मध्यनजर गर्दे संस्थाले आन्तरिक नियन्त्रण प्रणलीलाई दह्रो बनाउने नीति लिएको छ। यसै गरी संचालन प्रक्रिया तर्फ आर्थिक प्रशासन विनियमावली, कर्मचारी विनियमावली, कर्जा अपलेखन विनियमावली, कर्जा नीति, तथा आवश्यक नीति निर्देशिकाहरु तयार गरी लागू गरिरहेको छ। यसको अलावा संस्थाको आवश्यकता अनुसार ग्राहक विवरण पहिचान कार्यविधि, सम्पत्ति शुद्धीकरण तथा आतंकवादी निवारण कार्यविधि तथा अन्य कार्यविधिहरु तैयार गरी सोही अनुरुप क्रियाकलापहरु संचालन गरेको छ। लेखापरीक्षण सिमितिले आन्तरिक नियन्त्रण प्रक्रियाको नियमित अनुगमन गर्ने परिपाटीको विकास गरेको छ।

वित्तीय संस्थाको कारोवारलाई असर पार्ने मुख्य कुराहरु

- (१) यस संस्थाबाट प्रदान गरिने दीर्घकालीन, मध्यकालीन लगानी तथा जमानत पत्र जारी गर्ने जस्ता गैरकोषीय सेवाहरु उपलब्ध गराउंदा हुनसक्ने संभावित जोखिमहरु,
- (२) नेपाल सरकार वा नेपाल राष्ट्र बैंक सम्बन्धी नीतिमा परिवर्तन हुँदा सिर्जना हुनसक्ने संभावित जोखिमहरु,
- (३) नेपाल राष्ट्र बैंकको निर्देशन अनुसार व्याजदरमा हुने परिवर्तन तथा थपघटले उत्पन्न हुनसक्ने संभावित जोखिमहरु,
- (४) निक्षेप तथा कर्जा लगानीको व्याजदरमा हुने परिवर्तनबाट असर गर्ने जोखिमहरु,
- (५) यथासमयमा कर्जा असुली नभई उत्पन्न हुनसक्ने जोखिमहरु,
- (६) कर्जा तथा लगानीको व्याजदरमा हुने परिवर्तनबाट हुनसक्ने आर्थिक जोखिमहरु,
- (७) अन्तराष्ट्रिय बजारमा हुने मन्दीबाट नेपाली बजारमा पर्न सक्ने असरबाट हुने आर्थिक जोखिमहरु तथा
- (५) देशको आर्थिक अवस्थामा आउने उतार चढावबाट पर्नसक्ने जोखिमहरु।

यस संस्थाको कर्जा तथा सापट र लगानी खराब भई हुन सक्ने जोखिमहरुको लागि नेपाल राष्ट्र बैंकको निर्देशानुसार संस्थाले कर्जा नोक्सानी व्यवस्था जस्ता कोषको व्यवस्था गरेको छ । संस्थाले वित्त बजारमा हुने प्रतिस्पर्धाको लागि जनशक्ति बिकासमा आवश्यक ध्यान पुऱ्याएको छ । यस बाहेक व्यवसायिक जोखिमहरुबाट श्रृजना हुनसक्ने हानि नोक्सानीको लागि व्यवस्थापन चनाखो भई सम्भावित हानी नोक्सानी कम गर्न सक्षम तथा प्रतिबद्ध छ ।

लेखापरीक्षण प्रतिवेदनमा कुनै कैफियत भएको भए सो उपर सञ्चालक समितिको प्रतिक्रिया

आ.व. २०७७/७८ को लेखापरीक्षण प्रारम्भिक प्रतिवेदनमा औंल्याइएका कैफियतहरु उपर कार्यवाही भइसकेको छ । यस्ता कमजोरीहरु अगामी दिनमा दोहरिन नदिन व्यवस्थापनलाई आवश्यक निर्देशन दिइएको छ ।

लेखापरीक्षण, वासलात र अन्य विवरण

आ.व. २०७७/७८ को वासलात, नाफा नोक्सान हिसाव, नगद प्रवाह विवरण, सम्बन्धित अनुसूचीहरु र लेखापरीक्षकको प्रतिवेदन यसै प्रतिवेदनको अंगको रुपमा राखिएका छन् । साथै कम्पनी ऐन, २०६३ को दफा १०९(४) बमोजिमका कुराहरुलाई अनुसूचीको रुपमा प्रस्तुत गरिएको छ । यहाँहरुको सहभागितामुलक छलफल एवं समर्थन पछि उक्त विवरणहरु अनुमोदित हुनेछ भन्ने विश्वास लिएको छु ।

৭০ मञ्जुश्री फाईनान्स लिमिटेड ______चौधौँ वार्षिक प्रतिवेदन २०७७/२०७८



लेखापरीक्षकको नियुक्ति

लेखापरीक्षक पि.एल.आर.जि. एसोसिएट्स, चार्टर्ड एकाउन्टेन्ट्सले आर्थिक वर्ष २०७७/७८ को यस संस्थाको लेखापरीक्षण सु-सम्पन्न गर्नु भएकोमा धन्यवाद ज्ञापन व्यक्त गर्दछु । साथै कम्पनी ऐन, २०६३ को दफा १११ अनुसार आर्थिक वर्ष २०७८/७९ को लागि लेखापरीक्षक पनि यसै सभाबाट नियुक्ति गर्नुपर्ने व्यहोरा पनि प्रस्तुत गर्दछु । (वर्तमान लेखापरिक्षक पि.एल.आर.जि. एसोसिएट्स,चार्टर्ड एकाउन्टेन्ट्स पुनः नियुक्त हुन योग्य हुनुहुन्छ ।)

अन्त्यमा,

यस संस्थाको प्रगतिको लागि सहयोग, सद्भाव, अमूल्य सुभाव तथा मार्गदर्शन दिनुहुने सम्पूर्ण महानुभावहरु, नेपाल राष्ट्र बैंक, कम्पनी रिजष्ट्रारको कार्यालय, नेपाल धितोपत्र बोर्ड, नेपाल स्टक एक्स्चेन्ज लि. तथा आदरणीय ग्राहकवर्ग तथा समस्त सरोकारवालाहरुप्रति हार्दिक कृतज्ञता सिंहत धन्यवाद व्यक्त गर्दछौं। साथै संस्थालाई यस उचाइमा पुऱ्याउन सहयोग गर्ने व्यवस्थापन तथा कर्मचारीहरुलाई धन्यवाद ज्ञापन गर्दछौं।

धन्यवाद ।

सञ्चालक समितिको तर्फबाट इन्दिरा पण्डित (घिमिरे) अध्यक्ष

चौधौं वार्षिक प्रतिवेदन २०७७/२०७५ ______ मञ्जुश्री फाईनान्स लिमिटेड ११



कम्पनी ऐन, १०६३ को दफा १०५(८) अनुसारको विवरण :

(क) विगत वर्षको कारोवारको सिंहावलोकन,

वार्षिक प्रतिवेदनमा उल्लेख छ।

(ख) राष्ट्रिय तथा अन्तराष्ट्रिय परिस्थितिबाट कम्पनीको कारोबारलाई कुनै असर परेको भए सो असर, वार्षिक प्रतिवेदनमा उल्लेख छ ।

- (ग) प्रतिवेदन तयार भएको मिति सम्म चालू वर्षको उपलब्धि र भविष्यमा गर्नुपर्ने कुराको सम्बन्धमा सञ्चालक समितिको धारणा, वार्षिक प्रतिवेदनमा उल्लेख छ ।
- (घ) कम्पनीको औद्योगिक वा व्यवसायिक सम्बन्ध, वार्षिक प्रतिवेदनमा उल्लेख छ ।
- (इ) सञ्चालक समितिमा भएको हेरफेर र सोको कारण,

समिक्ष अवधिमा संस्थाको सञ्चालक समितिमा हेरफेर भई देहाय बमोजिमका सञ्चालकहरु रहन् भएको छ।

तानदा	१ अवाधमा संस्थाका सञ्चालक सामातमा हरफर मइ दहाय बमाजिमका सञ्चालकहरू रहनु मएका छ ।					
ऋ.सं.	सञ्चालकको नाम, थर	ठेगाना	पद	नियुक्ती मिति	कैफियत	
٩.	दामोदर प्रसाद गौतम	ल.पु.जि., ल.म.न.पा. वडा नं. ५	अध्यक्ष सञ्चालक	२०७३ ०९ २९	कार्यकाल समाप्त भएको ।	
၃.	इन्दिरा पण्डित (घिमिरे)	चितवन जिल्ला भरतपुर म.न.पा. वडा नं. २०	अध्यक्ष सञ्चालक	२०७७ ०९ २९	मिति २०७७।०९।२९ मा बसेको संचालक समितिको १९४ औं बैठकबाट चयन हुनु भएको।	
₹.	सुमन प्रसाद अधिकारी	भाषा जिल्ला भद्रपुर न.पा. वडा नं. १५,	सञ्चालक	२०७३ ०९ २९	मिति २०७७।०४।०२ मा बसेको संचालक समितिको १८७ औं बैठकमा व्यक्तिगत कारण जनाई दिनु भएको राजिनामा स्वीकृत गरिएको।	
8.	यादब अधिकारी	का. जि. का. म. न. पा. वडा नं. ४ सुकेधारा	सञ्चालक	२०७७ ०९ २९	तेह्रौ वार्षिक साधारण सभा बाट नियुक्त हुनु भएको ।	
¥ .	रामहरी शर्मा	कलैया-५ वारा हाल का.जि.का.म.न.पा. वडा नं. ७ चावहिल	सञ्चालक	२०७७ ०९ २९	तेह्रौ वार्षिक साधारण सभा बाट नियुक्त हुनु भएको ।	
€.	रविन राज देवकोटा	सल्यान जिल्ला शिवरथ-८ हाल बागचौर गाउँपालिका वडा नं. ५	सञ्चालक	२०७७ ०९ २९	तेह्रौ वार्षिक साधारण सभा बाट नियुक्त हुनु भएको ।	
૭.	चिन्तामणी गौतम	दाङ्ग जिल्ला घोराही न.पा वडा नं. १० नारायणपुर	सञ्चालक	२०७६ ०९ २९		
ང.	दिलमान सिंह चन्द	सल्यान जिल्ला छत्रेश्वरी गाउँपालिका वडा नं. १	सञ्चालक	२०७६ ०५ १८		
۶.	अरुण न्यौपाने	दाङ्ग जिल्ला घोराही न.पा. वडा नं. ११ हापुर	स्वतन्त्र सञ्चालक	२०७७।०४।०२	मिति २०७७।०४।०२ मा बसेको संचालक समितिको १८७ औं बैठक बाट नियुक्त हुनु भएको।	

९२ मञ्जुश्री फाईनान्स लिमिटेड _______चौधौं वार्षिक प्रतिवेदन २०७७/२०७৯



(च) कारोवारलाई असर पार्ने मुख्य कुराहरु

वार्षिक प्रतिवेदनमा उल्लेख छ।

(छ) लेखापरीक्षण प्रतिवेदनमा कुनै कैफियत उल्लेख भएको भए सो उपर सञ्चालक समितिको प्रतिक्रिया,

वार्षिक प्रतिवेदनमा उल्लेख छ।

(ज) लाभांश बांडफांड गर्न सिफारिश गरिएको रकम

आर्थिक वर्ष २०७७/७८ को मुनाफाबाट चुक्ता पूंजीको ६ प्रतिशत नगद लाभांश र ४० प्रतिशत बोनस शेयर वितरण गर्न सिफारिश गरिएको छ।

(फ) शेयर जफत भएको भए जफत भएको शेयर संख्या र त्यस्तो शेयरको अंकित मूल्य, त्यस्तो शेयर जफत हुनुभन्दा अगावै सो बापत कम्पनीले प्राप्त गरेको जम्मा रकम र त्यस्तो शेयर जफत भएपछि सो शेयर बिक्री गरी कम्पनीले प्राप्त गरेको रकम तथा जफत भएको शेयर बापत रकम फिर्ता गरेको भए सोको विवरण.

संस्थाले आर्थिक वर्ष २०७७/७८ मा कुनै शेयर जफत गरेको छैन।

(त्र) बिगत आर्थिक वर्षमा कम्पनी र त्यसको सहायक कम्पनीको कारोवारको प्रगित र सो आर्थिक वर्षको अन्तमा रहेको स्थितिको
पुनरावलोकन,

विगत आर्थिक वर्षमा वित्तीय संस्थाको प्रगतिको सम्बन्धमा मूल प्रतिवेदनमा उल्लेख भैसकेको छ । वित्तीय संस्थाको कुनै सहायक कम्पनी छैन ।

(ट) कम्पनी र त्यसको सहायक कम्पनीले आर्थिक वर्ष २०७७/७८ मा सम्पन्न गरेको प्रमुख कारोवारहरु र सो अविधमा कम्पनीको कारोवारमा आएको कुनै महत्वपूर्ण परिवर्तन,

संस्थाको प्रमुख कारोवारहरु वा कोरोवारमा आएको महत्वपूर्ण परिवर्तन सम्बन्धमा मूल प्रतिवेदनमा उल्लेख भैसकेको छ। यस संस्थाको कुनै सहायक कम्पनी छैन।

(ठ) विगत आर्थिक वर्षमा कम्पनीको आधारभूत शेयरधनीहरुले संस्थालाई उपलब्ध गराएको जानकारी, संस्थाको आधारभूत शेयरधनीहरुले संस्थालाई कुनै व्यहोरा जानकारी नगराएको जानकारी गराउँदछौ।

(ड) विगत आर्थिक वर्षमा वित्तीय संस्थाका सञ्चालक तथा पदाधिकारीहरुले लिएको शेयरको स्वामित्व विवरण र वित्तीय संस्थाको शेयर कारोवारमा निजहरु संलग्न रहेको भए सो सम्वन्धमा निजहरुबाट वित्तीय संस्थाले प्राप्त गरेको जानकारी,

सञ्चालक	शेयरको स्वामित्वको विवरण (कित्तामा)
इन्दिरा पण्डित घिमिरे	२,३६६
यादब अधिकारी	६६४
रामहरी शर्मा	५९०
रविन राज देवकोटा	१,०१६
चिन्तामणी गौतम	९,६५४
दिलमान सिंह चन्द	३६०
अरुण न्यौपाने	नभएको
सन्तोष निरौला, प्रमुख कार्यकारी अधिकृत	४८,२७१

यस संस्थाका सञ्चालक तथा पदाधिकारीहरुले यस संस्थाको शेयर कारोवारमा संलग्न नरहेको व्यहोरा जानकारी गराउँदछौ।

चौधौं वार्षिक प्रतिवेदन २०७७/२०७८ _____ मञ्जूश्री फाईनान्स लिमिटेड १३



(ढ) विगत आर्थिक वर्षमा कम्पनीसंग सम्बन्धित सम्भौताहरुमा कुनै सञ्चालक तथा निजको नातेदारको व्यक्तिगत स्वार्थको बारेमा उपलब्ध गराइएको जानकारीको व्यहोरा,

यस संस्था कुनै सम्भौताहरुमा सञ्चालक तथा निजको नजिकको नातेदारको व्यक्तिगत स्वार्थ भएको जानकारी संस्थालाई उपलब्ध भएको छैन ।

 (ण) कम्पनीले आफ्नो शेयर आफैले खरिद गरेको भए त्यसरी आफ्नो शेयर आफै खरिद गर्नुको कारण, त्यस्तो शेयरको संख्या र अंकित मूल्य तथा त्यसरी शेयर खरीद बापत कम्पनीले भुक्तानी गरेको रकम,

हालसम्म यस संस्थाले आफनो शेयर आफैले खरीद गरेको छैन।

(त) आन्तरिक नियन्त्रण प्रणाली भए वा नभएको र भएको भए सोको विस्तृत विवरण,

संस्थाले नेपाल राष्ट्र बैंकको निर्देशनको अधिनमा रही आन्तरिक लेखापरीक्षण गराई रहेको छ र आवश्यकता अनुसार नीति नियमहरु बनाई कार्य गर्दै आईरहेको छ । यसका अतिरिक्त आन्तरिक नियन्त्रण प्रणाली सहित अन्य कुराहरुको उच्च स्तरबाट रेखदेख गर्न गैर कार्यकारी सञ्चालकको संयोजकत्वमा एक लेखापरीक्षण समिति रहेको छ ।

(थ) विगत आर्थिक वर्षको कुल व्यवस्थापन खर्चको विवरण,

आ. व. ०७७/०७६ मा कर्मचारी खर्च (बोनस समेत) रु. १७,२०,४३,७७४।- (सत्र करोड बिस लाख त्रिचालिस हजार सात सय चौहत्तर रुपियाँ मात्र) र कार्यालय सञ्चालन खर्च रु. ८,४७,०१,८९९।- (आठ करोड सत्चालिस लाख एक हजार आठ सय उनान्सय रुपियाँ मात्र) गरी कुल व्यवस्थापन खर्च रु. २५,६७,४५,६७२।- (पिच्चस करोड सतसठठी लाख पैँतालिस हजार छ सय बहत्तर रुपियाँ मात्र) रहेको छ ।

- (द) लेखापरीक्षण सिमितिका सदस्यहरुको नामावली, निजहरुले प्राप्त गरेको पारिश्रमिक, भत्ता तथा सुविधा, सो सिमितिले गरेको काम कारवाहीको विवरण र सो सिमितिले कुनै सुभाव दिएको भए सो को विवरण,
 - क) लेखापरीक्षण समितिका सदस्यहरुको नामावली देहाय बमोजिम रहेको छ :

१) श्री चिन्तामणि गौतम. संयोजक

२) श्री दिलमान सिंह चन्द सदस्य

३) श्री सिजन बृढाथोकी सदस्य सचिव

- ख) सिमितिका सदस्यहरुलाई बैठक भत्ता बाहेक कुनै परिश्रमिक र सुविधा प्रदान गरिएको छैन । सदस्य सिचव बाहेक संयोजक र सदस्यलाई प्रति बैठक भत्ता रु. ७.०००।- प्रदान गरिएको छ ।
- ग) आ.व. २०७७।७८ मा १० पटक लेखापरीक्षण सिमितिको बैठक बसेको र सो बैठकले आन्तरिक लेखापरीक्षणको प्रतिवेदनको सिमक्षा गरी सुधारका लागि व्यवस्थापनलाई आवश्यक निर्देशन दिएकोमा व्यवस्थापनले निर्देशन अनुरुप कार्य गरेको छ ।
- (ध) सञ्चालक, प्रवन्ध सञ्चालक कार्यकारी प्रमुख, कम्पनीका आधारभूत शेयरधनी वा निजका निजका नातेदार वा निज संलग्न रहेको फर्म, कम्पनी वा संगठित संस्थाले कम्पनीलाई क्नै रकम बुकाउन बांकि भए सो क्रा,

यस संस्थाका सञ्चालकहरु, कार्यकारी प्रमुख, आधारभूत शेयरधनी तथा निजका निजका नातेदार वा निज संलग्न रहेको फर्म, कम्पनी वा संगठित संस्थाले संस्थालाई कुनै रकम बुफाउन बाँकि रहेको छैन।

- (न) सञ्चालक, प्रवन्ध सञ्चालक, कार्यकारी प्रमुख, तथा पदाधिकारीहरुलाई भुक्तान गरिएको पारिश्रमिक, भत्ता तथा सुविधाको रकम,
 - क) यस संस्थाको सञ्चालकको बैठक भत्ता वार्षिक रु १९,१२,५००।
 - ख) प्रमुख कार्यकारी अधिकृतको मासिक तलब रु ४,००,०००।
 - ग) व्यवस्थापन समूहको खर्च रु १,८६,९६,०७७।



टिप्पणी

- क) अध्यक्ष तथा सञ्चालकलाई बैठक भत्ता बाहेक अन्य सुविधा उपलब्ध गराएको छैन ।
- ख) प्रमुख कार्यकारी अधिकृतलाई तलब तथा भत्ताको अतिरिक्त १ महिनाको तलब बराबर औषधी उपचार खर्च, बोनस ऐन बमोजिम कर्मचारीलाई दिने बोनस र संस्थाको स्विकृत कर्मचारी विनियमावली बमोजिम संचित विदाको सुबिधा प्रदान गरिएको छ ।
- (प) शेयरधनीहरुले बुिफलिन बाँकी रहेको लाभाशंको रकम, नरहेको ।
- (फ) कम्पनी ऐन, २०६३ को दफा १४१ बमोजिम सम्पत्ति खरिद वा बिक्री गरेको कुराको विवरण, कम्पनी ऐन, २०६३ को दफा १४१ बमोजिम सम्पत्ति खरिद वा बिक्री गरिएको छैन।
- (ब) कम्पनी ऐन, २०६३ को दफा १७५ बमोजिम सम्बद्ध कम्पनीबीच भएको कारोवारको विवरण, कम्पनी ऐन, २०६३ को दफा १७५ बमोजिम सम्बद्ध कम्पनी बीच कारोवार भएको छैन।
- (भ) कम्पनी ऐन, २०६३ तथा प्रचलित कानून बमोजिम सञ्चालक समितिको प्रतिवेदनमा खुलाउनुपर्ने अन्य कुनै कुरा, प्रचलित कानून बमोजिम खुलाउनुपर्ने सबै कुरा खुलाइको छ।
- (म) अन्य आवश्यक कुराहरु, केही छैन।

चौधौं वार्षिक प्रतिवेदन २०७७/२०७५ ______ मञ्जुश्री फाईनान्स लिमिटेड १४



मञ्जुश्री फाईनान्स लिमिटेडको धितोपत्र दर्ता तथा निष्काशन नियमावली, २०७३ को नियम २६(२) सँग सम्बन्धित अनुसूची १५ बमोजिमको वार्षिक विवरण

- सञ्चालक समितिको प्रतिवेदनः सम्बन्धित शीर्षक अर्न्तगत राखिएको ।
- **२. लेखापरिक्षकको प्रतिवेदन :** सम्बन्धित शीर्षक अर्न्तगत राखिएको ।
- **३. लेखापरिक्षण भएको विवरण** : सम्बन्धित शीर्षक अर्न्तगत राखिएको ।
- ४. कानुनी कारवाही सम्बन्धी विवरण :
 - (क) त्रैमासिक अवधिमा संगठित संस्थाले वा संस्थाका विरुद्ध कुनै मुद्दा दायर भएको भए ।
 - यस संस्थाको कर्जासँग सम्बन्धीत बाहेक अन्य मुद्दा दर्ता नभएको
 - (ख) संगठित संस्थाका संस्थापक वा सञ्चालकले वा संस्थापक वा सञ्चालकको विरुद्धमा प्रचलित नियमको अवज्ञा वा फौजदारी अपराध गरेको सम्बन्धमा कुनै मुद्दा दायर गरेको व भएको भए,
 - मुद्दा दर्ता नभएको
 - (ग) कुनै संस्थापक वा सञ्चालक विरुद्ध आर्थिक अपराध गरेको सम्बन्धमा कुनै मुद्दा दायर गरेको वा भएको भए।
 - यस वित्तिय संस्थाको जानकारीमा नरहेको
- ५. संगठित संस्थाको शेयर कारोबार तथा प्रगतिको विश्लेषण :
 - (क) धितो बजारमा भएको संगठित संस्थाको शेयर कारोबार सम्बन्धमा व्यवस्सथापनको धारण :
 - नेपाल स्टक एक्सचेन्ज तथा धितोपत्र बोर्डको सुपरिवेक्षण व्यवस्थाको अधिनमा रही कारोबार गरिरहेको
 - (ख) आ.व. २०७७/०७८ मा संगठित संस्थाको शेयरको अधिकता, न्युनतम र अन्तिम मुल्यका साथै कुल कारोबार, शेयर संख्या र कारोबार दिनः

त्रैमासिक	अधिकतम मुल्य	न्युनतम मुल्य	अन्तिम मुल्य	कुल कारोबार दिन	कुल कारोबार संख्या	कुल कारोबार शेयर संख्या
प्रथम त्रैमासिक	333	२९७	३२०	22	२,१२७	७,१३,९७८
दोस्रो त्रैमासिक	४३५	३ १२	३५३	५८	৩,৭৭५	રદ્દ,હદ્દ, રૂહ
तेस्रो त्रैमासिक	५६७	339	५०४	५९	९,७९१	२७,९३,०४५
चौथो त्रैमासिक	१,२९०	४७७	१,२८०	६५	४७,०६८	<i>५२,४०,</i> ६११

६. समस्या तथा चुनौतिः

- (क) आन्तरिक समस्या तथा चुनौतिः
 - आयको विविधिकरण
- (ख) वाह्य समस्या तथा चुनौतिः
 - वित्तिय संस्थाको बिच तिव्र प्रतिस्प्रधा
 - आर्थिक संकुचनले गर्दा कर्जा भएको न्युन माग।
- (ग) रणनितिः
 - निक्षेप तथा कर्जाको विविधिकरण ।
 - समय सापेक्ष प्रविधिमा आधारित नयाँ सेवाहरुको विकास ।
 - पुँजीकोष वृद्धि



७. संस्थागत सुशासनः

- बैंक तथा वित्तिय संस्था सम्बन्धी ऐन, २०७३, नेपाल राष्ट्र बैंक द्धारा जारी गरिएका निर्देशन तथा परिपत्रहरुको पुर्णरुपमा पालना गरिएको छ । संस्थागत सुशासललाई सदैव उच्च प्राथमिकतामा राख्दै आएको र संस्थागत सुशासन सम्बन्धी निर्देशन तथा परिपत्रहरुको पुर्ण रुपले पालना गरिएको छ ।
- आन्तरिक नियन्त्रण प्रणाली व्यवस्थित गर्न लेखापरिक्षण समिति (Audit Committee) गठन छ जसले वाह्य र आन्तरिक नियन्त्रण प्रणालीलाई अभ सुदृढ बनाउन व्यवस्थापनलाई सल्लाह र सुभावहरु दिंदै आईरहेको छ ।
- नेपाल राष्ट्र बैँकको निर्देशन, स्थलगत निरक्षिण प्रतिवेदन, आन्तरिक तथा बाह्य लेखापरिक्षण प्रतिवेदनमा औल्याइएका सुफाब तथा निर्देशनहरुलाई यस वित्तिय संस्थाले सदैव पालना गदै आएको छ। संस्थागत सुशासनको पुर्ण पालना गर्दै यसलाई अफ सुदृढ बनाउदै लैजान यस वित्तिय संस्सथाको सञ्चालक समिति र व्यवस्थापन पुर्ण प्रतिवद्ध रहेको छ।
- **८.** नियम २६ को उपनियम ५ संग सम्बन्धीत विशेष घटना वा परिस्थित सम्बन्धी विवरण नभएको

चौधौं वार्षिक प्रतिवेदन २०७७/२०७५ ______ मञ्जुश्री फाईनान्स लिमिटेड १७





INDEPENDENT AUDITOR'S REPORT TO THE SHAREHOLDERS OF MANJUSHREE FINANCE LIMITED

Opinion

We have audited the accompanying financial statements of Manjushree Finance Limited (hereinafter referred to as "the finance company") which comprise statement of financial position as at Ashadh 31, 2078 (July 15, 2021), statement of profit or loss, statement of comprehensive income, statement of changes in equity and statement of cash flows for the year then ended and a summary of significant accounting policies and notes to the financial statements.

In our opinion, accompanying financial statements give a true and fair view of the financial position of the finance company as at Ashadh 31, 2078, its financial performance and its cash flows for the year then ended in accordance with Nepal Financial Reporting Standards (NFRSs).

Basis for Opinion

We conducted our audit of the financial statements in accordance with Nepal Standards on Auditing (NSAs). Our responsibilities under those Standards are further described in the Auditor's Responsibilities for the Audit of the Financial Statements section of our report. We are independent of the Entity in accordance with the Handbook of The Code of Ethics for Professional Accountants issued by The Institute of Chartered Accountants of Nepal (ICAN), and we have fulfilled our other ethical responsibilities in accordance with the ICAN's Handbook of The Code of Ethics for Professional Accountants. We believe that the audit evidence we have obtained is sufficient and appropriate to provide a basis for our audit opinion on the financial statements.

Key Audit Matters

Key audit matters are matters based on our judgment, are of most significance in the audit of the financial statements of the current period, which were addressed in the context of the audit of the financial statements as a whole, and in forming our opinion thereon. We do not provide separate opinion on these matters. In addition to the matters described in the Basis for Opinion section, we have determined the matters described below as the key audit matters to be communicated in our report.

The results of our audit procedures, including the procedures performed to address the matters below, provides the basis for our audit opinion on the accompanying financial statements.

Following are the Key Audit Matters:

S. No.	Key Audit Matters	How the Matters were Addressed in Our Audit
1.	Ref. Note no. 4.8 and account	ation inappicies to the financial statements.

Page 1 of 5

PLRG Associates
Chartered Accountants

mailtoplrg@gmail.com, +977-1-4011079, 4011080, P.O. Box: 5638, New Plaza Marg, Putalisadak, Kathmandu

मञ्जुश्री फाईनान्स लिमिटेड ______चौधौं वार्षिक प्रतिवेदन २०७७/२०७८



The finance company has total investment securities of Rs. 4,716,337,836 as at 31st Ashadh 2078 classified into different categories as Investment securities measured at amortized cost and Investment in equity measured at fair value through other comprehensive income, which in aggregate represent 34.40 % of the total assets of the finance company.

Classification of investment into different categories as securities Investment measured at amortized cost and Investment in equity measured at fair value through other comprehensive income management warrant judgement and it impacts on valuation of investment securities and impairment allowance

Due to the percentage of volume over total assets and the requirement of management judgment for measurement of impairment allowance, considered this as key audit matter.

We applied following procedures in respect of Investment verification:

Review of accounting policies adopted by the finance company based on Nepal Financial Reporting Standards and the Directives issued by NRB and compliance of the same.

Evaluation of management's assessment to categorize investments classified into different categories as Investment securities measured at amortized cost and Investment in equity measured at fair value through other comprehensive income

- Verification of valuation of investment on sampling basis in reference to its cost and quoted market price as the case may be.
- Verification of impairment allowance provided for different investments in commensurate with NFRSs and NRB Directives.

Accounting policies, classification, valuation and impairment allowances for the investments are considered acceptable.

2. Loan Loss Provision

Ref. Note no. 4.7 and accounting policies to the financial statements.

finance company's advances to the customers represent 45.43 % of its total assets at the end of period under review and are stated at Rs. 6,229,419,416 which is net of provision of Rs. 262,013,673. The provision against advances was identified as a key audit matter as it involves a considerable degree of judgment and management

We applied following procedures in respect of verification of loan loss provision:

Review of borrower's files, which includes evaluation of borrowers' repayment behavior, assessment of financial strength based on the available financial statements, adequacy of security/collateral, obtainment of required legal documents, CIC reports, and compliance with prudential reconstraints

Page 2 of 5



 100	
compliance with Directives and Circulars issued by Nepal Rastra Bank.	Business sites visit of the borrowers on sampling basis.
	 Review of IT system to provide loan loss provision based on overdue payments.
	 On sampling basis, verification of accuracy of provision against non-
	performing loan calculated by the IT system and manual calculation sampling basis.
	> Evaluation of appropriateness of subjective judgement made by the management for performing loans' borrowers.
	> Review of Board's evaluation and decisions on loans.
	Loan loss provision made by the finance company is considered acceptable.

Responsibilities of the Management and Those charged with Governance for the Financial Statements

Management is responsible for the preparation and fair presentation of the financial statements in accordance with Nepal Financial Reporting standards (NFRSs) and for such internal control as management determines is necessary to enable the preparation of financial statements that are free from material misstatement, whether due to fraud or error.

In preparing the financial statements, management is responsible for assessing the finance company's ability to continue as a going concern, disclosing as applicable matters related to going concern and using the going concern basis of accounting unless management either intends to liquidate the company or to cease operations or has no realistic alternative but to do so, those charged with governance are responsible for overseeing the finance company's financial reporting process.

Auditor's Responsibilities for the Audit of the Financial Statements

Our objectives are to obtain reasonable assurance about whether the financial statements as a whole are free from material misstatement, whether due to fraud or error and to issue an auditor's report that includes our opinion. Reasonable assurance is a high level of assurance but is not a guarantee that an audit conducted in accordance with NSAs will always detect a material misstatement when it exists. Misstatements can arise from fraud or error and are considered material if individually or in the aggregate, they could reasonably be expected to influence the economic decisions of users taken on the basis of these financial statements. As part of an audit in accordance with NSAs,

Page 3 of 5



we exercise professional judgment and maintain professional skepticism throughout the audit. We also:

- Identify and assess the risks of material misstatement of the financial statements,
 whether due to fraud or error, design and perform audit procedures responsive
 to those risks, and obtain audit evidence that is sufficient and appropriate to
 provide a basis for our opinion. The risk of not detecting a material misstatement
 resulting from fraud is higher than for one resulting from error, as fraud may
 involve collusion, forgery, intentional omissions, misrepresentations or the
 override of internal control.
- Obtain an understanding of internal control relevant to the audit in order to design audit procedures that are appropriate in the circumstances, but not for the purpose of expressing an opinion on the effectiveness of the finance company's internal control.
- Evaluate the appropriateness of accounting policies used and the reasonableness
 of accounting estimates and related disclosures made by management.
- Conclude on the appropriateness of management's use of the going concern basis of accounting and based on the audit evidence obtained, whether a material uncertainty exists related to events or conditions that may cast significant doubt on the finance company's ability to continue as a going concern. If we conclude that a material uncertainty exists, we are required to draw attention in our auditor's report to the related disclosures in the financial statements or, if such disclosures are inadequate, to modify our opinion. Our conclusions are based on the audit evidence obtained up to the date of our auditor's report. However, future events or conditions may cause the finance company to cease to continue as a going concern.

We communicate with those charged with governance regarding among other matters, the planned scope and timing of the audit and significant audit findings including any significant deficiencies in internal control that we identify during our audit.

Report on Other Legal and Regulatory Requirements

On the basis of our examination, we would like to further report that:

- We have obtained all the information and explanations, which to the best of our knowledge and belief were necessary for the purpose of audit.
- II. The accounts and records of the finance company have been maintained as required by law except as mentioned above.
- III. Financial statements are in agreement with the books of account maintained by the finance company.
- IV. The capital fund, risk bearing fund and the provision for possible impairment of assets of the finance company are adequate as per the Directives issued by Nepal Rastra Bank.
- V. In our opinion and to the best of our information and according to the explanations given to us, the Board of Directors, the representative or any employee of the finance company has not acted contrary to the provision of law relating to accounts nor caused direct loss or damage to the finance company deliberately or acted in a manner that would jeopardize the interest and security of the finance company.

VI. The operations of the finance company are within its prisdiction

Page 4 of 5

चौधौं वार्षिक प्रतिवेदन २०७७/२०७८ ______ मञ्जुश्री फाईनान्स लिमिटेड



The finance company has not acted in a manner to jeopardize the interest and security of the depositors and investors.

The finance company has a centralized core accounting system and details VIII. received from branches of the finance company though the statements are independently not audited, were adequate for our audit, and

We have not come across any fraudulence in the accounts, so far as it appeared from our examination of the books of account. IX.

Santosh Danishe For

Partner

P.L.R.G. Associates, **Chartered Accountants**

UDIN No. 211210CA00458GmrBF

Date: 2021.12.10

Place: Putalisadak, Kathmandu



Manjushree Finance Limited Statement of Financial Position

Statement of Financial Position As on 31st Ashad 2078

NPR

Particulars	Notes	31 Ashad 2078	31st Ashad 2077
Assets			
Cash and cash equivalent	4.1	198,602,534	1,044,530,953
Due from Nepal Rastra Bank	4.2	327,399,435	421,524,875
Placement with Bank and Financial Institutions	4.3	-	-
Derivative financial instruments	4.4	-	-
Other trading assets	4.5	-	-
Loan and Advances to B/FIs	4.6	1,752,346,137	995,263,900
Loans and advances to customers	4.7	6,229,419,416	5,882,919,041
Investment in securities	4.8	4,716,337,836	735,132,261
Current Tax Assets	4.9	-	2,339,957
Investment in subsidiaries	4.10	-	-
Investment in Associates	4.11	-	-
Investment property	4.12	28,173,061	36,345,733
Property and equipment	4.13	34,682,241	44,550,047
Goodwill and Intangible Assets	4.14	1,331,374	1,174,733
Deferred tax assets	4.15	11,367,438	-
Other assets	4.16	411,773,625	87,271,558
Total Assets		13,711,433,096	9,251,053,057
Liabilities			
Due to Bank and Financial Institutions	4.17	2,145,425,549	1,964,340,534
Due to Nepal Rastra Bank	4.18	239,958,857	10,907,294
Derivative Financial instruments	4.19	-	-
Deposit from customers	4.20	8,911,769,765	5,848,382,807
Borrowings	4.21	-	-
Current Tax Liabilities	4.9	11,988,908	-
Provisions	4.22	-	-
Deferred tax liabilities	4.15		33,837,232
Other liabilities	4.23	145,559,210	89,088,784
Debt securities issued	4.24	500,000,000	-
Subordinated Liabilities	4.25	-	-
Total liabilities		11,954,702,289	7,946,556,651
Equity			
Share Capital	4.26	965,394,892	818,131,264
Share Premium		-	-
Retained Earning		451,748,556	193,242,499
Reserves	4.27	339,587,359	293,122,644
Total equity attributable to equity holders		1,756,730,807	1,304,496,406
Non-controlling interests		•	-
Total equity		1,756,730,807	1,304,496,406
Total liabilities and equity		13,711,433,096	9,251,053,057
Contingent liabilities and commitment	4.28	300,000	300,000
Net assets value per share	1120	181.97	159.45
<u> </u>			. 50. 10

As per our report of even date

Bikash Raj Shakya	Santosh Niraula	Indira Pandit Ghimire	Yadav Adhikari	Ramhari Sharma	CA. Santosh Lamsal Partner
Chief Operation	Chief Executive Officer	Chairman	Director	Director	
Rabin Raj Devkota	Chinta Mani Gautam	Dilman Singh Chand Director	Arun N o Dire		P.L.R.G Associates Chartered Accountants

Date: 2078/08/24 Place: Kathmandu, Nepal

चौधौं वार्षिक प्रतिवेदन २०७७/२०७५ ______ मञ्जूश्री फाईनान्स लिमिटेड रि



Manjushree Finance Limited

Statement of Profit or Loss For the year ended 31st Ashad 2078

NPR

	Notes	2077-78	2076-77
	Notes	NPR	NPR
Interest Income	4.29	949,567,276	1,113,504,152
Interest Expense	4.30	(668,460,131)	(719,761,325)
Net interest income		281,107,145	393,742,827
Fees and Commission Income	4.31	45,586,870	33,256,931
Fees and Commission Expense	4.32	-	-
Net fee and Commission income		45,586,870	33,256,931
Net interest fee and commission income		326,694,015	426,999,759
Net Trading Income	4.33	-	-
Other Operating Income	4.34	632,188,486	204,275,048
Total operating income		958,882,501	631,274,807
Impairment charge/(reversal) for loans and other losses	4.35	(5,989,022)	10,258,317
Net Operating income		964,871,523	621,016,489
Operating expenses			
Personnel Expense	4.36	172,043,774	160,953,639
Other Operating Expenses	4.37	66,221,672	62,900,423
Depreciation and amortisation	4.38	18,480,226	18,385,942
Operating Profit		708,125,850	378,776,485
Non operating income	4.39	-	-
Non operating expense	4.40	-	-
Profit before income tax		708,125,850	378,776,485
Income tax expense	4.41	210,894,232	115,532,621
Current tax		215,640,466	116,857,983
Deferred tax income		(4,746,235)	(1,325,362)
Profit for the period		497,231,619	263,243,864
Profit attributable to:			
Equity holders of the bank		497,231,619	263,243,864
Non-controlling interest		-	-
Profit for the period		497,231,619	263,243,864
Earnings per share:			
Basic earnings per share		51.51	34.28
Diluted earnings per Share			

As per our report of even date

Bikash Raj Shakya Chief Operation

Rabin Raj Devkota

Santosh Niraula Chief Executive Officer

Chinta Mani Gautam

Director

Indira Pandit Ghimire Chairman Dilman Singh Chand

Director

Yadav Adhikari Ramhari Sharma
Director Director

Arun Neupane
Director

Partner
P.L.R.G Associates
Chartered Accountants

Director

Date: 2078/08/24

Place: Kathmandu, Nepal



Manjushree Finance Limited

Statement of Other Comprehensive Income For the year ended 31st Ashad 2078

	Notes	2077-78	2076-77	
	140165	NPR	NPR	
Profit for the period		497,231,619	263,243,864	
Other comprehensive income, net of income tax				
a) Items that will not be reclassified to profit or loss				
Gains/(losses) from investment in equity instruments measured at fair value		-	133,726,361	
Gains/(losses) on revaluation				
Acturial gain/(losses) on defined benefit plans		-	-	
Income tax relating to above items		-	(40,117,908)	
Net other comprehensive income that will not be reclassified to profit or loss		-	93,608,453	
b) Items that are or may be reclassified to profit or loss				
Gains/(losses) on cash flow hedge				
Exchange gains/(losses)(arising from translating financial assets of foreign operation)				
Income tax relating to above items				
Reclassify to profit or loss				
Net other comprehensive income that are or may be reclassified to profit or loss		-	-	
c) Share of other comprehensive income of associate accounted as per equity method				
Other comprehensive income for the period, net of Income Tax		-	93,608,453	
Total comprehensive income for the period		497,231,619	356,852,317	
Total comprehensive income attributable to:		-	-	
Equity holders of the Bank		497,231,619	356,852,317	
Non-controlling interest		-	-	
Total Comprehensive income for the period		497,231,619	356,852,317	

As per our report of even date

Bikash Raj Shakya Santosh Niraula **Indira Pandit Ghimire** Yadav Adhikari Ramhari Sharma CA. Santosh Lamsal Chief Operation Chief Executive Officer Chairman Director Director Partner P.L.R.G Associates **Dilman Singh Chand Arun Neupane** Rabin Raj Devkota **Chinta Mani Gautam Chartered Accountants** Director Director Director Director

Date: 2078/08/24 Place: Kathmandu, Nepal

चौधौं वार्षिक प्रतिवेदन २०७७/२०७५ _____ मञ्जूश्री फाईनान्स लिमिटेड रि



Manjushree Finance Limited
Statement of Changes in Equity
For the year ended 31st Ashad 2078

NPR

					Affributable	Attributable to Equity-Holders of the Bank	olders of the	Bank					
Particulars	Share Capital	Share Advance I	Share	General	Exchange Equalisation Reserve	Regulatory Reserve	Fair Value Reserve	Revaluation Reserve	Retained	Other Reserve	Total	Non- Controlling Interest	Total Equity
Balance at Shrawan 01, 2077	818,131,264			122,861,784		71,164,023	94,403,015	•	193,242,499	4,693,821	1,304,496,405		1,304,496,405
Adjustment/Restatement											'		٠
Adjustment/Restated Balance as at Shrawan 01, 2077	818,131,264		'	122,861,784	-	71,164,023	94,403,015	•	193,242,499	4,693,821	,304,496,405	-	1,304,496,405
Comprehensive Income for the year											•		
Profit for the year									497,231,619		497,231,619		497,231,619
Other Comprehensive Income, Net of Tax	•		•	18,880,603	•	•	(94,403,015)	•	•	•	•		•
Gains/(losses) from investment in equity instruments measured at fair value				18,880,603			(94,403,015)		75,522,412				
Gains/(losses) on revaluation													
Acturial gain/(losses) on defined benefit plans										•			
Gains/(losses) on cash flow hedge													
Exchange gains/(losses)(arising from translating financial assets of foreign operation)													
Total Comprehensive Income for the year	•		•	18,880,603	-	-	(94,403,015)	•	765,996,529	-	1,801,728,024		1,801,728,024
Transfer to Reserves during the year				99,446,324		-	-	-	(99,446,324)	-	-		
Transfer Deferred Tax Reserve to Retained Earnings during the year						11,367,438			(11,367,438)		•		٠
Creation of CSR Fund									(4,972,316)	4,972,316	•		•
Creation of Training Fund									-	-	-		-
Utilization of Training Fund											-		-
Utilization of CSR Fund										-	1		•
Transfer from Reserves during the year due to AIR						11,349,832			(11,349,832)				•
Transfer from Reserves during the year due to NBA						(5,148,783)	•		5,148,783		'		٠
Transfer from Reserves during the year due to deferred Tax assets						-			-		•		•
Transactions with Owners, directly recognized in Equity													
Amount transferred from premium to share capital	•		•								•		•
Share Issued	-		•								•		1



					Attributable	Attributable to Equity-Holders of the Bank	olders of the l	Bank					
Particulars	Share Capital	Share Share Advance Premium	Share Premium	General Reserve	Exchange Equalisation Reserve	Regulatory Reserve	Fair Value Reserve	Revaluation Reserve	Retained Earning	Other Reserve	Total	Non- Controlling Interest	Total Equity
Share Based Payments											-		'
Share Issued Expenses									,				•
Share Issued Expenses-Tax Impact													'
Dividend to Equity-Holders									•				'
Bonus Shares Issued	147,263,628		٠						(147,263,628)				•
Cash Dividend Paid									(44,997,220)		(44,997,220)		(44,997,220)
Gain on Disposal of Share Classified into OCI													-
Adjustment for Loss on valuation of share investment	est-												
Current Tax on Gain on Disposal of Share Classified into OCI	into										-		•
Other											-		
Total Contributions by and Distributions											-		-
Balance at Ashad 31, 2078	965,394,892			241,188,711	•	88,732,509	•	•	451,748,556	9,666,137	1,756,730,807	•	1,756,730,807

As per our report of even date

CA. Santosh Lamsal

Bikash Raj Shakya Chief Operation Rabin Raj Devkota

Director

Santosh Niraula Chief Executive Officer

Chinta Mani Gautam Dilr Director

Indira Pandit Ghimire Chairman Dilman Singh Chand

Yadav Adhikari Ra Director Arun Neupane

Ramhari Sharma
Director
run Neupane
Director

Partner P.L.R.G Associates Chartered Accountants

> Date: 2078/08/24 Place: Kathmandu, Nepal

चौधौं वार्षिक प्रतिवेदन २०७७/२०७५ _______ मञ्जुश्री फाईनान्स लिमिटेड



Manjushree Finance Limited

Statement of Cash Flows As on 31st Asadh 2078

	2077-78	2076-77
	NPR	NPR
Cash flows from operating activities	000,000,440	0.47,407,070
Interest Received	986,609,142	947,197,076
Fee and other income received	45,586,870	33,256,931
Dividend Received	3,672,139	3,207,401
Receipts from other operating activities		(740,740,700)
Interest paid	(647,449,921)	(719,719,703)
Commission and fee paid	-	-
Cash payments to employee	(123,179,233)	(94,502,829)
Other expense paid	(76,077,574)	(56,292,657)
Operating cash flows before change in operating assets and liabilities	189,161,423	113,146,220
(Increase)/Decrease in operating assets	(1,363,892,143)	(412,363,920)
Due from Nepal Rastra Bank	94,125,440	(68,950,589)
Placement with bank and financial institutions	-	-
Other Trading assets	-	-
Loan and advances to bank and financial institutions	(770,107,237)	(217,834,311)
Loan and advances to customer	(368,076,643)	(105,695,110)
Other Assets	(319,833,702)	(19,883,910)
Increase/(Decrease) in operating liabilities	3,473,523,536	(953,439,813)
Due to bank and financial institutions	181,085,015	(2,012,284,327)
Due to Nepal Rastra Bank	229,051,563	(192,706)
Deposits from customers	3,063,386,958	1,059,037,220
Borrowings	-	-
Other Liabilities	-	-
Net Cash flow from operating activities before tax paid	2,298,792,816	(1,252,657,514)
Income taxes paid	(241,770,036)	(77,547,063)
Net Cash flow from operating activities	2,057,022,780	(1,330,204,577)
Cash flows from investing activities		(1,000,000,000)
Purchase of investment securities	(3,981,205,575)	502,218,798
Receipts from sale of investment securities	625,343,472	201,030,855
Purchase of plant and equipment	(9,381,029)	(17,397,024)
Receipt from sale of property and equipment	(54,453)	221,000
Purchase of intangible assets	(829,067)	(450,305)
Receipt from sale of intangible assets	(020,001)	(450,305)
(Purchase)/Sale of investment properties	8,172,672	(400,000)
Receipt from the sale of investment properties	0,172,072	
Interest received		
Dividend received		
Net cash used in investing activities	(3,357,953,980)	685,173,019
Cash flows from financing activities	(0,001,000,000)	000,170,010
Receipt from issue of debt securities	500,000,000	_
Repayment of debt securities	300,000,000	-
Receipt from issue of subordinated liabilities		
	-	-
Repayment of subordinated liabilities		
Receipt from issue of shares	(44,007,000)	(70 707 004)
Dividend paid	(44,997,220)	(78,797,901)
Interest paid	-	-
Other receipt/payment	455,000,700	(70 707 004)
Net cash from financing activities	455,002,780	(78,797,901)
Net increase/(decrease) in cash and cash equivalents	(845,928,419)	(723,829,458)
Cash and Cash Equivalents at Shrawan 01, 2077	1,044,530,953	1,768,360,411
Effect of exchange rate fluctuations on cash and cash equivalents held	-	-
Closing Cash and Cash Equivalents	198,602,534	1,044,530,953

As per our report of even date

Bikash Raj Shakya **Indira Pandit Ghimire CA. Santosh Lamsal** Santosh Niraula Yadav Adhikari Ramhari Sharma **Chief Operation** Chief Executive Officer Chairman Director Director Partner P.L.R.G Associates **Dilman Singh Chand Arun Neupane** Rabin Raj Devkota **Chinta Mani Gautam Chartered Accountants** Director Director Director Director

Date: 2078/08/24 Place: Kathmandu, Nepal



Shareholders holding 0.5% and more

S.No	Name	No. of Shares	Paid amount	%age
1	Suman Prasad Adhikari	929,196	92,919,606	9.63
2	Paras Adhikari	524,007	52,400,741	5.43
3	Kamal Kumar Begani	331,178	33,117,800	3.43
4	Sharad Koirala	207,892	20,789,229	2.15
5	Damodar Prasad Gautam	183,887	18,388,663	1.90
6	Vinay Kumar Sharma	149,495	14,949,547	1.55
7	Ramesh Kumar Sharma	127,171	12,717,100	1.32
8	Laxmi Sharma	120,955	1,20,95,500	1.25
9	Rishikesh Gautam	120,676	12,067,555	1.25
10	Hiland Holdings Pvt Ltd	118,163	11,816,264	1.22
11	LP Bhanu Sharma	113,290	11,329,000	1.17
12	Rekha Oli Upreti	110,981	11,098,132	1.15
13	Shova Mishra	95,956	9,595,608	0.99
14	Hathway Investment Nepal	95,956	9,595,595	0.99
15	Santosh Kumar Rathi	95,956	9,595,595	0.99
16	Numanath Poudel	95,167	9,516,679	0.99
17	Prem Naryan Sapkota	95,166	9,516,623	0.99
18	Saurav Dahal	95,166	9,516,623	0.99
19	Satyabhama Niraula	94,954	9,495,377	0.98
20	Shankar Prasad Dahal	94,720	9,471,952	0.98
21	Sagar Kumar Ghimire	94,620	9,461,997	0.98
22	Pratima Upadhaya Dahal	94,108	9,410,847	0.97
23	Kalyan Raj Baral	93,188	9,318,750	0.97
24	Bishnu Subedi	87,917	87,91,700	0.91
25	Rabi Raj Aryal	87,919	8,791,907	0.91
26	Captive Investment Company Pvt.Ltd	85,914	8,591,418	0.89
27	Nabaraj Thapa	85,230	8,522,961	0.88
28	Vijaya Bahadur Shah	83,235	8,323,530	0.86
29	Divya Koirala	78,655	7,865,507	0.81
30	Shovita Shrestha Dhakal	72,859	7,285,940	0.75
31	Shrichand Jain	70,340	7,034,041	0.73
32	Raj Kumar Agrawal	68,925	6,892,510	0.71
33	Sunita Agrawal	68,898	6,889,832	0.71
34	Surendra Kumar Kharal	65,948	6,594,798	0.68
35	Kishore Dhungana	61,702	6,170,166	0.64
36	Madhav Bhandari	61,660	6,166,000	0.64
37	Yek Nath Dangal	60,000	6,000,000	0.62
38	Bhoj Raj Aryal	59,453	5,945,278	0.62
39	Balaram Sapkota	52,847	5,284,713	0.55
40	Diwakar Kucheria	49,664	4,966,414	0.51
41	Bishnu Kharel	49,474	4,947,400	0.51
42	Tanka Prasad Dhakal	49,474	4,931,128	0.51
43	Bhrikuti Stock Broking Company	48,735	4,873,500	0.50
44	Santosh Niraula	48,271	4,827,110	0.50
45				
45	Sharada Sharma Gautam	48,270	4,827,044	0.50

चौधौं वार्षिक प्रतिवेदन २०७७/२०७५ __________ मञ्जुश्री फाईनान्स लिमिटेड 🔫



Manjushree Finance Company Limited

Notes to the Financial Statements For the year ended 31st Ashadh, 2078

1. General Information

Manjushree Finance Limited (referred to as "the financial institution" hereinafter) is a National level finance company domiciled in Nepal, registered as a Public Limited Company under Companies Act 2063 & Banking and Financial Institution Act, 2063. The registered address of the financial institution is located at New Baneshwor, Kathmandu, Nepal. The financial institution is listed on Nepal Stock Exchange and is trading under the code "MFIL".

2. Basis of Preparation

2.1 Statement of Compliance

The financial statements have been prepared in accordance with Nepal Financial Reporting Standards (NFRS) issued by the Accounting Standards Board of Nepal on 13th September 2013.

NFRS conform, in all material respect, to International Financial Reporting Standards (IFRS) as issued by the International Accounting Standards Board (IASB).

2.2 Reporting Period and Approval of financial statement

The financial institution follows the Nepalese financial year based on the Nepalese calendar.

The accompanied financial statements have been approved by the Board of Directors on its meeting held on 2078.08.24 and have been recommended for adoption by shareholders in the Annual General Meeting.

2.3 Functional and Presentation currency

Financial statements are denominated in Nepalese Rupees, which is the functional and presentation currency of the financial institution.

2.4 Use of Estimates, assumption and judgments

The financial institution, under NFRS, is required to apply accounting policies to most appropriately suit its circumstances and operating environment. Further, the financial institution is required to make judgement in respect of items where the choice of specific policy, accounting estimate or assumption to be followed could materially affect the financial statements. Later on this may be determined that a different choice could have been more appropriate.

NFRS requires the financial institution to make estimates and assumptions that will affect the assets, liabilities, disclosure of contingent assets and liabilities, and profit or loss as reported in the financial statements.

The financial institution applies estimates in preparing and presenting the financial statements. The estimates and underlying assumptions are reviewed periodically. Revision to accounting estimates are recognised in the period in which the estimates is revised, and are applied prospectively.

Disclosures of the accounting estimates have been included in the relevant section of the notes wherever the estimates have been applied along with the nature and effect of changes of accounting estimates, if any.

2.5 Changes in Accounting policies

There has been no significant change in the accounting policies adopted by the bank except where required due to adoption of Nepal Financial Reporting Standards.

2.6 New standards in issue but not yet effective

The standards and interpretations that are issued, but not yet effective, up to the date of issuance of the financial institution's financial statements are disclosed below. The financial institution intends to adopt these standards, if applicable, when they become effective.

मञ्जुश्री फाईनान्स लिमिटेड ______चौधौं वार्षिक प्रतिवेदन २०७७/२०७८



√ IFRS 9 – Financial Instruments

IFRS 9 – Financial Instruments having expected credit loss model has been issued and effective from 1st January 2018 internationally but is not yet pronounced by The Institute of Chartered Accountants of Nepal (ICAN). For the reporting of financial instruments, NAS 32-Financial Instruments, Presentation, NAS 39-Financial Instruments Recognition and Measurements and NFRS 7- Financial Instruments – Disclosures have been applied.

A number of new standards and amendments to the existing standards and interpretations have been issued by IASB after the pronouncements of NFRS with varying effective dates. Those become applicable when ASB Nepal incorporates them within NFRS.

A significant impact on classification and measurement including impairment of financial instruments, will arise as a result of application of IFRS 9.

2.7 New Standards and Interpretation not adopted

Although IFRS 9 is applicable internationally from 1st of January 2018, it has not been applied as it is yet to be adopted by ICAN.

Further the Institute of Chartered Accountants of Nepal (ICAN) has provided carve out on various standards with different time frame; some of which are compulsory and others optional for banks and financial institutions. The list of carve-out and its compliance status while preparation of financial statement of the financial institution is as given below;

NFRS 10: Consolidated Financial Statements-Preparation of consolidated financial statement using uniform accounting policies is necessary unless it is impracticable to do so- Optional-up to FY 2019-20-This carve out has no implication to the financial institution as it does not have any subsidiaries.

NAS 28: Investments in Associates and Joint Ventures

Accounting for Investment in Associates as per equity method using uniform accounting policies Optional-up to FY 2020-21-Not applicable

NAS 34: Interim Financial Reporting

Impracticable to restate the corresponding previous interim period information-Optional-up to FY 2018-19-The financial institution has utilized this carve out.

NAS 39: Financial Instruments: Recognition and Measurement- Incurred Loss Model to measure the Impairment Loss on Loan and Advances or impairment provision as per Nepal Rastra Bank (NRB) directive whichever is higher- compulsory-up to FY 2019-20. The Bank loans and advances are greater as per NRB Directive as compared to NFRS. Therefore, loans and advances are impaired as per NRB Directive.

NAS 39: Financial Instruments: Recognition and Measurement-Impracticability to determine transaction cost of all previous years which is the part of effective interest rate-Optional-up to FY 2018-19-The financial institution has utilized this carve out.

NAS 39: Financial Instruments: Recognition and Measurement-Impracticability to determine interest income on amortized cost Optional-up to FY 2019-20-The financial institution has utilized this carve out.

2.8 Discounting

Discounting has been applied where assets and liabilities are non-current and the impact of the discounting is material.

2.9 Limitation of NFRS implementation

If the information is not available and the cost to develop would exceed the benefit derived, such exception to NFRS implementation has been noted and disclosed in respective section.

चौधौं वार्षिक प्रतिवेदन २०७७/२०७८ ______ मञ्जूश्री फाईनान्स लिमिटेड ३१



3. Significant Accounting Policies

The principal accounting policies applied in the preparation of these financial statements are set out below. These policies have been consistently applied to all the years presented, unless otherwise stated.

3.1 Basis of Measurement

The financial statements have been prepared on a historical cost basis, except for available –for-sale investments, assets held for sale and discontinued operations, other financial assets and liabilities held for trading and financial assets and liabilities designated at fair value through profit or loss (FVTPL), all of which have been measured at fair value.

The financial statements have been prepared on a going concern basis where the accounting policies and judgements as required by the standards are consistently used and in case of deviations disclosed specifically.

3.2 Basis of Consolidation

The financial institution does not have control over any other entity for consolidation of Financial Statements. Apart from that, at the end of Ashadh, 2078, the financial institution does not have any Investments in Shares.

3.3 Cash & Cash Equivalent

The fair value of cash is the carrying amount. Cash and cash equivalent represent the amount of cash in hand, balances with other bank and financial institutions, money at short notice and highly liquid financial assets with original maturities of three months or less from the acquisition date that are subject to an insignificant risk of changes in their value and used by the financial institution in the management of short-term commitment.

3.4 Financial Assets and Financial Liabilities

3.4.1 Recognition

Financial assets and liabilities, with the exception of loans and advances to customers and balances due to customers, are initially recognised on the trade date i.e. the date that the financial institution becomes a party to the contractual provisions of the instrument. This includes regular way trades: purchases or sales of financial assets that require delivery of assets within the time frame generally established by regulation or convention in the market place. Loans and advances to customers are recognised when funds are transferred to the customers' account at fair value inclusive of transaction costs. The financial institution recognises due to customer balances when funds reach the bank.

3.4.2 Classification

The financial institution classifies its financial assets into the following measurement categories:

√ Financial assets and liabilities held for trading

The financial institution classifies financial assets or financial liabilities as held for trading when they have been purchased or issued primarily for short term profit making through trading activities or form part of a portfolio of financial instruments that are managed together for which there is evidence of a recent pattern of short-term profit taking. Included in this classification are Government bonds, NRB Bonds, Domestic Corporate bonds, Treasury bills, Equities etc. held primarily for the trading purpose.

Financial assets and financial liabilities designated at fair value through profit or loss

Financial assets and financial liabilities classified in this category are those that have been designated by management upon initial recognition. Management may only designate an instrument at FVTPL upon initial recognition when one of the following criteria are met, and designation is determined on an instrument-by-instrument basis:

• The designation eliminates, or significantly reduces, the inconsistent treatment that would otherwise arise from measuring the assets or liabilities or recognising gains or losses on them on a different basis

मञ्जुश्री फाईनान्स लिमिटेड _____ चौधौं वार्षिक प्रतिवेदन २०७७/२०७५



Or

• The assets and liabilities are part of a group of financial assets, financial liabilities, or both, which are managed, and their performance evaluated on a fair value basis, in accordance with a documented risk management or investment strategy

Or

• The financial instrument contains one or more embedded derivatives, unless they do not significantly modify the cash flows that would otherwise be required by the contract, or it is clear with little or no analysis when a similar instrument is first considered that separation of the embedded derivative(s) is prohibited.

√ Loans and receivables to Customers

After initial measurement, loans and advances to customers are subsequently measured at amortisation over the period of loan. This practice is almost nearer to the effective interest method prescribed by NFRS. The method has been adopted as the cost for computation for interest on effective interest method is huge in terms of benefits to be received from the computation in the short run.

√ Held-to-maturity

Held-to-maturity assets are non-derivative financial assets with fixed or determinable payments and fixed maturities that the financial institution's management has the intention and ability to hold to maturity.

✓ Available-for-sale.

Available-for-sale assets are those non-derivative financial assets intended to be held for an indefinite period of time, which may be sold in response to liquidity requirements or changes in interest rates, exchange rates, commodity prices or equity prices.

√ Financial liabilities held at amortised cost

Financial liabilities not classified held at fair value through profit or loss includes borrowings which are classified as amortised cost instruments.

3.4.3 Measurement

✓ Initial measurement

All financial instruments are initially recognised at fair value plus transaction cost except in the case of financial assets and financial liabilities recorded at fair value through profit or loss.

✓ Subsequent measurement

Financial assets and liabilities designated at fair value through profit or loss are subsequently carried at fair value, with gains and losses arising from changes in fair value taken directly to the statement of profit or loss. Interest and dividend income or expense is recorded in revenue according to the terms of the contract, or when the right to payment has been established.

Available-for-sale financial assets are subsequently carried at fair value, with gains and losses arising from changes in fair value taken to Other Comprehensive Income. The Bank makes irrevocable election to route fair value changes through Other Comprehensive Income.

Loans and receivables and held-to-maturity financial assets are subsequently measured at amortised cost. Within this category loans and advances to the customers have been recognised at amortised cost using the method that very closely approximates effective interest rate method. The losses arising from impairment of such investments are recognised in the income statement within credit loss expense. If the financial institution were to sell or reclassify more than an insignificant amount of

चौधौं वार्षिक प्रतिवेदन २०७७/२०७५ _____ मञ्जूश्री फाईनान्स लिमिटेड रि



held-to-maturity investments before maturity (other than in certain specific circumstances), the entire category would be tainted and would have to be reclassified as available-for-sale.

Financial liabilities are subsequently measured at amortised cost, with any difference between proceeds net of directly attributable transaction costs and the redemption value recognised in the statement of profit or loss over the period of the borrowings using the effective interest method.

3.4.4 De-recognition

Financial assets are derecognised when the rights to receive cash flows from the assets have expired or where the financial institution has transferred substantially all risks and rewards of ownership. If substantially all the risks and rewards have been neither retained nor transferred and the financial institution has retained control, the assets continue to be recognised to the extent of the financial institution's continuing involvement.

Financial liabilities are derecognised when the obligation under the liability is discharged, cancelled or expires. Where an existing financial liability is replaced by another from the same lender on substantially different terms, or the terms of an existing liability are substantially modified, such an exchange or modification is treated as a de-recognition of the original liability and the recognition of a new liability.

For recognizing gain/loss in case of de-recognition, the financial institution has applied the policy to recognize the fair value movement till preceding year to Other Comprehensive Income and to recognize the gain realized in reporting year to Income Statement.

3.4.5 Impairment of Loans and Advances

The financial institution reviews its individually significant loans and advances at each Reporting date to assess whether an impairment loss should be provided in the Statement of Profit or loss. In particular, the Management's judgment is required in the estimation of the amount and timing of future cash flows when determining the impairment loss. These estimates are based on assumptions about a number of factors and hence actual results may differ, resulting in future changes to the provisions made. The individual impairment provision applies to financial assets evaluated individually for impairment and is based on Management's best estimate of the present value of the future cash flows that are expected to be received. In estimating these cash flows, Management makes judgments about a borrower's financial situation and the net realisable value of any underlying collateral. Each impaired asset is assessed on its merits, and the workout strategy and estimate of cash flows considered recoverable.

Individual assessment of impairment of exposures means establishing whether objective evidence of impairment exists, estimation of the present value of future cash flows, and calculation of the value of impairment for each individual receivable from the borrower included in this assessment.

The financial institution has considered all loans and advances for individual assessment of impairment. The bank determines, for each individual loan to be assessed for individual impairment, whether they expect to collect their receivables from expected future cash flows (going concern) or from collateral realization (gone concern). If a financial institution identifies objective evidence of impairment, the financial institution indicates, at single debtor level, the most realistic sources of repayment (collection approach/strategy) based on all available information regarding such borrower's financial position and performances. The financial institution assesses whether collection will be made from the borrower's expected future operating cash flows (borrower continues to perform business activities – going concern) or on the basis of collateral enforcement and realization (expectation that the borrower ceases to exist – gone concern). In both cases, financial institution uses conservative assumptions relating to the estimation of the expected cash flows, taking into account current economic conditions and the financial institution's own economic forecasts.

When estimating impairment based on collateral realization, the recoverable amount is the present value of the net inflow from collateral realization (taking into account the priority of claims), discounted by applying the original effective interest rate to the expected time to realization.



A collective impairment provision is established for:

- Groups of homogeneous loans and advances that are not considered individually significant; and
- Groups of assets that are individually significant but that were not found to be individually impaired

Since, the financial institution has considered all loans and advances for individual assessment of impairment, collective impairment provision has not been considered.

As stated in 2.7 the financial institution loans and advances is greater considering the NRB directive as compared to NFRS impairment provisioning. Therefore, provisioning as per NRB directive is applied.

3.4.6 Impairment of Financial Investments – Available-for-Sale

The financial institution also records impairment charges on available-for-sale equity investments when there has been a significant or prolonged decline in the fair value below their cost along with the historical share price movements, duration and extent up to which the fair value of an investment is less than its cost.

3.4.7 Impairment of Non-Financial Assets

The financial institution assesses whether there are any indicators of impairment for an asset or a cash generating unit (CGU) at each Reporting date or more frequently, if events or changes in circumstances necessitate to do so. This requires the estimation of the 'Value in use' of such individual assets or the CGUs. Estimating 'Value in use' requires the Management to make an estimate of the expected future cash flows from the asset or the CGU and also to select a suitable discount rate in order to calculate the present value of the relevant cash flows. This valuation requires the financial institution to make estimates about expected future cash flows and discount rates and hence, they are subject to uncertainty.

3.5 Trading Assets

Trading assets are those assets that the financial institution acquires principally for the purpose of selling in the near term or holds as part of a portfolio that is managed together for short-term profit shall be presented under this account head. The other trading asset includes non-derivative financial assets. It includes Government bonds, NRB Bonds, Domestic Corporate bonds, Treasury bills, Equities etc held primarily for the trading purpose.

3.6 Derivatives Assets and Derivative Liabilities

Financial institution doesn't deal with any derivative financial instruments.

3.7 Property and Equipment

All property and equipment are stated at cost less accumulated depreciation and impairment losses. Cost includes expenditure that is directly attributable to the acquisition of the assets.

Subsequent costs are included in the asset's carrying amount or are recognised as a separate asset, as appropriate, only when it is probable that future economic benefits associated with the item will flow to the financial institution and the cost of the item can be measured reliably. All other repairs and maintenance are charged to the statement of profit or loss during the financial period in which they are incurred.

Freehold land is not depreciated although it is subject to impairment testing. Depreciation on other assets is calculated using the straight- line method to allocate their cost to their residual values over their estimated useful lives, as follows:

Vehicle
 Furniture and Fixture
 Leasehold
 Computer and Office Equipment
 Machinery
 7 Years
 5 Years
 5 Years

चौधों वार्षिक प्रतिबेदन २०७७/२०७८ ______ मञ्जुश्री फाईनान्स लिमिटेड 💜 🤻



The assets' residual values and useful lives are reviewed, and adjusted if appropriate, at each statement of financial position date. The value of the assets fully depreciated but continued to be in use is considered not material.

At each reporting date, assets are also assessed for indicators of impairment. In the event that an asset's carrying amount is determined to be greater than its recoverable amount, the asset is written down immediately to the recoverable amount.

Assets with costs less than NPR 5,000 are charged off on purchase as revenue expenditure.

Gains and losses on disposals are included in the Statement of Profit or Loss.

3.8 Intangible assets

Acquired Intangible Assets

Intangible assets are initially measured at fair value, which reflects market expectations of the probability that the future economic benefits embodied in the asset will flow to the Bank and are amortised on the basis of their expected useful lives.

Computer software

Acquired computer software licences are capitalised on the basis of the costs incurred to acquire and bring to use the specific software. Costs associated with the development of software are capitalised where it is probable that it will generate future economic benefits in excess of its cost. Computer software costs are amortised over the period of 5 years in Straight Line method (SLM). Costs associated with maintaining software are recognised as an expense as incurred.

At each reporting date, these assets are assessed for indicators of impairment. In the event that an asset's carrying amount is determined to be greater than its recoverable amount, the asset is written down immediately.

3.9 Investment Property

Land or Land and Building other than those classified as property and equipment and non-current assets held for sale under relevant accounting standard are presented under this account head. The Non-Banking Assets acquired by the financial institution is classified as investment property.

3.10 Income Tax

3.10.1 Current tax

Current tax assets and liabilities for the current and prior years are measured at the amount expected to be recovered from, or paid to, the taxation authorities of Nepal. The tax rates and tax laws used to compute the amount are those that are enacted, or substantively enacted, by the reporting date in Nepal. The liabilities recognised for the purpose of current Income tax, including fees, penalties are included under this head.

3.10.2 Deferred Tax Assets/Liabilities

Deferred tax is provided in full, using the liability method, on temporary differences arising between the tax bases of assets and liabilities and their carrying amounts in the financial statements. Deferred income tax is determined using tax rate applicable to the financial institution as at the reporting date which is expected to apply when the related deferred income tax asset is realised or the deferred income tax liability is settled.

Deferred tax assets are recognised where it is probable that future taxable profit will be available against which the temporary differences can be utilised.

Deferred tax relating to items which are charged or credited directly to equity, is credited or charged directly to equity and is subsequently recognised in the statement of profit or loss together with the deferred gain or loss.

मञ्जुश्री फाईनान्स लिमिटेड चौधौं वार्षिक प्रतिवेदन २०७७/२०७५



3.11 Deposits, Debt securities issued and subordinate Liabilities

The deposits held by the financial institution on behalf of its customers are classified as financial liabilities and measured at amortised cost under effective interest method. The financial institution has issued debt securities amounting NPR 500,000,000 during the current financial year.

3.12 Provisions

Provisions are recognised in respect of present obligations arising from past events where it is probable that outflow of resources will be required to settle the obligations and they can be reliably estimated.

3.13 Revenue Recognition

Revenue is recognised to the extent that it is probable that the economic benefits will flow to the financial institution and the revenue can be reliably measured. The following specific recognition criteria must also be met before revenue is recognised.

3.13.1 Interest Income

Interest Income include interest income on loan and advance, investment securities except on those investment securities measure at fair value through profit or loss, cash and cash equivalent, due from Nepal Rastra Bank, due from BFIs, loan and advances to staff etc.

Interest income on loans and advances is recognized on amortised principal which is nearer to the effective interest method suggested by NFRS. The adoption of effective interest method is not possible due to constraints of time, effort and cost in short term compared to the benefits it provides. Interest of loans and advances which are significantly impaired are not recognized.

Interest income on government bond, treasury bills and bank balances are recognized under effective interest method.

Accrued Interest on Loan (except for bad loan) has been recognised.

3.13.2 Fees and commissions

Fees and commissions are generally recognised on an accrual basis when the service has been provided or significant act performed. Service Fee Income/Expenses are recognized on accrual basis unless it is impracticable to recognize as allowed through carve-out on NFRS.

3.13.3 Dividend Income

Dividend income is recognised when the financial institution's right to receive the payment is established, which is generally when the shareholders approve the dividend.

3.13.4 Net Trading Income

Net trading income includes all gains and losses from changes in fair value and the related interest income or expense and dividends, for financial assets and financial liabilities held for trading.

3.13.5 Net income from other financial instrument at fair value through Profit or Loss

Gains and losses arising from changes in the fair value of financial instruments designated at fair value through profit or loss are included in the statement of profit or loss in the period in which they arise. Contractual interest income and expense on financial instruments held at fair value through profit or loss is recognised within net interest income.

3.14 Interest Expense

For all financial instruments measured at amortised cost, interest bearing financial assets classified as available-for-sale and financial instruments designated at FVTPL, interest expense is recorded using the EIR unless it is impracticable.

चौधौं वार्षिक प्रतिवेदन २०७७/२०७८ ______ मञ्जुश्री फाईनान्स लिमिटेड 🔾



3.15 Employee Benefits

3.15.1 Retirement Benefits

The financial institution has schemes of retirement benefits namely Gratuity, Provident Fund and Medical Allowance.

Retirement benefit obligations

The financial institution operates a defined contribution plans as provident fund contribution.

For Provident Fund, the financial institution pays contributions to the publicly administered provident fund plans (named Employee's Provident Fund) on a mandatory basis, and such amounts are charged to operating expenses. The financial institution has no further payment obligations once the contributions have been paid.

The new Labour Act 2074 is applicable from Bhadra 19, 2074 which requires payment of minimum Gratuity of at least 8.33% of basic salary to all staff (equal to one month salary per year). The financial institution has not yet decided for the revision of its Employees Byelaws as per New Labour Act. Further the bye laws also needs to be approved from the regulator. As the act is already in force, the financial institution is in the process of adopting new laws. Since, the liability of gratuity is significantly immaterial for current year, the financial institution has not carried out actuarial valuation.

3.15.2 Long Term Benefit Liability (Accumulated Leave)

Long Term Benefit Liability

The financial institution provides accumulated leave benefit under its staff byelaw. The Home Leave is accumulated up to 90 days and Sick Leave is accumulated up to 45 days.

Accumulated leave benefits are treated as long term benefit liability. Accumulated leave obligations are estimated on the basis of actuarial Valuation. Long term benefit liability are not subject to same degree of uncertainty as defined benefit plan. Therefore re-measurement gain/(loss) on accumulated leave is charged to Profit and Loss account.

The financial institution has no further payment obligations once the contributions have been paid.

Since, the liability of leave is significantly immaterial for current year, the financial institution has not carried out actuarial valuation.

3.15.3 Staff Bonus

Provision for bonus has been made at 10% of net profit including such bonus as prescribed by the directive of Nepal Rastra Bank.

3.16 Leases

The determination of whether an arrangement is a lease, or contains a lease, is based on the substance of the arrangement and requires an assessment of whether the fulfilment of the arrangement is dependent on the use of a specific asset or assets or whether the arrangement conveys a right to use the asset.

√ Financial Institution as a lessee

Leases that do not transfer to the financial institution substantially all of the risks and benefits incidental to ownership of the leased items are operating leases. Operating lease payments are recognised as an expense in the income statement on a **straight-line basis** over the lease term.

✓ Financial Institution as a lessor.

Leases where the financial institution does not transfer substantially all of the risk and benefits of ownership of the asset are classified as operating leases. Rental income is recorded as earned based on the contractual terms of the lease in other operating income.

मञ्जुश्री फार्डनान्स लिमिटेड — चौंघौं वार्षिक प्रतिवेदन २०७७/२०७५



3.17 Foreign Currency Translation

Foreign currency transactions are translated into the NPR using the exchange rates prevailing at the dates of the transactions. Foreign exchange gains and losses resulting from the settlement of such transactions and from translation at year end exchange rates of monetary assets and liabilities denominated in foreign currencies are recognised in the profit or loss, except when recognised in other comprehensive income. Nonmonetary assets that are measured at fair value are translated using exchange rate at the date that fair value was determined.

The financial institution is not involved in any kind of foreign currency transaction during this year.

3.18 Financial Guarantee and Loan Commitment

In the ordinary course of business, the financial institution issues performance guarantees, bid bond guarantees and advance payment guarantee. These guarantees are initially recognised in the financial statement (within 'contingent liabilities') at guaranteed value. The premium received is recognised in the income statement in net fees and commission income on a straight-line basis over the life of the guarantee.

3.19 Share Capital and Reserves

3.19.1 Share Capital

Financial instruments issues are classified as equity when there is no contractual obligation to transfer cash, other financial assets or issue available number of own equity instruments. Incremental costs directly attributable to the issue of new shares are shown in equity as deduction net of taxes from the proceeds.

Dividends on ordinary shares classified as equity are recognised in equity in the period in which they are declared.

The issue expenses for the issue was charged in the year of issue and though the impact from past of the financial institutions' equity the amount has not been adjusted with the share capital and the financial institution considered the impact to be immaterial.

3.19.2 Reserves

The reserves include regulatory and free reserves.

√ General Reserve

There is a regulatory requirement to set aside 20% of the net profit to the general reserve until the reserve is twice the paid up share capital. The reserve is the accumulation of setting aside profits over the years.

No Dividend (either cash dividend or bonus share) are distributed from the amount in General/Statutory Reserve.

✓ Assets Revaluation Reserve

Any Reserve created from revaluation of assets (such as Property & Equipment, Intangible Assets, Investment Property) shall be presented under this heading. Revaluation reserves often serve as a cushion against unexpected losses but may not be fully available to absorb unexpected losses due to the subsequent deterioration in market value and tax consequences of revaluation. The financial institution has followed cost model therefore no assets revaluation reserve is created.

√ Capital Reserve

The capital reserve represents the amount of those reserves which are in nature of capital and which shall not be available for distribution of cash dividend. The amount from share forfeiture due to non-payment of remaining amount for the unpaid shares, capital grants received in cash or kind, capital reserve arising out of merger and acquisition etc are presented under this heading.

चौधौं वार्षिक प्रतिवेदन २०७७/२०७५ ______ मञ्जुश्री फाईनान्स लिमिटेड 💐



✓ Special Reserve

Any special reserve that is created as per the specific requirement of NRB directive or special instruction of NRB are represented as special reserve. The amount allocated to this reserve by debiting retained earning account are presented under this heading.

✓ Corporate Social Responsibility Fund

The fund created for the purpose of corporate social responsibility by allocating 1% of Net profit as per NRB Directive is presented under this account head.

✓ Investment Adjustment Reserve

It is a regulatory reserve created as a cushion for adverse price movements in Bank's investments as directed by the Directives of Nepal Rastra Bank. Bank & Financial Institutions are required to create Investment Adjustment Reserve equal to 2% of Value of investment.

√ Regulatory Reserve

The amount that is allocated from profit or retained earnings of the financial institution to this reserve as per the Directive of NRB for the purpose of implementation of NFRS and which shall not be regarded as free for distribution of dividend (cash as well as bonus shares) shall be presented under this account head. The amount allocated to this reserve shall include interest income recognized but not received in cash, difference of loan loss provision as per NRB directive and impairment on loan and advance as per NFRS (in case lower impairment is recognized under NFRS), amount equals to deferred tax assets, actual loss recognized in other comprehensive income, amount of goodwill recognized under NFRS etc. Details are as presented under:

Fiscal Year	Interest Receivable	Short Loan loss Provision	Short Provision for Losses on investment	Short Provision on NBA	Deferred Tax Assets	Goodwill	Gain on Bargain Purchase	Actuarial Loss Recognized	Fair Value Loss Recognized	Other	Total
2074/75											
2075/76	28,264,603	-	96,373	22,897,812	4,955,315	-	-	-	-	-	56,214,103
2076/77	19,905,235				-4,955,315						14,949,920
2077/78	11,349,832			-5,148,783	11,367,438						17,568,486
Total	59,519,670		96,373	17,749,029	11,367,438						88,732,509

√ Other reserve

Any reserve created with specific or non-specific purpose (except stated in above) are presented under thus by disclosing accounting heads.

3.20 Earnings per share

The financial institution measures earning per share on the basis of the earning attributable to the equity shareholders for the period. The number of shares is taken as the weighted average number of shares for the relevant period as required by NAS 33 - Earnings Per Share.

There are no instruments, such as convertibles, that would require dilution of EPS, therefore diluted EPS has not been computed and disclosed.

3.21 Segmental Reporting

The financial institution's segmental reporting is in accordance with NFRS 8 geographical segments. Geographical segments are reported in a manner consistent with the internal reporting provided to the financial institution's management, which is responsible for allocating resources and assessing performance of the geographical segments. All transactions between geographical segments are conducted on an arm's length basis, with intra-segment revenue and costs being eliminated in Head Office. Income and expenses

मञ्जुश्री फाईनान्स लिमिटेड ______चौधौं वार्षिक प्रतिवेदन २०७७/२०७८



directly associated with each segment are included in determining geographical segment performance.

Segmental information has been provided under Disclosures & Additional Information.

No revenue from transactions with a single external customer or counterparty amounted to 10% or more of the financial institution's total revenue in any of the periods reported.

3.22 Interim Financial Reporting

Interim reports corresponding to the financial statements had been reported in accordance with the regulatory reporting requirements. Those statements have been published quarterly in national level newspaper.

3.23 Debenture Issue Expenses

The finance company has issued 9.5% debenture amounting to Rs. 500,000,000 and incurred debenture issue expenses amounting to Rs. 2,850,981 during the year which has been written off as expenses during the current year without amortizing it.

3.24 Deferred Tax Liability of previous Year

Deferred tax liability of previous year created as a result of change in fair value of equity investments amounting to Rs. 40,458,435 has been reversed and credited to current income tax liability during the year. Likewise, deferred tax asset of previous year amounting to Rs. 6,621,203 has been reversed during the year, as a result of which 4,746,235 has been recognized as deferred tax income during the financial year.

3.25 Proposed Dividend

The financial institution has proposed 40% bonus share amounting to Rs. 386,157,956.80 and 6% cash dividend amounting to Rs. 57,923,693.52 for the financial year 2077/78.

चौधौं वार्षिक प्रतिवेदन २०७७/२०७५ ______ मञ्जूश्री फाईनान्स लिमिटेड 😽



Manjushree Finance Limited Schedules to Financial Statement

4.1 Cash and cash equivalent

NPR

Particulars	2077-78	2076-77
Cash in Hand	118,018,292	111,736,025
Balances with B/Fis	80,584,242	932,794,928
Money at call and short notice		
Other	-	-
Total	198,602,534	1,044,530,953

4.2 Due from Nepal Rastra Bank

NPR

Particulars	2077-78	2076-77
Statutory balances with NRB	327,399,435	421,524,875
Securities purchased under resale agreement	-	-
Other deposit and receivable from NRB	-	-
Total	327,399,435	421,524,875

4.3 Placements with Bank and Financial Institutions

NPR

Particulars	2077-78	2076-77
Placement with domestic B/FIs	-	-
Placement with Foreign B/FIs	-	-
Less: Allowances for impairement	-	-
Total		

4.4 Derivative Financial Instruments

NPR

Particulars	2077-78	2076-77
Held for trading		
Interest rate swap		
Forward exchange contract		
Others		
Held for risk management		
Interest rate swap		
Forward exchange contract		
Others		
Total	-	-

4.5 Other Trading assets

NPR

		141.13
Particulars	2077-78	2076-77
Treasury Bills	-	-
Government bond	-	-
NRB bonds	-	-
Domestic Corporate bonds	-	-
Equities	-	-
Other	-	-
Total	-	-
Pledged	-	-
Non- Pledged	-	-



4.6 Loans and advances to B/FIs

NPR

Particulars	2077-78	2076-77
Loan to Microfinance Institutions	1,775,421,137	1,005,313,900
Other	-	-
Less: Allowances for Impairment	(23,075,000)	(10,050,000)
Total	1,752,346,137	995,263,900

4.6.1 Allowances for Impairment

NPR

Particulars	2077-78	2076-77
Balance as at Shrawan 1	10,050,000	7,850,000
Impairment loss for the year:		
Charge for the year	13,025,000	2,200,000
Recoveries/Reversal		
Amount written off		
Balance as at Ashad end	23,075,000	10,050,000

4.7 Loans and advances to customers

NPR

Particulars	2077-78	2076-77
Loans and advances measured at amortized	6,491,433,089	6,163,946,736
Less: Impairment allowances		
Individual Impairment	(262,013,673)	(281,027,695)
Portfolio Impairment	-	-
Net amount	6,229,419,416	5,882,919,041
Loan and advances measured at FVTPL	-	-
Total	6,229,419,416	5,882,919,041

4.7.1 Analysis of loan and advances - By product

NPR

Particulars Particulars	2077-78	2076-77
Product		
Term Loans	1,719,655,889	1,998,420,386
Overdraft	73,641,221	-
Trust Receipt/Import Loans	-	-
Demand and other Working Capital Loans	416,283,513	494,917,814
Personal Residential Loans	1,747,569,425	1,821,888,715
Real Estate Loans	327,635,608	286,625,736
Margin Lending Loans	467,455,520	387,434,949
Hire Purchase Loans	305,834,790	330,550,686
Deprived Sector Loans	255,004,281	51,099,492
Bills Purchased	-	-
Staffs Loans	78,442,585	81,513,584
Other	953,018,944	523,906,537
Sub-total	6,344,541,777	5,976,357,898
Interest Receivable	146,891,312	187,588,838
Grand Total	6,491,433,089	6,163,946,736

चौधौं वार्षिक प्रतिवेदन २०७७/२०७५ ______ मञ्जुश्री फाईनान्स लिमिटेड 🔏



4.7.2 Analysis of loan and advances - By Currency

NPR

Particulars	2077-78	2076-77
Nepalese Rupee	6,344,541,777	5,976,357,898
Indian Rupee		
United States Dollar		
Great Britain Pound		
Euro		
Japanese Yen		
Chinese Yuan		
Other		
Grand Total	6,344,541,777	5,976,357,898

4.7.3 Analysis of loan and advances - By Collateral

NPR

Particulars	2077-78	2076-77
Secured		
Moveable/Immoveable Assets	5,511,206,035	5,229,546,358
Non Governmental Securities	467,455,520	387,434,950
Gold and Silver	-	-
Guarantee of Domestic BFIs	-	-
Government Guarantee	-	-
Guarantee of International Rated Bank	-	-
Collateral of Export Document	-	-
Collateral of Fixed Deposit Receipt	74,519,640	23,621,000
Collatereal of Government Securities	-	-
Institutional Guarantee		-
Counter Guarantee	-	-
Personal Guarantee	281,914,910	324,475,260
Other Collateral	9,445,670	11,280,330
Sub Total	6,344,541,775	5,976,357,898
Unsecured	-	-
Grand Total	6,344,541,775	5,976,357,898

4.7.4 Allowances for Impairment

NPR

Particulars	2077-78	2076-77
Specific allowances for impairment		
Balance at Shrawan 1	281,027,695	272,969,377
Impairment loss for the year:	(19,014,022)	8,058,317
Charge for the year	(19,014,022)	8,058,317
Recoveries/reversal during the year	-	-
Write- offs	-	-
Exchange rate variance on foreign currency		
Other movement		
Balance at Ashad end	262,013,673	281,027,695
Collective allowances for impairment		
Balance at Shrawan 1	-	
Impairment loss for the year:	-	-
Charge/(reversal) for the year	-	-
Exchange rate variance on foreign currency	-	-
Other movement	-	-
Balance at Ashad end		
Total allowances for impairment	262,013,673	281,027,695



4.8 Investment in securities

NPR

Particulars	2077-78	2076-77
Investment securities designated at FVTPL	-	1
Investment securities measured at amortized cost	4,716,337,836	304,926,822
Investment in equity measured at FVTOCI	-	430,205,439
Total	4,716,337,836	735,132,261

4.8.1 Investment in securities measured at amortized cost

NPR

Particulars	2077-78	2076-77
Debt Securities	-	-
Government Bond	4,716,337,836	304,926,822
Government treasury bills	-	-
Nepal Rastra Bank bonds	-	-
Nepal Rastra Bank deposit instruments	-	-
Other		
Less: Specific allowances for impairment	-	-
Total	4,716,337,836	304,926,822

4.8.2 Investment in equity measured at fair value through other Other comprehensive income

NPR

Particulars	2077-78	2076-77
Equity Instrument		
Quoted equity securities		430,205,439
Unquoted equity securities	-	-
Total	-	430,205,439

चौधौं वार्षिक प्रतिवेदन २०७७/२०७५ __________ मञ्जूश्री फाईनान्स लिमिटेड 📆



4.8.3 Information relating to investment in equities

NPR

Doub!	2077-	78	2076-	77
Particulars	Cost	Fair Value	Cost	Fair Value
Investment in quoted equity				
1. Deprosc Laghubitta Bittiya Sanstha Limited	0	0	63,961,711	77,831,824
89,668 shares of Rs. 713.32 each				
2. Swabalamban Bikas Bank Ltd.	0	0	23,898,998	33,568,502
27,203 shares of Rs.878.54 each				
3. Nirdhan Utthan Bank Ltd.	0	0	21,892,695	26,370,195
26,239 shares of Rs.834.36 each				
4. Chhimek Laghubitta Bikas Bank Ltd.	0	0	63,774,048	72,243,384
66,036 shares of Rs.965.75 each				
5. Global IME Laghubitta	0	0	17125000	32650000
25,000 shares of Rs.685 each				
6. Neco Insurance Co. Ltd.	0	0	25,755,843	45,561,726
68,411 shares of Rs.376.49 each				
7. IME General Insurance Co. Ltd.	0	0	4,141,477	6,788,688
14,568 shares of Rs.284.29 each				
8. Lumbini General Insurance Co. Ltd.	0	0	20,344,784	31,283,328
63,584 shares of Rs.319.97 each				
9. Prabhu Insurance Co. Ltd.	0	0	9,553,080	16,207,112
30,812 shares of Rs.310.04 each				
10. Asian Life Insurance Co. Ltd.	0	0	11,327,380	21,787,658
35,894 shares of Rs.315.58 each				
11. Surya Life Insurance Co. Ltd.	0	0	11,800,000	23,850,000
50,000 shares of Rs. 236 each				
12. United Insurance Co. Ltd.	0	0	20,000,000	39,500,000
100,000 shares of Rs.200 each				
13. Sana Kisan Bikas Bank Ltd.	0	0	1,768,975	2,563,022
1958 shares of Rs.903.46 each				
Subtotal	-	-	295,343,990	430,205,439
Investment in Unquoted equity				
Cubtotal	-	-	-	-
Subtotal Grand Total	•	-	295,343,990	430,205,439



4.9 Current tax Assets/Liability

NPR

Particulars	2077-78	2076-77
Current tax assets	242,974,904	119,197,940
Current year Income Tax Assets	242,974,904	119,197,940
Tax Assets of Prior Periods		
Current tax liabilities	254,963,812	116,857,983
Current year Income Tax Liabilities	254,963,812	116,857,983
Tax Liabilities of Prior Periods	-	-
	254,963,812	116,857,983
Total of income tax assets/(liabilities)	(11,988,908)	2,339,957

4.10 Investment In subsidiaries

NPR

Particulars	2077-78	2076-77
Investment in Quoted Subsidiaries	-	-
Investment in Unquoted Subsidiaries	-	-
Total Investment	-	-
Less: Impairment Allowances		
Net Carrying Amount	-	-

4.10.1 Investment In quoted subsidiaries

NPR

Particulars	2077-78		2076-77	
	Cost	Fair Value	Cost	Fair Value
Ltd				
shares of Rs Each	-	-	-	-
Ltd				
shares of Rs Each	-	-	-	-
Total				

4.10.2 Investment In unquoted subsidiaries

NPR

Particulars	2077-78		2076-77	
	Cost	Fair Value	Cost	Fair Value
Ltd				
shares of Rs Each	-	-	-	-
Ltd				
shares of Rs Each	-	-	-	-
Total				-

4.10.3 Information relating to subsidiaries of the bank

NPR

Particulars		Percentage of owneship			
	2077-78	3 207	6-77		
Ltd					
Ltd					

चौधौं वार्षिक प्रतिवेदन २०७७/२०७५ ______ मञ्जुश्री फाईनान्स लिमिटेड ४५



4.10.4: Non Controlling Interest of the Subsidiaries

Group 2077-78

Equity Interest held by NCI (%)

Profit (Loss) allocated during the year

Accumulated Balances of NCI as on Ashad End

Dividend Paid to NCI

2076-77

Equity Interest held by NCI (%)

Profit (Loss) allocated during the year

Accumulated Balances of NCI as on Ashad End

Dividend Paid to NCI

4.11 Investment In associates

NPR

Particulars	2077-78		2076-77	
	Cost	Fair Value	Cost	Fair Value
Investment in Quoted associates	-	-	-	-
Investment in Unquoted associates	-	-	-	-
Total Investment				-
Less: Impairment Allowances				-
Net Carrying Amount				

4.11.1 Investment In quoted associates

NPR

Particulars	2077-78		2076-77	
	Cost	Fair Value	Cost	Fair Value
Ltd				
shares of Rs Each	-	-	-	-
Ltd				
shares of Rs Each	-	-	-	-
Total				

4.11.2 Investment In unquoted associates

NPR

Dortiouloro	207	7-78	2076-77	
Particulars	Cost	Fair Value	Cost	Fair Value
		-		-
Total	-	-	-	-

४८ मञ्जुश्री फाईनान्स लिमिटेड _______चौधौं वार्षिक प्रतिवेदन २०७७/२०७८



4.11.3 Information relating to associates of the bank

NPR

Particulars		Percentage	of owneship	
Faiticulais	2077-78		207	6-77

4.11.4: Equity value of associates

NPR

	Gre	oup	
207	7-78	207	6-77

4.12 Investment Properties

NPR

Particulars	2077-78	2076-77
Investment Properties measured at Fair Value		
Balance as on Shrawan 01	36,345,733	36,345,733
Addition/(Disposal) during the year	(8,172,672)	
Net Changes in fair value during the year		
Adjustment/Transfer		
Net Amount	28,173,061	36,345,733
Investment Properties measured at Cost		
Balance as on Shrawan 01	-	-
Addition/(Disposal) during the year		
Adjustment/Transfer		
Accumulated depreciation		
Accumulated impairment loss		
Net Amount	-	-
Total	28,173,061	36,345,733

चौधौं वार्षिक प्रतिवेदन २०७७/२०७५ ______ मञ्जूश्री फाईनान्स लिमिटेड



NPR

4.13 Property and Equipment

Particulars	Land	Building	Leasehold Properties	Computer & Accessories	Vehicles	Furniture & Fixtures	Machinery	Equipment & others	Total Ashad end 2078	Total Ashad end 2077
Cost										
As on Shrawan 2076			21,492,730	7,088,841	22,929,113	13,251,618	•	26,879,017		91,641,319
Addition during the year			4,471,295	312,000	6,238,300	3,019,565	•	2,174,764		16,215,924
Acquisition			4,471,295	312,000	7,419,400	3,019,565	•	2,174,764		17,397,024
Capitalization										
Disposal during the year					(1,181,100)					(1,181,100)
Adjustment/Revaluation										
Balance as on Ashad end 2077			25,964,025	7,400,841	29,167,413	16,271,182	•	29,053,781		107,857,242
Addition during the year	•	•	73,474	1,412,000	4,782,000	1,192,346	•	448,238	7,908,057	
Acquisition	'	'	73,474	1,412,000	5,222,800	1,295,450		548,238	8,551,961	
Capitalization			•	1	1		•	•		1
Disposal during the year			•		(440,800)	(103,104)		(100,000)	(643,904)	
Adjustment/Revaluation		•	•		•	•	•	•		•
Balance as on Ashad end 2078	•	•	26,037,499	8,812,841	33,949,413	17,463,528	•	29,502,019	115,765,300	107,857,242
Depreciation and Impairment										
As on Shrawan 01, 2076		•	10,995,876	4,353,907	8,541,849	6,725,421	•	16,041,504		46,658,557
Depreciation charge for the year			4,905,928	1,052,413	4,545,263	2,775,976	-	4,635,829		17,915,408
Impairment for the year			•		•	•	•	•		•
Disposals			•	•	(366,892)	•	•			(996,892)
Adjustment								(269,878)		(269,878)
As on Ashad end 2077	•	•	15,901,804	5,406,320	12,090,220	9,501,397	•	20,407,455	•	63,307,195
Impairment for the year										
Depreciation charge for the year	•	•	1,790,664	1,708,563	5,893,462	2,958,056	•	5,457,055	17,807,800	
Disposals	•	•	-	-	(31,266)	(2,658)	•	(85,725)	(119,649)	
Adjustment	•	-	-	•	1	-	-	87,712	87,712	
As on Ashad end 2078	•	•	17,692,468	7,114,883	17,952,415	12,456,795	•	25,866,498	81,083,059	63,307,195
Capital Work in Progress			-							
Net Book Value										
As on Ashad end 2076			10,496,854	2,734,934	14,387,264	6,526,197	•	10,837,513	44,982,762	
As on Ashad end 2077	•	•	10,062,221	1,994,521	17,077,193	6,769,786		8,646,326	44,550,047	44,550,047
As on Ashad end 2078	•	•	8,345,031	1,697,958	15,996,998	5,006,733	•	3,635,521	34,682,241	



4.14 Goodwill and Intangible Assets

NPR

D. C. L.	0	Softw	are	0.0	Total Ashad	Total Ashad
Particulars	Goodwill	Purchased	Developed	Other	end 2078	end 2077
Cost						
As on Shrawan 01 2076		3,920,442			3,920,442	3,202,892
Addition during the year		450,305			450,305	717,550
Acquisition		450,305			450,305	717,550
Capitalization						
Disposal during the year						
Adjustment/Revaluation						
Balance as on Ashad end 2077		4,370,747			4,370,747	3,920,442
Addition during the year	-	829,067	-	-	829,067	450,305
Acquisition	-	829,067	-	_	829,067	450,305
Capitalization	-	-	-	_		-
Disposal during the year	_	-	-	-		_
Adjustment/Revaluation	_		-			_
Balance as on Ashad end 2078	-	5,199,814	-	-	5,199,814	4,370,747
Amortisation and Impairment						
As on Shrawan 01. 2076		2,725,480			2,725,480	2,281,017
Amortisation charge for the year		470,534			470,534	444,463
Impairment for the year						
Disposals						
Adjustment						
Balance as on Ashad end 2077		3,196,014			3,196,014	2,725,480
Amortisation charge for the year	-	672,426	-	-	672,426	470,534
Impairment for the year	-		-			-
Disposals	-		-	-		-
Adjustment	-		-	-		-
As on Ashad end 2078		3,868,440	-	-	3,868,440	3,196,014
Capital Work in Progress						
Net Book Value						
As on Ashad end 2076	-	1,194,962	-	-	1,194,962	921,875
As on Ashad end 2077		1,174,733			1,174,733	1,194,962
As on Ashad end 2078	-	1,331,374	-	-	1,331,374	1,174,733

चौधौं वार्षिक प्रतिवेदन २०७७/२०७५ ________ मञ्जुश्री फाईनान्स लिमिटेड 💘 ९



4.15 Deferred Taxes Assets/(Liabilities)

NPR

			2076-77
Particulars	Deferred Tax Assets	Deferred Tax Liabilities	Net Deferred Tax Assets /(Liabilities)
Deferred tax on temporary differences on following items			
Loans and Advances to BFIs	-	-	-
Loans and Advances to Customers	-		-
Investment Properties	-	-	-
Investment Securities		(40,458,435)	(40,458,435)
Investment In Associates	-	-	-
Property and Equipment	2,597,668		2,597,668
Employees' Defined Benefit Plan	2,473,555	-	2,473,555
Employees' Leave Liability	1,549,981	-	1,549,981
Lease Liabilities		-	-
Provisions LLP	-	-	-
Other Temporary Differences		-	-
Deferred tax on temporary differences	6,621,203	(40,458,435)	(33,837,232)
Deferred tax on carry forward of unused tax losses	-	-	-
Deferred tax due to changes in tax rate	-	-	-
Net Deferred Tax Asset (Liabilities) as on year end of 2076/77			(33,837,232)
Deferred Tax (Asset)/ Liabilities as on Shrawan 01, 2076			(4,955,315)
Origination/(Reversal) during the year			(38,792,547)
Deferred Tax (expense)/income recognized in profit or loss			1,325,362
Deferred Tax (expense)/income recognized in Other Comprehensive Income			(40,117,908)
Deferred Tax (expense)/income recognized directly in equity			-

NPR

			2077-78
Particulars	Deferred Tax Assets	Deferred Tax Liabilities	Net Deferred Tax Assets /(Liabili- ties)
Deferred tax on temporary differences on following items	-	-	-
Loans and Advances to BFIs	-	-	-
Loans and Advances to Customers	-	-	-
Investment Properties	-	-	-
Investment Securities	-	-	-
Investment In Associates	-	-	-
Property and Equipment	6,342,541		6,342,541
Employees' Defined Benefit Plan	3,076,367		3,076,367
Employees' Leave Liability	1,948,529	-	1,948,529
Lease Liabilities	-	-	-
Provisions LLP	-	-	-
Other Temporary Differences			-
Deferred tax on temporary differences	11,367,438	-	11,367,438
Deferred tax on carry forward of unused tax losses	-	-	-
Deferred tax due to changes in tax rate	-	-	-
Net Deferred Tax Asset (Liabilities) as on year end of 2077/78			11,367,438
Deferred Tax (Asset)/ Liabilities as on Shrawan 01, 2077			(6,621,203)
Origination/(Reversal) during the year			4,746,235
Deferred Tax (expense)/income recognized in profit or loss			4,746,235
Deferred Tax (expense)/income recognized in Other Comprehensive Income			(0)
Deferred Tax (expense)/income recognized directly in equity			-



4.16 Other Assets

NPR

Particulars	31-03-2078	31-03-2077
Assets held for Sale	-	-
Other Non-Banking Assets	-	-
Bills Receivable	-	-
Accounts Receivable	304,749,224	10,968,369
Accrued Income	-	-
Prepayments and Deposits	6,670,927	4,103,030
Income Tax Deposit	-	-
Deferred Employee Expenditure	99,008,310	71,118,200
Other	1,345,164	1,081,959
Stationery Stock	1,345,164	1,081,959
Commission Receivable	-	-
Deposit	-	-
Staff Advances	-	-
Grand Total	411,773,625	87,271,558

4.17 Due to Bank and Financial Institutions

NPR

Particulars	2077-78	2076-77
Money Market Deposits		
Interbank Borrowing	1,400,000,000	-
Other Deposits from BFIs	745,425,549	1,964,340,534
Settlement and Clearing Accounts	-	-
Other Deposits from BFIs	-	-
Total	2,145,425,549	1,964,340,534

4.18 Due to Nepal Rastra Bank

NPR

Particulars	2077-78	2076-77
Refinance from NRB	105,972,333	-
Standing Liquidity Facility	-	-
Lender of Last Resort facility from NRB	-	-
Securities sold under repurchase agreements	-	-
Other Payable to NRB	133,986,524	10,907,294
Total	239,958,857	10,907,294

4.19 Derivative Financial instruments

NPR

Particulars	2077-78	2076-77
Held for Trading		
Interest Rate Swap	-	-
Currency Swap	-	-
Forward Exchange Contracts		
Others		
Held for Risk Management		
Interest Rate Swap		
Currency Swap		
Forward Exchange Contracts.		
Others	-	-
Total	-	-

चौधौं वार्षिक प्रतिवेदन २०७७/२०७५ ______ मञ्जुश्री फाईनान्स लिमिटेड 💢



4.20 Deposits from customers

NPR

Particulars	2077-78	2076-77
Institutions Customers:	1,508,596,832	1,512,592,226
Term deposits	833,953,000	815,331,000
Call deposits	674,643,832	697,261,226
Current deposits	-	-
Other	-	-
Individual Customers:	7,403,172,932	4,335,790,581
Term deposits	5,083,036,314	3,140,378,437
Saving deposits	2,285,176,314	1,172,368,655
Current deposits	-	-
Other	34,960,305	23,043,489
Total	8,911,769,765	5,848,382,807

4.20.1 Currency wise analysis of deposit from customers

NPR

Particulars	2077-78	2076-77
Nepalese Rupee	8,911,769,765	5,848,382,807
Indian Rupee	-	-
United State dollar	-	-
Great Britain pound	-	-
Euro	-	-
Japenese yen	-	-
Chinese Yuan	-	-
Other	-	-
Total	8,911,769,765	5,848,382,807

4.21 Borrowings

NPR

Particulars	2077-78	2076-77
Domestic Borrowing		
Nepal Government		
Other Institutions	-	-
Other		
Sub total	-	-
Foreign Borrowing		
Foreign Bank and Financial Institutions		
Multilateral Development Banks		
Other institutions		
Sub total	-	-
Total	-	-



4.22 Provisions

Particulars	2077-78	2076-77
Provisions for redundancy		-
Provision for restructuring	-	-
Pending legal issues and tax litigation	-	-
Onerous contracts	-	-
Other	-	-
Total	-	-

4.22.1 Movement in Provisions

NPR

Particulars	2077-78	2076-77
Balance at Shrawan 1	-	-
Provisions made during the year		
Provisions used during the year		
Provisions reversed during the year		
Unwind of discount		
Balance at Ashad end	-	-

4.23 Other Liabilities

NPR

Particulars	2077-78	2076-77
Liabilities for emloyees defined benefit obligations	14,475,503	8,245,182
Liabilities for emloyees defined contribution obligations	-	-
Liabilities for leave	6,495,098	5,166,603
Short term employee benefits	2,434,407	162,766
Bills payable	-	-
Creditors and accruals	6,835,706	12,578,053
Interest payable on deposits	4,523,615	3,450,650
Interest payable on borrowing	19,937,246	-
Liabilities on defered grant income	-	-
Unpaid Dividend	-	-
Liabilities under Finance Lease	-	-
Employee bonus payable	79,357,641	43,871,981
Other Liabilities	11,499,994	15,613,550
Audit Fee Payable	334,500	334,500
TDS Payable	10,952,327	9,630,743
Others	213,167	5,648,306
Total	145,559,210	89,088,784



4.23.1. Defined Benefit Obligation

The amounts recognised in the statements of financials positions are as follows:

NPR

		141.14
Particulars	2077-78	2076-77
Present value of unfunded obligations	-	-
Present value of funded obligations	-	-
Total present value of obligations	-	-
Fair value of plan assets	-	-
Present value of net obligations	-	-
Recognised liability for defined benefit obligations	-	-

4.23.2: Plan Assets

Plan assets comprise

NPR

Particulars	2077-78	2076-77
Equity securities	-	-
Government bonds	-	-
Bank deposit	-	-
Other	-	-
Total	-	-

4.23.3: Movement in the present value of defined benefit obligations

NPR

Particulars	2077-78	2076-77
Defined benefit obligations at Shrawan 1	-	-
Actuarial losses	-	-
Benefits paid by the plan	-	-
Current service costs; Past Service Cost and interest	-	-
Defined benefit obligations at Ashad end	_	-

4.23.4: Movement in the fair value of plan assets

NPR

Particulars	2077-78	2076-77
Fair value of plan assets at Shrawan 1	-	-
Contributions paid into the plan	-	-
Benefits paid during the year	-	-
Actuarial (losses) gains	-	-
Expected return on plan assets	-	-
Fair value of plan assets at Ashad end	-	-

4.23.5: Amount recognised in profit or loss

NPR

		141.13
Particulars	2077-78	2076-77
Current service costs	-	-
Past service costs-(non Vested)	-	-
Past service costs (Vested)	-	-
Interest on obligation	-	-
Expected return on plan assets	-	-
Total	-	-

६ मञ्जुश्री फाईनान्स लिमिटेड <u></u>चौधौं वार्षिक प्रतिवेदन २०७७/२०७८



4.23.6: Amount recognised in other comprehensive income

NPR

Particulars	2077-78	2076-77
Acturial (gain)/loss	-	-
Total	-	-

4.23.7: Actuarial assumptions

NPR

Particulars	2077-78	2076-77
Discount rate		
Expected return on plan asset		
Future salary increase		
Withdrawal rate		

4.24 Debt secutities issued

NPR

Particulars	2077-78	2076-77
Debt securities issued designated as at fair value through profit or loss		-
Debt securities issued at amortised cost	500,000,000	-
Total	500,000,000	-

4.25 Subordinate Liabilities

NPR

Particulars	2077-78	2076-77
Redeemable preference shares	-	-
Irredemable cumulative preference shares (liabilities component)		
Other		
Total	-	-

4.26 Share Capital

NPR

Particulars	2077-78	2076-77
Ordinary Shares	965,394,892	818,131,264
Convertible Preference Shares (Equity component)	-	-
Irredemable Preference Shares (Equity component)	-	-
Perpetual debt (Equity component only)	-	-
Calls in Advance in Ordinary Shares	-	-
Total	965,394,892	818,131,264

4.26.1 Share capital detail

NPR

Particulars	2077-78	2076-77
Authorised capital		
100,000,000 Ordinary Share of Rs. 100 each	1,000,000,000	1,000,000,000
Issued Capital		
8,181,312.64 Ordinary Share of Rs. 100 each (FY 76/77)		818,131,264
9,653,948.92 Ordinary Share of Rs. 100 each (FY 77/78)	965,394,892	
Suscribed and paid up capital		
8,181,312.64 Ordinary Share of Rs. 100 each (FY 2076/77		818,131,264
9,653,948.92 Ordinary Share of Rs. 100 each (FY 77/78)	965,394,892	
Total	965,394,892	818,131,264

चौधौं वार्षिक प्रतिवेदन २०७७/२०७५ ______ मञ्जुश्री फाईनान्स लिमिटेड 💢



4.26.2 Ordinary Share Ownership

NPR

Particulars	2077-78		2076-77	
Particulars	% of holding	Amount	% of holding	Amount
Domestic ownership	100.00%	965,394,892	100.00%	818,131,264
Nepal Government				
"A" Class licenced institutions				
Other Licenced institutions				
Other institutions & individuals	5.62%	54,255,193	2.13%	17,426,196
Public	94.38%	911,139,699	97.87%	800,705,068
Other	-	-	-	-
Foreign Ownership				
Total	100.00%	965,394,892	100.00%	818,131,264

4.27 Reserves NPR

Particulars	2077-78	2076-77
Statutory general reserve	241,188,711	122,861,784
Exchange equilisation reserve		
Corporate social responsibility reserve	9,666,138	4,693,822
Capital redemption reserve		
Regulatory reserve	88,732,509	71,164,023
Investment adjustment reserve	-	-
Capital reserve		
Assets revaluation reserve	-	-
Fair value reserve	-	94,403,015
Dividend Equalisation Reserve		
Actuarial gain/(Loss) Reserve	-	-
Special reserve		
Other reserve	-	-
Total	339,587,359	293,122,644

4.28 Contingent liabilities and commitments

NPR

Particulars	2077-78	2076-77
Contingent liabilities	300,000	300,000
Undrawn and undisbursed facilities	-	-
Capital commitment	-	-
Lease Commitment	-	-
Litigation	-	-
Total	300,000	300,000

५५ मञ्जुश्री फाईनान्स लिमिटेड _______चौधौं वार्षिक प्रतिवेदन २०७७/२०७८



4.28.1: Contingent Liabilities

NPR

Particulars	2077-78	2076-77
Acceptance and documentary credit	-	-
Bills for collection	-	-
Forward exchange contracts	-	-
Guarantees	-	-
Underwriting commitment	-	-
Other commitments	300,000	300,000
Total	300,000	300,000

4.28.2: Undrawn and undisbursed facilities

NPR

Particulars	2077-78	2076-77
Undisbursed amount of loans	-	-
Undrawn limits of overdrafts	-	-
Undrawn limits of credit cards	-	-
Undrawn limits of letter of credit	-	-
Undrawn limits of guarantee	-	-
Total	-	-

4.28.3: Capital commitmentsCapital expenditure approved by relevant authority of the bank but provision has not been made in financial statements **NPR**

Particulars	2077-78	2076-77
Capital commitments in relation to Property and Equipment		
Approved and contracted for	-	-
Approved but not contracted for	-	-
Sub total	-	
Capital commitments in relation to Intangible assets		
Approved and contracted for	-	-
Approved but not contracted for	-	-
Sub total	-	-
Total	-	-

चौघौं वार्षिक प्रतिवेदन २०७७/२०७५ 🗕 मञ्जुश्री फाईनान्स लिमिटेड



4.28.4: Lease commitments

NPR

Particulars	2077-78	2076-77
Operating lease commitments		
"Future minimum lease payments under non cancellable operating lease, where the bank is lessee"		
Not later than 1 year	-	-
Later than 1 year but not later than 5 years	-	-
Later than 5 years	-	-
Sub total	-	-
Finance lease commitments		
Future minimum lease payments under non cancellable operating lease, where the bank is lessee		
Not later than 1 year	-	-
Later than 1 year but not later than 5 years	-	-
Later than 5 years	-	-
Sub total	-	-
Grand total	-	-

4.28.5: Litigation

Contingent Tax Liabilities

4.29 Interest Income

.29 Interest Income		NPF
Particulars Particulars	2077-78	2076-77
Cash and cash equivalent	10,916,278	59,274,859
Due from Nepal Rastra Bank	-	-
Placement with bank and financial institutions		
Loan and advances to bank and financial institutions	106,744,926	139,260,113
Loans and advances to customers	789,522,382	835,529,533
Investment securities	23,104,593	48,163,400
Loan and advances to staff	19,279,097	36,919,567
Other Interest Income		
Less: Interest Refund to Customer	-	(5,643,320)
Total interest income	949,567,276	1,113,504,152

4.30 Interest Expense

NPR

Particulars	2077-78	2076-77
Due to bank and financial institutions	37,058,637	-
Due to Nepal Rastra Bank	4,423,577	-
Deposits from customers	602,060,620	703,166,661
Borrowing	5,193,735	16,594,664
Debt securities issued	19,723,562	-
Subordinated liabilities	-	-
Other Charges	-	-
Total Interest expense	668,460,131	719,761,325



4.31 Fees and commission income

NPR

Particulars	2077-78	2076-77
Loan administration fees	-	-
Service fees	35,565,623	23,546,400
Consortium fees		
Commitment fees		
DD/TT/Swift fees	-	-
Credit card/ATM issuance and renewal fees	-	-
Renewal fees		
Prepayment and swap fees	-	-
Investment banking fees		
Asset management fees		
Brokerage fees		
Remittance fees	-	-
Commission on letter of credit	-	-
Commission on guarantee contracts issued	-	-
Commission on share underwriting/issue		
Locker rental	-	-
Other fees and commision income	10,021,247	9,710,532
Total Fees and Commission Income	45,586,870	33,256,931

4.32 Fees and commission Expense

NPR

Particulars	2077-78	2076-77
ATM management fees	-	-
VISA/Master card fees	-	-
Guarantee commission	-	-
Brokerage	-	-
DD/TT/Swift fees.	-	-
Remittance fees and commission	-	-
Other fees and commission expense	-	-
Total Fees and Commission Expense	-	-

4.33 Net Trading Income

NPR

Particulars	2077-78	2076-77
Changes in fair value of trading assets	-	-
Gain/loss on disposal of trading assets	-	-
Interest income on trading assets	-	-
Dividend income on trading assets	-	-
Gain/loss foreign exchange transation	-	-
Other	-	-
Net Trading Income	-	-

चौधौं वार्षिक प्रतिवेदन २०७७/२०७५ _______ मञ्जुश्री फाईनान्स लिमिटेड



4.34 Other Operating Income

NPR

Particulars	2077-78	2076-77
Foreign exchange revauation gain	-	-
Gain/loss on sale of investment securities	625,343,472	201,030,855
Fair value gain/loss on investment properties		
Dividend on equity instruments	3,672,139	3,207,401
Gain/loss on sale of property and equipment	(54,453)	36,792
Gain/loss on sale of investment property	3,227,328	-
Operating lease income	-	-
Gain/loss on sale of gold and silver	-	-
Other Operating Income	-	-
Total	632,188,486	204,275,048

4.35 Impairment charge/(reversal) for loan and other losses

NPR

Particulars	2077-78	2076-77
Impairment charge/(reversal) on loan and advances to BFIs	13,025,000	2,200,000
Impairment charge/(reversal) on loan and advances to customers	(19,014,022)	8,058,317
Impairment charge/(reversal) on financial Investment		-
Impairment charge/(reversal) on placement with BFIs		
Impairment charge/(reversal) on property and equipment		
Impairment charge/(reversal) on goodwill and intangible assets		
Impairment charge/(reversal) on investment properties		
Impairment charge/(reversal) on Other Assets	-	-
Total	(5,989,022)	10,258,317

4.36 Personnel Expenses

NPR

Particulars	2077-78	2076-77
Salary	49,019,182	43,279,964
Allowances	16,678,874	25,365,330
Gratuity Expense	2,009,374	4,992,367
Provident Fund	3,865,702	3,733,098
Uniform	-	-
Training & development expense	910,733	1,823,091
Leave encashment	2,963,186	3,291,917
Medical	3,810,125	3,450,536
Insurance	-	-
Employees incentive	-	-
Cash-settled share-based payments	-	-
Pension expense	-	-
Finance expense under NFRS	3,548,424	28,912,108
Other expenses related to staff	10,239,789	2,592,505
Subtotal	93,045,390	117,440,915
Employees bonus	78,998,384	43,512,723
Grand Total	172,043,774	160,953,639



4.37 Other Operating Expenses

NPR

Particulars	2077-78	2076-77
Directors' fee	1,912,500	645,270
Directors' expense	98,877	110,571
Auditors' remuneration	339,000	339,000
Other audit related expense	34,425	31,077
Professional and legal expense	-	-
Office administration expense (4.37 A)	50,281,048	48,284,595
Operating Lease expense	13,555,823	13,489,911
Operating expense of investment properties	-	-
Corporate social responsibility expense	-	-
Onerous lease provisions	-	-
Other Expenses	-	-
Total	66,221,672	62,900,423

4.37A Office Administration Expenses

NPR

Particulars	2077-78	2076-77
Water & Electricity	3,463,786	3,529,207
Repair & Maintenance		
(a) Building		
(b) Vehicle	486,877	477,727
(c) Computer & accessories		
(d) Office Equipment & Furniture	110,848	
(e) Others	-	2,126,828
Insurance	1,740,822	1,395,431
Postage, Telex, Telephone, Fax	3,754,145	3,511,754
Printing & Stationery	2,193,242	4,057,510
Newspapers & Books & Journals	35,030	49,410
Advertisements	3,695,589	10,975,764
Donation		
Security Expenses	8,087,071	8,503,594
Deposit & Loan Guarantee Premium	1,489,742	1,117,307
Travel Allowance & Expenses	545,951	2,062,273
Entertainment	11,000	151,930
Annual/Special General Meeting Expenses	270,418	438,546
Other		
Fuel Expenses	1,421,493	1,332,119
Debenture Issue Expenses	2,850,981	-
Share Issue Expenses	-	268,774
Annual Fee	2,687,121	1,607,474
Office Expenses	16,534,038	5,354,527
Technical Service Fees	565,000	633,500
Miscelleneous Expenses	337,894	690,919
Total	50,281,048	48,284,595

चौधौं वार्षिक प्रतिवेदन २०७७/२०७८ _______ मञ्जुश्री फाईनान्स लिमिटेड 👯



4.38 Depreciation and Amortisation

NPR

Particulars	2077-78	2076-77
Depreciation on property and equipment	17,807,800	17,915,408
Depreciation on investment property	-	-
Amortisation of intangible assets	672,426	470,534
Total	18,480,226	18,385,942

4.39 Non Operating Income

NPR

Particulars	2077-78	2076-77
Recovery of Loan written off	-	-
Other Income	-	-
Total	-	-

4.40 Non Operating expense

NPR

Particulars	2077-78	2076-77
Loan written off	-	-
Redundancy provision	-	-
Expense of restructuring		
Other expense.		
Total		-

4.41 Income Tax Expenses

NPR

	2077-78	2076-77
Current Tax Expenses	215,640,466	116,857,983
Current Year	215,640,466	116,857,983
Adjustment for Prior Years	-	-
Deferred tax Expenses	(4,746,235)	(1,325,362)
Origination and Reversal of Temporary Differences	(4,746,235)	(1,325,362)
Change in tax Rate		
Recognition of Previously unrecognized Tax Losses	-	-
Total Income tax expense	210,894,232	115,532,621

4.41.1: Reconciliation of Tax Expenses and Accounting Profit

NPR

		11111
Particulars	2077-78	2076-77
Profit Before Tax	708,125,850	378,776,485
Tax Amount at the Rate of 30%	212,437,755	113,632,946
Add: Tax Effect of the expenses that are not deductible for tax purpose	3,202,711	3,225,037
Less: Tax Effect on Exempt Income		
Add/Less: Tax Effect on other Items	-	-
Total Income Tax Expenses	215,640,466	116,857,983
Effective Tax Rate	30.45%	30.85%

मञ्जुश्री फाईनान्स लिमिटेड ______चौधौं वार्षिक प्रतिवेदन २०७७/२०७८



Manjushree Finance Limited

Statement of Distributable Profit or Loss

As on 31st Ashad 2078 (As per NRB Regulation)

NPR

Particulars	31st Ashad 2078	31st Ashad 2077
Opening Retained Earning	193,242,499	92,438,159
Net profit or (loss) as per statement of profit or loss	497,231,619	263,243,864
Appropriations:		
a. General reserve	(99,446,324)	(52,648,773)
b. Foreign exchange fluctuation fund	-	-
c. Capital redemption reserve	-	-
d. Corporate social responsibility fund	(4,972,316)	(2,632,439)
e. Employees' training fund	-	-
f. Dividend Distribution of Previous Year	(192,260,847)	(92,208,392)
g. Share Issue Expenses directly charged to equity	-	-
f. Transferred from Fair Value Reserve	75,522,412	
Profit or (loss) before regulatory adjustment	469,317,043	208,192,419
Regulatory adjustment :		
a. Interest receivable (-)/previous accrued interest received (+)	(11,349,832)	(19,905,235)
b. Short loan loss provision in accounts (-)/reversal (+)	-	-
c. Short provision for possible losses on investment (-)/reversal (+)	-	-
d. Short loan loss provision on Non Banking Assets (-)/reversal (+)	5,148,783	-
e. Deferred tax assets recognised (-)/ reversal (+)	(11,367,438)	4,955,315
f. Goodwill recognised (-)/ impairment of Goodwill (+)		
g. Bargain purchase gain recognised (-)/reversal (+)		
h. Acturial loss recognised (-)/reversal (+)	-	-
i. Acturial loss recognised (-)/reversal (+)		
j. Acturial loss recognised (-)/reversal (+)		
k. Other (+/-)	-	-
Distributable profit or (loss)	451,748,556	193,242,499

चौधौं वार्षिक प्रतिवेदन २०७७/२०७८ ______ मञ्जुश्री फाईनान्स लिमिटेड ६४



Manjushree Finance Limited Disclosures & Additional Information Ashad End 2078

1.1 Risk Management

In compliance with Nepal Rastra Bank Directive on 6 "Corporate Governance", the Board of Finance Company has established a Risk Management Committee with clear terms of reference. As at the date of this report, the Finance Company's Risk Management Committee comprised of the following:

S.N.	Members of Risk Management Committee	Designation
1	Mr. Dil Man Singh Chand (Director)	Co-ordinator
3	Mr. Chinta Mani Gautam (Director)	Member
4	Mr. Arun Neupane (Director)	Member
5	Mrs. Sharmila Kayastha	Member
6	Mrs. Sangita Dangol	Member Secretary

The Committee meets eleven times during the fiscal year. The committee oversees and reviews the fundamental prudential risks including operational, credit, market, reputational, capital and liquidity risk etc.

The responsibilities of Risk Management Committee are as follows:

- a. Formulate policies and guidelines for identification, measurement, monitoring and control all major risk categories.
- b. Ensuring the Finance Company has clear, comprehensive and well documented policies and procedure.
- c. Defining the Finance Company's overall risk tolerance in relation to credit risk.
- d. Ensuring that Finance Company's significant risks exposure is maintained at prudent levels and consistent with the available capital.

Apart from Board Level Risk Management Committee the other committees and groups as mentioned below supports for Overall Risk Management.

i) Risk Governance

Risk management committee of the Finance Company has formed to review the credit risk, market risk and liquidity risk of the Finance. Apart from this the Finance Company has formed the Assets Liability Committee (ALCO) to monitor Liquidity risk as well as market risk and Anti-Money Laundering Prevention committee (AML) in order to monitor the operational risk. The committee and subcommittee has effectively discharged their duties & responsibility. Risk management committee analyse the Stress testing of the Finance Company as required by Nepal Rastra Bank and its impact and corrective action to mitigate the risk.

Through its risk management framework, the Finance Company seeks to efficiently manage credit, market and liquidity risks which arise directly through the Finance Company's commercial activities as well as operational, regulatory and reputational risks which arise as a normal consequence of any business undertaking. As part of this framework, the Finance Company uses a set of principles that describe its risk management culture. The Finance has developed Risk Management Policy to manage Credit risk, Market risk and liquidity risk.

The major risk areas and mitigation mechanism is as given below;

1) Credit Risk

Credit risk is the potential for loss due to failure of counterparty to meet its obligations to pay the Finance Company in accordance with agreed terms.

A standardized loan application forms has been in use for facilitating collection and analysis of all the relevant data for evaluating credit worthiness and proper evaluation of the credit risk of the prospective borrower. The factors considered in evaluating loan applications normally included prospects of the business, management of the firm/company, financial analysis- income statement, balance sheet, cash flow statement, key financial indicators, key risk and mitigates. Further, inspection and supervision are also conducted before approval of the loan for pre-analysis and after the disbursement of loan as well for monitoring the utilization of loan.



2) Operational Risk

Operational risk is the prospect of loss of resulting from inadequate or failed procedures, systems or policies, employee errors, system failures, fraud or other criminal activity, any event that disrupts business processes.

For the control of operational risk of institution, it has Financial Administration Policy, Employee Bylaws, Operational manual, AML, KYC & CFT policy, and Guidelines for AML, KYC & CFT, Suspicious Transaction identification Procedure, Politically exposed person identification procedure, which guides the day to day operation.

Each risk control owner is responsible for identifying risks that are material and for maintaining an effective control environment across the organization. Risk control owners have responsibility for the control of operational risk arising from the management of the following activities: External Rules & Regulations, Liability, Legal Enforceability, Damage or Loss of Physical Assets, Safety & Security, Internal Fraud or Dishonesty, External Fraud, Information Security, Processing Failure, and Model. Operational risks can arise from all business lines and from all activities carried out by the Finance Company.

3) Market Risk

Risks arising out of adverse movements in interest rates and equity prices are covered under Market Risk Management. Market Risk is the potential for loss of earnings or economic value due to adverse changes in financial market rates or prices. Institution exposure to market risk arises principally from customer driven transactions.

4) Liquidity Risk

Liquidity risk is the potential that the Finance Company either does not have sufficient liquid financial resources available to meet all its obligations as they fall due, or can only access these financial resources at excessive cost.

5) Reputational Risk

Reputational risk is a risk of loss resulting from damages to reputation of institution, in lost revenue; increased operating, capital or regulatory costs; or destruction of shareholder value.

Reputational risk is managed by the management committee which are responsible for protecting the institution's reputation locally and has the responsibility to ensure that the Finance Company does not undertake any activities that may cause material damage to the reputation of institution.

6) Employee Benefit Risk

Employee benefit risk is the potential risk of loss due to having to meet shortfall in the Finance Company's defined benefits gratuity and leave encashment schemes.

The gross obligation for gratuity is calculated considering the salary at the time of retirement of the individual staff and number of years' service with the finance. The home leave can be accumulated for maximum period of 60 days for total period served by individual staff. The gross obligation for leave encashment is calculated considering the last drawn salary multiplied by no of eligible days for leave encashment.

7) Internal Control

The Board is committed to managing risks and in controlling its business and financial activities in a manner which enables it to maximize profitable business opportunities, avoid or reduce risks which can cause loss or reputational damage, ensure compliance with applicable laws and regulations and enhance resilience to external events. To achieve this, the Board has adopted policies and procedures of risk identification, risk evaluation, risk mitigation and control/monitoring.

The effectiveness of the Company's internal control system is reviewed regularly by the Board, its Committees, Management and Internal Audit. The Audit Committee has reviewed the effectiveness of the Finance Company's system of internal control during the year and provided feedback to the Board as appropriate. The Internal Audit monitors compliance with policies/standards and the effectiveness of internal control structures across the Company through its program of business/unit audits. Internal Audit reports are quarterly forwarded

चौधौं वार्षिक प्रतिवेदन २०७७/२०७८ ______ मञ्जुश्री फाईनान्स लिमिटेड ६५



to the Audit Committee. The findings of all audits are reported to the Chief Executive Officer and Business Heads for initiating immediate corrective measures.

8) Any Other Risk

Compliance Risk

Compliance risk is the risk of legal or regulatory sanctions, material financial loss, or loss to reputation due to failure to comply with laws, rules and standards.

MFL is committed to follow best practices and market standards in the areas of accountability, transparency and business ethics. The Finance Company aims at a zero tolerance of misconduct and corruption.

Strategic Risk

Strategic risk is the risk in achieving Finance Company's strategic objectives, both from internal and external events and scenarios which prevent from achieving strategic objectives.

Interest Rate Risk

Interest rate risk arises when there is a mismatch between positions, which are subject to interest rate adjustment within a specified period.

AML/CFT Risk

AML/CFT risk is related with providing financial services to money launders and terrorists for channelling of money derived from crime or aimed at funding terrorism.

The strictness of the provisions made in laws and directives reflect the seriousness of this issue; non-compliance of which may cause significant reputational risk as well as may result in adverse consequences

A separate AML, KYC & CFT Unit is established which looks after the effective implementation and compliance of AML, KYC & CFT related prevailing Acts, Rules and Directives.

मञ्जुश्री फाईनान्स लिमिटेड ______चौधौं वार्षिक प्रतिवेदन २०७७/२०७८



Hierachy of fair value measurement of financial assets at fair value

		2077-78			2076-2077	
Particulars	Level 1	Level 2	Level 3	Level 1	Level 2	Level 3
Fair Value through profit or loss						
Fair Value through OCI						
Equity investments	1		•	430,205,439		1
Fair Value of Financial Assets - Held at Amortised Cos	rtised Cost					
Cash in hand	118,018,292			111,736,025		
Balances with B/FIs			80,584,242			932,794,928
Money at call and short notice			1			1
Interbank placement			•			'
Balance at NRB			327,399,435			421,524,875
Derivative financial instrument			•			
Loans & Advances			8,266,854,226			7,169,260,636
Government bonds			4,716,337,836			304,926,822
Government treasury bills			ı			-
Equity investments			-			
Other assets			311,420,151			15,071,398
Fair Value of Financial Liabilities- Held at Amortised C	nortised Cost					
Deposits from customers			8,911,769,765			5,848,382,807
Due to Banks			239,958,857			10,907,294
Debt Securities			500,000,000			'
Employee related liabilities			102,762,649			57,446,532
Bills payable			ı			-
Creditors and accruals			6,835,706			12,578,053
Interest payable on deposit			4,523,615			3,450,650
Interest payable on borrowing			19,937,246			•
Unpaid Dividend			-			-
Other liabilities			11,499,994			15,613,550

चौधौं वार्षिक प्रतिवेदन २०७७/२०७६ _________ मञ्जुश्री फाईनान्स लिमिटेड ६९



5.2 Capital Management

i. Qualitative disclosures

The Finance Company has maintained the capital adequacy as per Capital adequacy framework, 2007 (Updated July 2008) as required by Nepal Rastra Bank. The main objective of this framework is to develop a safe and sound financial system by way of sufficient amount of qualitative capital and risk management practices. The total equity of the Finance Company comprises of paid up capital, statutory reserves and other reserves. The Finance Company have subordinated term debt. Core Capital fund and Total Capital Fund as per Basel II is 21.63% and 29.44% as on Asadh End 2078.

Assessment of capital adequacy of Finance Company is done on regular basis taking into considerations the exposure of bank. Also, the analysis of possible impact on capital adequacy is being done on regular basis taking into consideration the future impacts on assumptive basis. Capital adequacy of Finance Company and impact in capital due to future change in nature and size of business is discussed in Risk Management Committee and is summarized in board. Regular monitoring of nature of business is being done so that unexpected negative impact could not take place in capital adequacy of Finance Company. Reporting to regulatory body is being done as prescribed by compliance department.

The internal capital adequacy assessment process (ICAAP) is a comprehensive process which requires board and senior management oversight, monitoring, reporting and internal control reviews at regular intervals to ensure the alignment of regulatory capital requirement with the true risk profile of the Finance Company and thus ensure long-term safety and soundness of the Finance Company. The key components of an effective ICAAP are discussed below.

a. Board and senior management oversight

Board and senior management oversight management is responsible for understanding the nature and level of risk being taken by the Finance Company and how this risk relates to adequate capital levels. It is also responsible for ensuring that the formality and sophistication of the risk management processes is commensurate with the complexity of its operations. A sound risk management process, thus, is the foundation for an effective assessment of the adequacy of a Finance Company's capital position.

The board of directors of the Finance Company is responsible for setting the Finance Company's tolerance for risks. The board also ensures that management establishes a mechanism for assessing various risks; develops a system to relate these risks to the Finance Company's capital level and sets up a method for monitoring compliance with internal policies. It is equally important that the board instills strong internal controls and thereby an effective control environment through adoption of written policies and procedures and ensures that the policies and procedures are effectively communicated throughout the Finance Company.

b. Sound Capital Assessment

Another crucial component of an effective ICAAP is the assessment of capital. In order to be able to make a sound capital assessment the Finance Company should, at minimum, have the following:

- Policies and procedures designed to ensure that the Finance Company identifies, measures, and reports all material risks;
- A process that relates capital to the level of risk;
- A process that states capital adequacy goals with respect to risk, taking account of the Finance Company's strategic focus and business plan; and
- A process of internal control, reviews and audit to ensure the integrity of the overall management process.

c. Comprehensive assessment of risk

All material risks faced by the Finance Company should be addressed in the capital assessment process. Nepal Rastra Bank recognizes that not all risks can be measured precisely. However, Finance Company should develop a process to estimate risks with reasonable certainties. In order to make a comprehensive assessment of risks, the process should, at minimum, address the following forms of risk.

- 1. Credit Risk
- 2. Credit Concentration Risk
- 3. Operational Risk
- 4. Market Risk
- Liquidity Risk



d. Monitoring and reporting

The Finance Company has established an adequate system for monitoring and reporting risk exposures and assessing how the Finance Company's changing risk profile affects the need for capital. The Finance Company's senior management or board of directors, on a regular basis, receives reports on the Finance Company's risk profile and capital needs. These reports allow senior management to:

- > Evaluate the level and trend of material risks and their effect on capital levels;
- > Evaluate the sensitivity and reasonableness of key assumptions used in the capital assessment measurement system;
- Determine that the Finance Company holds sufficient capital against the various risks and is in compliance with established capital adequacy goals; and
- Assess its future capital requirements based on the Finance Company's reported risk profile and make necessary adjustments to the Finance Company's strategic plan accordingly.

e. Internal Control Review

The Finance Company's internal control structure is essential to a sound capital assessment process. Effective control of the capital assessment process includes an independent review and, where appropriate, the involvement of internal or external audits. The Finance Company's board of directors has a responsibility to ensure that management establishes a system for assessing the various risks, develops a system to relate risk to the Finance Company's capital level, and establishes a method for monitoring compliance with internal policies. The board should regularly verify whether its system of internal controls is adequate to ensure well-ordered and prudent conduct of business. The bank should conduct periodic reviews of its risk management process to ensure its integrity, accuracy, and reasonableness. Key areas that should be reviewed include:

- Appropriateness of the Finance Company's capital assessment process given the nature, scope and complexity of its activities;
- Identification of large exposures and risk concentrations;
- > Accuracy and completeness of data inputs into the Finance Company's assessment process;
- > Reasonableness and validity of scenarios used in the assessment process; and
- Stress testing and analysis of assumptions and inputs.

5.2.2 Quantitative Disclosures

1. Capital Structure & Capital Adequacy

Tier I Capital & Breakdown of Its Components

Particulars	Amount (Rs)
Paid up Equity Share Capital	965,394,892
Irredeemable Non-cumulative preference shares	-
Share Premium	-
Proposed Bonus Equity Shares	-
Statutory General Reserves	241,188,711
Retained Earnings	451,748,556
Un-audited current year cumulative profit/(loss)	-
Capital Redemption Reserve	-
Capital Adjustment Reserve	-
Dividend Equalization Reserves	-
Other Free Reserve	-
Less: Goodwill	-
Less: Deferred Tax Assets	11,367,438
Less: Fictitious Assets	-

चौधौं वार्षिक प्रतिवेदन २०७७/२०७८ ______ मञ्जुश्री फाईनान्स लिमिटेड



Less: Investment in equity in licensed Financial Institutions	-
Less: Investment in equity of institutions with financial interests	-
Less: Investment in equity of institutions in excess of limits	-
Less: Investments arising out of underwriting commitments	-
Less: Reciprocal crossholdings	-
Less: Purchase of land & building in excess of limit and unutilized	-
Less: Other Deductions	-
Total Tier I Capital	1,646,964,721

• Tier II Capital & Breakdown of Its Components

Particulars	Amount (Rs)
Cumulative and/or Redeemable Preference Share	-
Subordinated Term Debt	500,000,000
Hybrid Capital Instruments	-
General loan loss provision (limited to 1.25% of total RWE) actual NPR 145,418,500	95,191,873
Exchange Equalization Reserve	-
Investment Adjustment Reserve	-
Asset Revaluation Reserve	-
Other Reserves	-
Total Tier II Capital	595,191,873

Total Qualifying Capital

Particulars	Amount
Core Capital (Tier I)	1,646,964,721
Supplementary Capital (Tier II)	595,191,873
Total Capital Fund	2,242,156,594

Capital Adequacy Ratio

Tier I and Total Capital Fund of the Finance Company as per Base II as on Ashad 2078 is 21.63% and 29.44% of Risk Weighted Exposures.

2. Risk Exposure

• Risk Weighted Exposure For Credit Risk, Market Risk & Operational Risk

Risk Weighted Exposures	Current Period
Risk Weighted Exposure for Credit Risk	7,109,599,284
Risk Weighted Exposure for Operational Risk	505,750,526
Risk Weighted Exposure for Market Risk	-
Total Risk Weighted Exposures	7,615,349,810

5.2.3 Compliance With External Requirement

The Finance Company, at all times, has complied the externally imposed capital requirement.

मञ्जुश्री फाईनान्स लिमिटेड ______चौधौं वार्षिक प्रतिवेदन २०७७/२०७८



5.3 Classification of Financial assets & financial liabilities

NPR

Financial Assets	Amortized Cost	Fair value through other comprehensive income	Fair value through profit or loss	Total
Cash in hand	118,018,292			118,018,292
Balances with B/FIs	80,584,242			80,584,242
Money at call and short notice	-			-
Interbank placement	-			-
Balance at NRB	327,399,435			327,399,435
Derivative financial instrument				-
Loans & Advances	8,266,854,226			8,266,854,226
Government bonds	4,716,337,836			4,716,337,836
Government treasury bills	-			-
Equity investments		-		-
Other assets	311,420,151			311,420,151
Total Financial Assets	13,820,614,181		-	13,820,614,181

NPR

Financial Liabilities	Amortized Coat	Fair value through profit or loss (FVTPL)		Fair value through profit or loss (FVTPL)	
Financial Liabilities	Amortized Cost	Held for trading	Designated at FVTPL	Total	
Deposits from customers	8,911,769,765			8,911,769,765	
Due to Banks & Financial Institutions	2,145,425,549			2,145,425,549	
Due to Nepal Rastra Banks	239,958,857			239,958,857	
Debt Securities	500,000,000			500,000,000	
Employee related liabilities	102,762,649			102,762,649	
Bills payable	-			-	
Creditors and accruals	6,835,706			6,835,706	
Interest payable on deposit	4,523,615			4,523,615	
Interest payable on borrowing	19,937,246			19,937,246	
Unpaid Dividend	-			-	
Liabilities under Finance Lease	-			-	
Other liabilities	11,499,994			11,499,994	
Total Financial Liabilities	11,942,713,381	-	-	11,942,713,381	

चौधौं वार्षिक प्रतिवेदन २०७७/२०७६ ______ मञ्जूश्री फाईनान्स लिमिटेड ७३



5.4 Operating Segment Information

1. General information

- a) Factors that management used to identify the entitys reportable segments
 - Based on geographical segment
- b) Description of the types of products and services from which each reportable segment derives its revenues
 - Loan & Advances to customer and other anciliary services

2. Information about profit or loss, assets and liabilities

NPR

	Particulars	Province no 1	Province no 2	Bagmati	Lumbini	Sudur Paschim	Gandaki	Total
а	Revenues from external customers	151,224,386.96	47,720,905.80	577,854,732.13	124,763,553.42	65,244,270.13	28,346,297.23	995,154,145.66
b	Intersegment revenues		-					-
С	Net Revenue	151,224,386.96	47,720,905.80	577,854,732.13	124,763,553.42	65,244,270.13	28,346,297.23	995,154,145.66
d	Interest revenue	144,296,971.24	45,534,865.84	551,383,869.65	119,048,278.14	62,255,504.95	27,047,785.87	949,567,275.69
е	Interest expense	74,464,482.11	23,123,201.34	449,093,900.66	68,676,869.59	26,470,385.34	26,631,291.78	668,460,130.81
f	Net interest revenue	69,832,489.14	22,411,664.50	102,289,968.99	50,371,408.56	35,785,119.61	416,494.09	281,107,144.88
g	Depreciation and amortisation	2,808,269.34	886,187.47	10,730,886.48	2,316,885.98	1,211,600.11	526,396.83	18,480,226.21
h	Segment profit /(loss)	67,024,219.79	21,525,477.03	91,559,082.51	48,054,522.57	34,573,519.50	(109,902.74)	262,626,918.67
i	Entity's interest in the profit or loss of associates accounted for using equity method							-
j	Other material non-cash items:							-
	Provision for loan loss							-
k	Impairment of assets	-	-	-	-	-		-
T	Segment assets	2,081,872,481.19	656,963,090.18	7,955,197,499.29	1,717,592,074.57	898,203,347.15	390,237,165.66	13,700,065,658.04
m	Segment liabilities	1,331,718,488.02	413,533,994.38	8,031,569,325.85	1,228,213,160.64	473,394,839.28	476,272,480.76	11,954,702,288.94

3. Reconciliations of reportable segment revenues, profit or loss, assets and liabilities

NPR

(a) Revenue

Total revenues for reportable segment	995,154,146
Other revenues	-
Elimination of intersegment revenues	-
Entity's revenues	995,154,146

(b) Profit or loss

NPR

Total profit or loss for reportable segments	262,626,919
Other profit or loss	-
Elimination of intersegment profits	-
Unallocated amounts:	
Profit before income tax	262,626,919

(c) Assets

NPR

Total assets for reportable segments	13,700,065,658
Other assets	-
Unallocated amounts	
Entity's assets	13,700,065,658



(d) Liabilities NPR

Total liabilities for reportable segments	11,954,702,289
Other liabilities	-
Unallocated liabilities	
Entity's liabilities	11,954,702,289

4. Information about products and services

Revenue from each type of product and services described in point no. 1(b) above

5. Information about geographical areas

Revenue from following geographical areas

NPR

(a)	Domestic	995,154,146
	Province 1	151,224,387
	Province 2	47,720,906
	Bagmati	577,854,732
	Lumbini	124,763,553
	Sudurpaschim	65,244,270
	Gandaki	28,346,297
(b)	Foreign	-
	Total	995,154,146

6. Information about major customers

Revenue from a single external customer doesnot exceed 10 percent or more of the entitys revenue.

5.5 Share options and share based payment

The financial institution does not have any share option and share based payment.

5.6 Contingent liabilities and commitment

Pending Legal Cases

At the end of Ashad, 2078, 2 cases for recovery of loan are pending for decision at Debt Reveneue Tribunal. Likewise, the financial institution has filed administrative revew against the tax assessment done by Inland Revenue Office under Section 101 for F.Y. 2073/74, which is yet to be decided.

Contingent Liabilities:

Where the financial institution undertakes to make a payment on behalf of its customers for guarantees issued for which an obligation to make a payment has not arisen at the reporting date, those are included in these financial statements as contingent liabilities.

Commitments:

Where the financial institution has confirmed its intention to provide funds to a customer or on behalf of a customer in the form of loans, overdrafts, future guarantees, whether cancellable or not and the Bank has not made payments at the reporting date, those instruments are included in these financial statement as commitments.

Details of contingent liabilities and commitments are given in note 4.28

चौधौं वार्षिक प्रतिवेदन २०७७/२०७८ ______ मञ्जुश्री फाईनान्स लिमिटेड 😕 📜



5.7 Related parties disclosures

Following has been identified as Related Parties for the financial institution under NAS 24 Related Parties:

- a. Directors
- b. Key Management Personnel of the Bank
- c. Relatives of Directors and Key Managerial Personnel

FY 2077-78	FY 2076-77
Directors	Directors
Indira Pandit Ghimire	Damodar Prasad Gautam
Yadav Adhikari	Indira Pandit Ghimire
Ramhari Sharma	Chintamani Gautam
Rabin Raj Devkota	Dilman Singh Chand
Chintamani Gautam	Arun Neupane
Dil Man Singh Chand	
Arun Neupane	
Key Managerial Personnel	Key Managerial Personnel
Santosh Niraula	Santosh Niraula
Narayan Subedi	Narayan Subedi

Transaction during the Year

NPR

Particulars	2077-78	2076-77
Directors		
Directors Sitting Fees	1,912,500.00	645,270.00
Interest Paid to directors on deposits	286,260.69	907,407.04
Other directors' expenses (if any)	98,876.83	110,570.51
Total	2,297,637.52	1,663,247.55
Key Management Personnel		
Remuneration and Benefit Paid	15,893,390.00	14,043,041.47
Post-Retirement Benefits		
Other Long-term Benefits		
Borrowing during the year		
Interest on Borrowing		
Interest on account balances	74,255.50	55,470.17
Other transactions benefits if any		
Total	15,967,645.50	14,098,511.64

Reporting Date Balances

NPR

Particulars	2077-78	2076-77
Directors Deposits	685,016.41	7,612,443.64
KMP Deposits	1,651,311.67	198,373.70
Borrowings		
Other Receivable payables if any		
Total	2,336,328.08	7,810,817.34

मञ्जुश्री फाईनान्स लिमिटेड ______चौधौं वार्षिक प्रतिवेदन २०७७/२०७८



5.8 Merger and acquisition

The financial institution has not undertaken any mergers and acquisition during the year.

5.9 Additional disclosures of non consolidated entities

Not Applicable

5.10 Events after reporting date.

The financial institution monitors and assess events that may have potential impact to qualify as adjusting and / or non-adjusting events after the end of the reporting period. All adjusting events are adjusted in the books with additional disclosures and non-adjusting material events are discloses in the notes with possible financial impact, to the extent ascertainable. There are no material events that have occurred subsequent to 31 Ashad 2078 till the signing of this financial statement.

Other Disclosures

Corporate Social Responsibility Fund

NRB Directive 6 requires BFIs to create Corporate Social Responsibility Fund and appropriate an amount equivalent to 1% of net profit annually into this fund for covering expenditure related to CSR activities in the subsequent year. Accordingly, the institution had opening reserve of NPR 4,693,821. This year, the institution has also appropriated 1% of net profit i.e. NPR 4,972,639 and therefore total fund in this amount is NPR 9,666,137 and shown as Other Reserve in Statement of Changes in Equity.

NPR

Particulars	As at Ashadh 31, 2078	As at Ashadh 31, 2077
Opening CSR Fund	4,693,821	2,156,448
Add: 1% of profit this year	4,972,316	2,632,439
Less : CSR Expenses	-	(95,066)
Closing CSR Fund	9,666,137	4,693,821

Employee's Training Fund

No amount has been transferred to employee's training fund, as Nepal Rastra Bank has given relaxation for the year for transfer of amount to employee's training fund.

5 4 1	A (A I II A A AATA	INITY
Particulars	As at Ashadh 31, 2078	As at Ashadh 31, 2077
Opening Training Fund	-	-
Add: 3% of Last year staff expenses	-	-
Actual Staff Training Expenses	-	-
Closing Training Fund	-	-

Non Performing Assets

The Finance's non performing assets stood at 2.01% as at balance sheet date The total non performing assets as at Balance sheet date is NPR 161,850,905 and loan loss provision calculated as per NRB Directives is NPR. 285,088,673.

NPR

Particulars This Year Previous		Previous Year
Performing loan	7,879,248,286	6,668,252,294
Good	6,717,403,096	6,649,156,708
Watch List	1,161,845,190	19,095,585
Non-Performing Loan(NPL)	161,850,905	231,905,920
Sub Standard	18,663,821	2,369,431
Doubtful	16,365,733	12,994,996
Bad	126,821,351	216,541,493
Gross Loans and Advances	8,041,099,192	6,900,158,213

चौधौं वार्षिक प्रतिवेदन २०७७/२०७८ ______ मञ्जुश्री फाईनान्स लिमिटेड



Loan Loss Provision calculated as per NRB Directives

NPR

Particulars	Particulars This Year Previo	
Performing loan	145,418,500	67,446,346
Good	87,326,240	66,491,567
Watch List	58,092,259	954,779
Non-Performing Loan(NPL)	139,670,173	223,631,348
Sub Standard	4,665,955	592,358
Doubtful	8,182,867	6,497,498
Bad	126,821,351	216,541,493
Total Loan Loss Provision	285,088,673	291,077,695

Non Banking Assets

Non-Banking Assets are the assets obtained as security for loans & advances and subsequently taken over by the fiancne in the course of loan recovery. Such assets are booked at fair market value or total amount due from the borrower, whichever is lower.

۱PR

Name & Address of Borrower	Date of Assuming of Non Banking Assets	Total Non Banking Assets
Mukunda prasad Parajuli, Saapin- 4, Kavre	22/03/2073	2,267,181
New Ishwori Books & Stationery, Minbhawan-34 , Kathmandu	22/03/2073	25,905,880
Total		28,173,061

During the financial year, the financial institution has disposed off following non-banking assets.

NPR

Name of Customer	NBA	Received Amount	
Aadrit General suppliers	2,370,510	2,900,000	
Januka Publication	5,802,162	8,500,000	
Total	8,172,672	11,400,000	

Gain/Loss on sale of NBA

NPR

Name of Customer	Gain/(Loss)
Aadrit General suppliers	529,490
Januka Publication	2,697,838
Total Gain	3,227,329

Adjustment for AIR & Interest Recovered till Ashwin End

The financial institution has recognized Rs.147,312,448 out of AIR of loan other than classified as bad loan and as a result of which Rs. 40,590,290 has been deducted from interst income(i.e. the difference between closing AIR of current year and previous year).

Rs. 11,349,832 has been transferred to regulatory reserve after deducting the interest recovered till Bhadra 15, 2078 amounting to Rs.56,135,140.

मञ्जुश्री फार्डनान्स लिमिटेड _____चौघौं वार्षिक प्रतिवेदन २०७७/२०७८



Additional Disclosures:

Forbearance/relaxation

Table No. 1 **NPR**

Particulars	As of Asadh end 2078	
Particulars	No. of Customers	Amount (NRs.)
Accrued Interest Received after Asadh end 2078 till 15 Bhadra 2078	4,032	56,135,140
Additional 0.3% Loan Loss Provision created on Pass Loan Portfolio.	NA	20,152,209
Extension of moratorium period of loan provided to Industry or Project under construction.		
Restructured/Rescheduled Loan with 5% Loan Loss Provision		
Enhancement of Working Capital Loan by 20% to COVID affected borrowers	15	8,779,293.89
Enhancement of Term Loan by 10% to COVID affected borrowers	2	466,434.85
Expiry date of Additional 20% Working Capital Loan (COVID Loan) extended for up to 1 year with 5% provisioning		
Expiry Date of Additional 10% Term Loan (COVID Loan) extended for up to 1 Year with 5% provisioning		
Time Extension provided for repayment of Principal and Interest for up to two years as per clause 41 of NRB Directives 2		

Refinance Loan and Business Continuity

Table No. 2 NPR

Particulars	No. of Customers	Amount (NRs.)
Refinance Loan	62	105,972,333
Business Continuity Loan	-	

Subsidized Loan

Table No. 3 NPR

Particulars	During FY 2077/78			
	No. of Customers	Amount (NRs.)		
Subsidized Loan	-			

७९ चौघौं वार्षिक प्रतिवेदन २०७७/२०७५ -मञ्जुश्री फाईनान्स लिमिटेड



Manjushree Finance Limited Comparision of Statement of Financial Position As on 31st Ashad 2078

NPR

	As per As per Audited		ıdited			
Particulars	Notes	Unaudited 31 Ashad 2078	As per Audited 31 Ashad 2078	In Amount %		Reasons for Variance
Particulars						
Assets						
Cash and cash equivalent	4.1	198,602,534	198,602,534	-	0.00	
Due from Nepal Rastra Bank	4.2	327,399,435	327,399,435	-	0.00	
Placement with Bank and Financial Institutions	4.3	-	-	-		
Derivative financial instruments	4.4	-	-	-		
Other trading assets	4.5					
Loan and Advances to B/FIs	4.6	1,752,346,137	1,752,346,137	-	0.00	
Loans and advances to customers	4.7	6,205,034,432	6,229,419,416	(24,384,984)	-0.39	Adjustment of AIR
Investment in securities	4.8	4,702,366,650	4,716,337,836	(13,971,186)		Change in calculation of fair value
Current Tax Assets	4.9	-	-	-		
Investment in subsidiaries	4.10	-	-	-		
Investment in Associates	4.11					
Investment property	4.12	24,945,732	28,173,061	(3,227,329)	-12 94	Inter account adjustment
Property and equipment	4.13	40,865,258	34,682,241	6,183,017		Change in depreciation
Goodwill and Intangible Assets	4.14	1,235,291	1,331,374	(96,083)		Change in amortization cost
Deferred tax assets	4.15	9,541,357	11,367,438	(1,826,080)	-19.14	Change in calulation of deferred tax assets
Other assets	4.16	362,913,625	411,773,625	(48,860,000)	-13.46	<u> </u>
Total Assets	4.10	13,625,250,451	13,711,433,096	(86,182,645)	(86,182,645)	Tregrouping of other assets
Liabilities		13,023,230,431	13,711,433,090	(80, 162, 643)	(80,182,043)	
Due to Bank and Financial Institutions	4.17	2,145,425,549	2,145,425,549		0.00	
	4.17	239,958,857			0.00	
Due to Nepal Rastra Bank Derivative Financial instruments	4.10	239,930,037	239,958,857		0.00	
	_	0.044.700.705	0.044.700.705		0.00	
Deposit from customers	4.20	8,911,769,765	8,911,769,765	-	0.00	
Borrowings	4.21	- 4 040 505	- 44 000 000	- (40.700.070)		
Current Tax Liabilities	4.9	1,219,535	11,988,908	(10,769,373)		Change in taxable income
Provisions	4.22	-	-	-		
Deferred tax liabilities Other liabilities	4.15	6,621,203 87,040,945	145,559,210	6,621,203 (58,518,265)	-67.23	Calculation of Deferred Tax Net off income tax payble, bonus
	1			(50,510,205)	-07.25	payable, regrouping of other liabilities
Debt securities issued	4.24	500,000,000	500,000,000	-		
Subordinated Liabilities	4.25	-	-	-		
			-	-	-	
Total liabilities		11,892,035,854	11,954,702,289	(62,666,435)	(62,666,435)	
Equity	4.26					
Share Capital		965,394,892	965,394,892	-	0.00	
Share Premium		-	-	-		
Retained Earning		485,627,079	451,748,556	33,878,523	6.98	Due to change in net profit & transfer to regulatory adjustment
Reserves	4.27	282,192,627	339,587,359	(57,394,732)	(20.34)	Due to change in net profit and transfer to General reserve and CSR reserve
Total equity attributable to equity holders		1,733,214,598	1,756,730,807	(23,516,209)	-1.36	
Non-controlling interests		-	-	-	-	
Total equity		1,733,214,598	1,756,730,807	(23,516,209)		
Total liabilities and equity		13,625,250,451	13,711,433,096	(86,182,644)	(62,666,435)	
Contingent liabilities and commitment	4.28		-	-	-	

_चौधौं वार्षिक प्रतिवेदन २०७७/२०७८ पञ्जुश्री फाईनान्स लिमिटेड



Manjushree Finance Limited Comparision of Statement of Profit or Loss

For the year ended 31 Ashad 2078

		A		Variance		NPR
	Notes	As per Unaudited	As per Audited			Reasons for Variance
		2077-78	2077-78	In Amount	%	
Interest Income	4.29	949,567,275	949,567,276	(0)	(0.00)	
Interest Expense	4.30	(668,460,131)	(668,460,131)	-	-	
Net interest income		281,107,145	281,107,145	(0)	(0.00)	
Fees and Commission Income	4.31	45,586,870	45,586,870	-	-	
Fees and Commission Expense	4.32		-	-		
Net fee and Commission income		45,586,870	45,586,870	-		
Net interest fee and commission income		326,694,015	326,694,015	(0)	(0)	
Net Trading Income	4.33		-	-		
Other Operating Income	4.34	762,687,519	632,188,486	130,499,033		Due to change in accounting for gain on sale of fequity instruments.
Total operating income		1,089,381,534	958,882,501	130,499,033	12	
Impairment charge/(reversal) for loans and other losses	4.35	18,395,962	(5,989,022)	24,384,984	132.56	Write back of provision
Net Operating income		1,070,985,572	964,871,523	106,114,049	10	
Operating expenses						
Personal Expense	4.36	182,977,912	172,043,774	10,934,138	6	Due to change in staff bonus
Other Operating Expenses	4.37	66,221,672	66,221,672	-	-	
Depreciation and amortisation	4.38	12,393,293	18,480,226	(6,086,933)	(49.11)	SLM method
Operating Profit		809,392,695	708,125,850	101,266,844	13	Due to change in above adjustment
Non operating income	4.39	-	-	-	-	
Non operating expense	4.40	-	-	-		
Profit before share of results of Associates & Joint Ventures		809,392,695	708,125,850	101,266,844	12.51	Due to change in above adjustment
Share of Results of Associates & Joint Venture			-	-		
Profit before income tax		809,392,695	708,125,850	101,266,844	12.51	
Income tax expense	4.41	241,274,285	210,894,232	30,380,054	12.59	Due to change in above adjustment
Current tax		244,194,440	215,640,466	28,553,973	11.69	
Deferred tax income		(2,920,154)	(4,746,235)	1,826,080	(62.53)	
Profit for the period		568,118,410	497,231,619	70,886,791	12.48	Due to change in above adjustment
Profit attributable to:						
Equity holders of the bank		568,118,410	497,231,619	70,886,791	12.48	
Non-controlling interest		-	-	-		
Profit for the period		568,118,410	497,231,619	70,886,791	12.48	
Earnings per share:						
Basic earnings per share		58.85	51.51			
Diluted earnings per Share						


मञ्जुश्री फाईनान्स लिमिटेड ५१ चौघौं वार्षिक प्रतिवेदन २०७७/२०७८ 🗕



Manjushree Finance Limited
Comparative Statement of Other Comprehensive Income For the year ended 31st Ashad 2078

NPR

N N							
	S	As per	As per Audited	Variance		Reasons for Variance	
	Notes	Unaudited 2077 -78	2077-78	In Amount	%	ixeasons for variance	
Profit for the period		568,118,410	497,231,619	70,886,791	12.48	Due to Change in Net Profit	
Other comprehensive income, net of income tax			-				
a) Items that will not be reclassified to profit or loss			-				
Gains/(losses) from investment in equity instruments measured at fair value		0.00	0	(0)			
Gains/(losses) on revaluation			-	-			
Acturial gain/(losses) on defined benefit plans			-	-			
Income tax relating to above items			(0)	0			
Net other comprehensive income that will not be reclassified to profit or loss			0	(0)	-		
b) Items that are or may be reclassified to profit or loss			-	-			
Gains/(losses) on cash flow hedge			-	-			
Exchange gains/(losses)(arising from translating financial assets of foreign operation)			-	1			
Income tax relating to above items			-	-			
Reclassify to profit or loss			-	-			
Net other comprehensive income that are or may be reclassified to profit or loss		-	-	-	-		
c) Share of other comprehensive income of associate accounted as per equity method			-	-			
Other comprehensive income for the period, net of Income Tax		-	0	(0)			
Total comprehensive income for the period		568,118,410	497,231,619	70,886,791	12.48		
Total comprehensive income attributable to:		-	-				
Equity holders of the Bank		568,118,410	497,231,619	70,886,791	12.48		
Non-controlling interest			-	-	0		
Total Comprehensive income for the period		568,118,410	497,231,619	70,886,791	12.48		





नेपाल राष्ट्र बैंक वित्त कम्पनी सुपरिवेक्षण विभाग गैर-स्थलगत सुपरिवेक्षण इकाई

पत्रसंख्या:- वि.कं.स्.वि./अफसाइट/एजिएम/०१/२०७८-७९ \८८६

मिति २०७६/०९/०७

बालुबाटार, काठमाडौँ फोन : ४४९९६०४/४४९९२१० फ्याबस : ४४९५१६ इमेल : fsidreportsfc@nrb.org.np

Web: www.nrb.org.np

श्री मन्जुश्री फाइनान्स लिमिटेड, नयौ बानेश्वर, काठमाण्डौ

विषयः लाभांश घोषणा/वितरण तथा वित्तीय विवरण प्रकाशन सम्बन्धमा ।

महाशय

तहांबाट पेश गरिएका वित्तीय विवरण तथा अन्य कागजातका आधारमा आ.व.२०७७/७६ को वार्षिक हिसाब वार्षिक साधारण सभामा स्वीकृतिको लागि पेश गरी सार्वजनिक गर्न र प्रस्तावित नगद लाभांश रु.४,७९,२३,६९३।४२ अकोरेपी पांच करोड उनासी लाख तेइस हजार छ सय त्रियानव्ये पैसा बाउन्न मात्र। र बोनस शेयर रू.३६,६९,४७,४६।६०।अकोरेपी अइतिस करोड एकसष्टी लाख सन्ताउन्न हजार नौ सय छपन्न पैसा असी मात्र। आयकर ऐन/वियमावली तथा अन्य प्रचलित कानुनी व्यवस्थाको समेत पालना गरी बोर्षिक साधारण सभावाट स्वीकृत भए पश्चात् मात्रै व्रितरण गर्न देहायको निर्देशन सहित सहमित प्रदान गरिएको व्यहोरा निर्णयानुसार अनुरोध गर्दछ ।

- यस बैंकले दिएका निर्देशन पालना गर्न तथा लेखाप्रीक्षण प्रतिवेदनमा उल्लेख गरिएका कैफियतहरु सुधार गर्न तथा त्यस्ता कैफियतहरु पुन: दोहोरिन नदिने व्यवस्था गर्नेहुन ।
- २. नियमित रूपमा System Audit गर्ने व्यवस्था मिलाउनु हुन ।
- यस बैंकबाट जारी एकीकृत निर्देशन नं.१९/०७८ बमोजिम सम्पत्ति शुद्धीकरण तथा आतंकवादी कार्यमा वित्तीय लगानी निवारण सम्बन्धी व्यवस्थाहरुको पूर्ण रुपमा पालना गर्नहुन ।

उपर्युक्त निर्देशनलाई त्यस संस्थाको वार्षिक प्रतिवेदनको छुट्टै पानामा प्रकाशित गर्नु हुन अनुरोध गर्दछ ।

भवदीय, २०६८ १०८ १०८ (राम कृष्ण राई)

बोधार्थ :

नेपाल राष्ट्र बैंक

बैंक तथा वित्तीय संस्था नियमन विभाग ।

२. वित्त कम्पनी स्परिवेक्षण विभाग, प्रतिवेदन कार्यान्वयन इकाई, श्री मन्जुश्री फाइनान्स लिमिटेड ।

उपरोक्त निर्देशनको सम्बन्धमा यस फाईनान्सको प्रतिउत्तर

- 🕨 तहाँको निर्देशन पुर्ण पालना गरिने र प्रतिवेदनमा भएका कैफियत दोहोरिन नदिने प्रतिबद्धता ब्यक्त गर्दछौँ ।
- 🗲 तहाँको निर्देशन बमोजिम System Audit अघिल्लो आ.व.मा गरेको र पुन गर्ने व्यवस्था मिलाउने प्रतिबद्धता ब्यक्त गर्दछौँ।
- त्यस बैंक बाट जारी एिककृत निर्देशन नं. १९/०७८ बमोजिम सम्पत्ति शुद्धीकरण तथा आतंकवादी कार्यमा वित्तीय लगानी निवारण सम्बन्धी व्यवस्थाहरुको पालना गरिँदै आएकोमा त्यसको पूर्ण पालना गर्न प्रतिबद्धता ब्यक्त गर्दछौँ।



मञ्जुश्री फाईनान्स लिमिटेडको प्रबन्धपत्र संशोधन सम्बन्धी तिन महले प्रस्ताव

सि.नं.	हाल भएको प्रावधान	संसोधन गर्नु पर्ने प्रावधान	संसोधन गर्नु पर्ने कारण
9.	४ (क) वित्तीय संस्थाको अधिकृत पूँजी रु. १,००,००,००,००।- (एक अर्व रुपियाँ) हुनेछ । उक्त पूँजीलाई रु. १००।- का दरले १,००,००,००० (एक करोड) थान साधारण शेयरमा विभाजित गरिएको छ ।	१,३६,००,००,०००।- (एक अर्व छत्तीस	पूँजीमा हुने बृद्धीलाई समायोजन
₹.	४ (ख) वित्तीय संस्थाको तत्काल जारी गर्ने शेयर पूँजी रु. ९६,५३,९४,८९२।- (अक्षरेपी छयान्नव्वे करोड त्रिपन्न लाख चौरानव्वे हजार आठ सय वयान्नव्वे रुपियाँ मात्र) हुनेछ।	५. (ख) वित्तीय संस्थाको तत्काल जारी गर्ने शेयर पूँजी रु. १,३५,१५,५२,८४९।- (एक अर्व पैतीस करोड पन्ध्र लाख बाउन्न हजार आठ सय उनानपचास रुपियाँ) हुनेछ । उक्त पूँजीलाई रु. १००।- का दरले १,३५,१५,५२८,४९ (एक करोड पैतीस लाख पन्ध्र हजार पाँच सय अठ्ठाइस दशमलब उनानपचास) थान साधारण शेयरमा विभाजित गरिएकोछ।	पूँजीमा हुने बृद्धीलाई समायोजन
₹.	५ (ग) वित्तीय संस्थाको तत्काल चुक्ता पूँजी रु. ९६,५३,९४,८९२।- (अक्षरेपी छयान्नव्वे करोड त्रिपन्न लाख चौरानव्वे हजार आठ सय वयान्नव्वे रुपियाँ मात्र) हुनेछ ।	५.(ग) वित्तीय संस्थाको तत्काल चुक्ता पूँजी रु. १,३५,१५,५२,८४९।- (एक अर्व पैतीस करोड पन्ध्र लाख बाउन्न हजार आठ सय उनानपचास रुपियाँ मात्र) हुनेछ।	चुक्ता हुने पूँजी लाई समायोजन

मञ्जुश्री फाईनान्स लिमिटेडको नियमावली संशोधन सम्बन्धी तिन महले प्रस्ताव

सि.नं.	हाल भएको प्रावधान	संसोधन गर्नु पर्ने प्रावधान	संसोधन गर्नु पर्ने कारण		
٩.	नियम २९ उपनियम (१) को खण्ड (ख) सञ्चालक	नियम २९ उपनियम (१) को खण्ड (ख)	समयानुकुल भत्ता वृद्धि गर्नु		
	समितिको बैठकमा उपस्थित भए वापत पाउने	सञ्चालक समितिको बैठकमा उपस्थित	आवश्यक भएकोले।		
	बैठक भत्ता (प्रति बैठक) अध्यक्षको रु. ८,०००।-	भए वापत पाउने बैठक भत्ता (प्रति बैठक)			
	र सदस्यको रु. ७,०००।- हुनेछ ।	अध्यक्षको रु.१२,५००।- र सदस्यको रु.			
		१०,०००।- हुनेछ ।			

मञ्जूश्री फाईनान्स लिमिटेड _______चौधौं वार्षिक प्रतिवेदन २०७७/२०७८



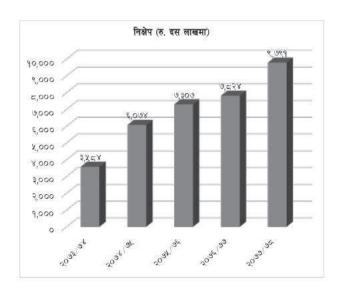
वित्तीय भलकहरू

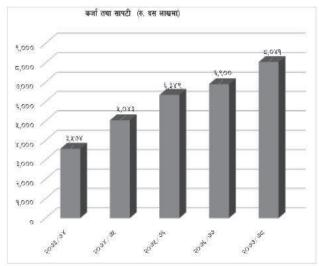
विगत पाँच वर्षको परिसूचकहरु

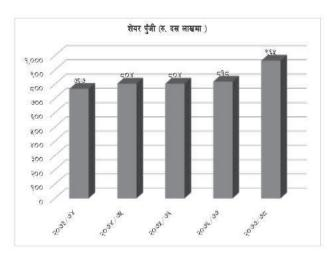
			भ ज	भा च	भा च	भा च	211 =
	विवरण	सूचकांक	आ.व. २०७७/२०७८	आ.व. २०७६/२०७७	आ.व. २०७५ / २० <i>७</i> ६	आ.व. २०७४/२० ७ ५	आ.व. २०७३/२०७४
٩.	खुद नाफा/कुल आम्दानी प्रतिशत	प्रतिशत	५१.८६	४१.७०	१८.२९	३७. २७	२६.९९
٦.	प्रति शेयर आम्दानी	रु	५१.५१	३४.२८	9.47	११.३६	७.०७
₹.	प्रति शेयर वजार मूल्य	रु	9,२50	३०८	१२८	ঀঀ७	१५७
8.	मूल्य आम्दानी अनुपात (PE Ratio)	अनुपात	२१.९१	द. ९८	१३.४४	90.30	२२.२२
χ .	शेयर पूंजीमा लाभांश (वोनस सहित)	प्रतिशत	४६.००	२३.५०	99.44	9.00	६.३२
ξ.	शेयर पूंजीमा नगद लाभांस भुक्तानी	प्रतिशत	€.00	५.५०	9.50	9.00	0.37
৩.	व्याज आम्दानी/कर्जा तथा सापट	प्रतिशत	99.89	የሂ.ሂ३	१४.६४	१४.२३	99.98
۲.	कर्मचारी खर्च/कुल सञ्चालन खर्च	प्रतिशत	६७.०१	६६.४४		४५.२१	४३.२२
९.	कुल निक्षेप तथा सापदीमा व्याज खर्च	प्रतिशत	६.३७	9.70	७.६६	90.७9	६.९७
90.	सटही घटबढ आम्दानी/कुल आम्दानी	प्रतिशत					
۹٩.	कर्मचारी बोनस/कुल कर्मचारी खर्च	प्रतिशत	४५.९२	२७.०३	१५.५४	२६.७२	રપ્ર.૪૧
૧૨.	खुद नाफा/कर्जा सापट	प्रतिशत	Ę.09	३.६७	9.09	૧.७६	१.३८
٩३.	खुद नाफा/कुल सम्पत्ति	प्रतिशत	३.६३	२.५४	0.98	9.79	9.09
૧૪.	कुल कर्जा/निक्षेप	प्रतिशत	८ ४.४३	९१.६४	८८ .६४	८४.४३	१०३.२५
ባሂ.	कुल सञ्चालन खर्च/कुल सम्पत्ति	प्रतिशत	৭.৯৬	२.६२	9.६३	१.५३	9.82
૧૬.	जोखिम भारित सम्पत्ति पूंजीकोषको पर्याप्तता						
	(क) प्राथमिक पूंजी	प्रतिशत	२१.६३	१४.८९	૧૫.૪૪	१४.३१	१९.२५
	(ख) पुरक पूंजी	प्रतिशत	७.८१	0.98	9.09	०.८४	०. ५ ४
	(ग) कुल पूंजी कोष	प्रतिशत	२९.४४	१६.८३	१६.५१	94.94	२०.११
૧૭	निष्कृय कर्जा/कुल कर्जा	प्रतिशत	२.०१	३.३६	३.४९	२.१८	3.90
٩८.	आधार ब्याजदर (Base Rate)	प्रतिशत	5.95	१०.६७	99.38	૧રૂ.७૪	१२.७८
٩९.	ब्याजदर अन्तर (Weighted Average Interest Rate Spread)	प्रतिशत	४.१८	४.५१	४.४१	४.५२	४.९७
२०.	बुक नेटवर्थ	रु	१,७५५,३९९,४३३	१,३०३,३२ १,६७३	९६२,४१६,६२८	द्ध०, <u>५</u> ४२,७३१	८०६,७०७,९४०
ર૧.	कुल शेयर	संख्या	९,६५३,९४९	<i>ᢏ</i> ,१ <i>ᢏ</i> १,३१३	८,०४०,६० २	द,०४०,६०२	७,२४३,७८५
२२.	कुल कर्मचारी	संख्या	१७३	ঀ४७	१५२	१३४	१०५

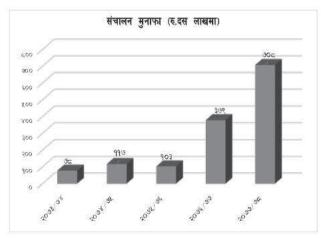
चौधौं वार्षिक प्रतिवेदन २०७७/२०७५ __________ मञ्जुश्री फाईनान्स लिमिटेड ५५

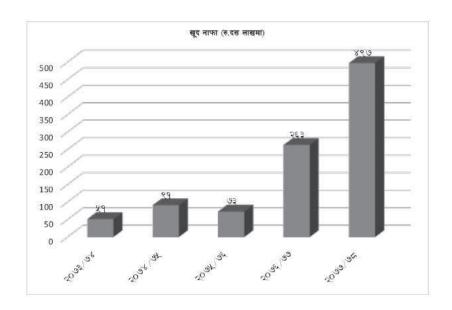














नोट:	
	_
	_
	_
	—

चौधौं वार्षिक प्रतिवेदन २०७७/२०७५ ________ मञ्जुश्री फाईनान्स लिमिटेड ५७



नोटः	
	—
	—
	—
	_
	_
	_
	—
	—
	_
	_
	—
	—
	—
	—

व्यवस्थापन समूह



सन्तोष निरौला प्रमुख कार्यकारी अधिकृत



नारायण सुवेदी नायब प्रमुख कार्यकारी अधिकृत



विकास राज शाक्य प्रबन्धक-संचालन/ट्रेजरी



सुनिल जंग शाही प्रबन्धक-सूचना प्रविधि



मनोज गौतम प्रमुख-कर्जा, मुख्य शाखा



संगीता डंगोल प्रमुख-कर्जा प्रशासन



शर्मिला कायस्थ प्रम्ख-मानव संशाधन



विजय राज पाण्डे प्रमुख-शाखा व्यवस्थापन



विवश कोईराला प्रमुख-लेखा तथा प्रशासन



स्वेता पाण्डे प्रमुख-जोखिम व्यवस्थापन



प्रिस्का थापा बजार प्रवर्धन अधिकृत



सुनिल ज्यौपाने प्रमुख-ऋण असुली

शाखा प्रबन्धक

अभय मुडभरी नारायणगढ शाखा

> **स्जेहा भुषाल** नेपालगन्ज शाखा

प्रकाश पौडेल मणिग्राम शाखा **प्रसन्न गतौंला** न्यूरोड शाखा

रबिना श्रेष्ठ धरान शाखा

गीता पूज भैरहवा शाखा **रश्मी श्रेष्ठ** बुटबल शाखा

शर्मिला श्रेष्ठ पोखरा शाखा

कृष्ण प्रसाद सापकोटा गैंडाकोट शाखा हेम राज बिनाडी धनगढी शाखा

दिगम्बर थापा छेत्री विरगंज शाखा

> **सुष्मिता भुषाल** भरतपुर शाखा

दिपक खड्का इटहरी शाखा

श्री ओम उपाध्याय मुर्गिया शाखा

बिपिन अधिकारी टाँडी शाखा **भावना खरेल** विराटनगर शाखा

पूजा धिमिरे योगीकुटी शाखा

अनिल सिलवाल पर्सा बजार शाखा

रोहित कार्की इनरुवा शाखा **सेलेस्टी शाक्य** भुम्का शाखा **नबिन धिमिरे** विराटचोक शाखा

शिघ्र संचालनमा आउने शाखा

श्याम कुमार तामाङ्ग चावहिल शाखा

प्रकाश शर्मा गोङ्गबु शाखा **बिशाल राज खतिवडा** कलंकी शाखा



नेपाल राष्ट्र बैंकबाट 'ठा' वर्जाको इजाजतपत्र पाप्त संस्था

ॐकार विल्डिङ्ग (दोस्रो तल्ला) नयाँ बानेश्वर, काठमाडौँ, नेपाल जि.पि.ओ. बक्स २३१७०, काठमाडौँ,

फोन नं.: ९७७-१-४७९२५१७, ४७९४१७०, फ्याक्स: ९७७-१-४७९२५३४ web: www.manjushreefinance.com, Email: info@manjushreefinance.com.np

থাঝারক

नारायणगढ शाखा

कमलनगर, नारायणगढ, चितवन फोन नं: ९७७-५६-५९६०३४, ५९६४३४ फ्याक्स: ९७७-५६-५७०९३४

न्यरोड शाखा

महालक्ष्मी कम्प्लेक्स् (दोस्रो तल्ला) न्यूरोड, काठमाडौँ फोन नं.: ९७७-१-५३२२१०३/१५७

फोन नं: १७७-१-५३२२१०३/१५७ फ्याक्सः १७७-१-४२२२१५७

ब्टवल शाखा

पाल्पारोड, बुटवल, रूपन्देही फोन नं: ९७७-७१-५३५९१३/१४ फ्याक्सः ९७७-७१-५४५९१५

धनगढी शाखा

चौराहा, धनगढी, कैलाली फोन नं.: ९७७-९१-५२६८६६ फ्याक्स: ९७७-९१-५२६८६७

इटहरी शाखा

धरान लाइन, इटहरी फोन नं: १७७-०२५-५८४२८६ फ्याक्स: १७७-२५-५८५९४५

बिराटनगर शाखा

महेन्द्र चोक, बिराटनगर फोन नं: ९७७-२१-५१११९४/९५ फ्याक्स: ९७७-२१-५११२१२

नेपालगन्ज शाखा

सुर्खेत रोड, नेपालगन्ज, बाँके फोन नं: १७७-८१-५३७५०८/५०९ फ्याक्स: १७७-८१-५२४४०९

धरान शाखा

महेन्द्र पथ, धरान फोन नं: ९७७-२५-५३०२०३/२३८

फ्याक्सः ९७७-२५-५३२६६२

पोखरा शाखा न्यू रोड, पोखरा

फोन नं.: ९७७-६१-५७४२१३/२१४ फ्याक्स: ९७७-६१-४२४३०१

बिरगंज शाखा

आदर्शनगर, बिरगंज फोन नं: ९७७-५१-५३२०३७

मुर्गिया शाखा

मुर्गिया, रूपन्देही फोन नं: ९७७-७१-४४०१२२/१२३

योगीकुटी शाखा

योगीकुटी, रूपन्देही फोन नं: ९७७-७१-४३८५६३/५६४

मणिग्राम शाखा

मणिग्राम, रूपन्देही फोन नं: ९७७-७१-५६२८८७/९८७

भैरहवा शाखा

बर्मेली टोल, भैरहवा रूपन्देही

फोन नं: ९७७-७१-५९०९७१/९७२

गैंडाकोट शाखा

-कांग्रेस चोक, गैंडाकोट नवलपुर

फोन नं.: ९७७-७८-५०२३१५/३१६

भरतपुर शाखा

हाकिम चोक, भरतपुर चितवन

फोन नं: ९७७-५६-५९०१३४/२३४

टाँडी शाखा

रत्ननगर, टाँडी चितवन

फोन नं.: ९७७-५६-४९००२६/२७

पर्सा बजार शाखा

<mark>खैरहनी, पर्सा बजार, चितवन</mark> फोन नं.: ९७७-५६-५८२९६१/६२

इनरुवा शाखा

इनरूवा सुपर मर्केट, इनरूवा, सुनसरी

फोन नं: ९७७-२५-५९००३१/३२

भग्मका शाखा

भुम्का बजार, रामधुनी सुनसरी

फोन नं: ९७७-२५-५६२१६९

बिराटचोक शाखा

बिराट चोक, सुन्दर हरैचा, मोरङ फोन नं: ९७७-२१-५४५११५/११६